# EAO – Your Expert Partner for Human Machine Interfaces

# 44-800.4 - Lever switch complete

Ø 22,3 mm

raised

round

Ø 22 mm

0,085 kg

IP65

Solder 2.8 x 0.5 mm

Momentary

#### 44-800.4 - Lever switch complete



Attention: The preview is based on a sample product. This can differ from your current configuration.

Mounting cut-out Design

Front shape Front dimension

Other Attributes Weight

Operating-/Indication partLever colourblackLever materialPlastic

IP-Rating Front protection

Connection Method Terminal

Actuator Switching action

## Switching element

Switching voltage Switching current Contacts Switching system Contact material 250 V AC 5 A 4 NC + 4 NO Snap-action switching element

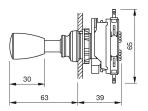
Function Lever switch



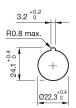
# EAO – Your Expert Partner for Human Machine Interfaces

# 44-800.4 - Lever switch complete

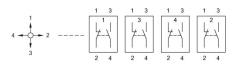
#### Dimensions



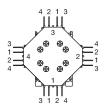
#### Mounting cut-outs



## Wiring diagram



## **Component layout**



## Additional information

4 positions With flat receptacle, VDE 0630 (SEV) specify use of insulating sleeve Part No. 280-0010-00

Legend

Contacts: NC = Normally closed, NO = Normally open Switching action: B = Momentary

