Zener Diodes

BZX79C2V4 - BZX79C18

ABSOLUTE MAXIMUM RATINGS (Note 1)

Values are at $T_A = 25^{\circ}C$ unless otherwise noted.

Symbol	Parameter	Value	Unit
P _D	Power Dissipation @ $T_L \le 75^{\circ}C$, Lead Length = $3/8''$	500	mW
	Derate above 75°C	4.0	mW/°C
T _J , T _{STG}	Operating and Storage Temperature Range	-65 to +200	°C

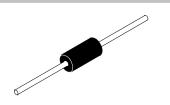
Stresses exceeding those listed in the Maximum Ratings table may damage the device. If any of these limits are exceeded, device functionality should not be assumed, damage may occur and reliability may be affected.

These ratings are limiting values above which the serviceability of the diode may be impaired.



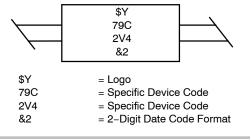
ON Semiconductor®

www.onsemi.com



AXIAL LEAD CASE 017AG

MARKING DIAGRAM



ORDERING INFORMATION

See detailed ordering and shipping information on page 3 of this data sheet.

BZX79C2V4 - BZX79C18

ELECTRICAL CHARACTERISTICS Values are at T_A = 25°C unless otherwise noted.

	Zene	Zener Voltage (Note 2)		Z _Z @ I _Z (Ω) Leakage Current		Current	T _C (mV/C)		C (pF)
Device	Min.	Max.	I _Z (mA)	Max.	I _R (μA)	V _R (V)	Min.	Max.	V _Z = 0, f = 1 MHz
BZX79C2V4	2.2	2.6	5	100	100	1	-3.5	0	255
BZX79C2V7	2.5	2.9	5	100	75	1	-3.5	0	230
BZX79C3V3	3.1	3.5	5	95	25	1	-3.5	0	200
BZX79C3V6	3.4	3.8	5	90	15	1	-3.5	0	185
BZX79C3V9	3.7	4.1	5	90	10	1	-3.5	+0.3	175
BZX79C4V3	4.0	4.6	5	90	5	1	-3.5	+1.0	160
BZX79C4V7	4.4	5	5	80	3	2	-3.5	+0.2	130
BZX79C5V1	4.8	5.4	5	60	2	2	-2.7	+1.2	110
BZX79C5V6	5.2	6	5	40	1	2	-2	+2.5	95
BZX79C6V2	5.8	6.6	5	10	3	4	0.4	3.7	90
BZX79C6V8	6.4	7.2	5	15	2	4	1.2	4.5	85
BZX79C7V5	7.0	7.9	5	15	1	5	2.5	5.3	80
BZX79C8V2	7.7	8.7	5	15	0.7	5	3.2	6.2	75
BZX79C9V1	8.5	9.6	5	15	0.5	6	3.8	7	70
BZX79C10	9.4	10.6	5	20	0.2	7	4.5	8	70
BZX79C11	10.4	11.6	5	20	0.1	8	5.4	9	65
BZX79C12	11.4	12.7	5	25	0.1	8	6	10	65
BZX79C13	12.4	14.1	5	30	0.1	8	7	11	60
BZX79C15	13.8	15.6	5	30	0.05	10.5	9.2	13	55
BZX79C16	15.3	17.1	5	40	0.05	11.2	10.4	14	52
BZX79C18	16.8	19.1	5	45	0.05	12.6	12.9	16	47
V _F Forward Voltage = 1.2 V Max. @ I _F = 200 mA									

^{2.} Zener Voltage (V_Z). The zener voltage is measured with the device junction in the thermal equilibrium at the lead temperature (T_L) at 30°C \pm 1°C and 3/8″ lead length.

MARKING INFORMATION

Device	Line 1	Line 2	Line 3
BZX79C2V4	LOGO	9C	2V4
BZX79C2V7			2V7
BZX79C3V3			3V3
BZX79C3V6			3V6
BZX79C3V9			3V9
BZX79C4V3			4V3
BZX79C4V7]		4V7
BZX79C5V1]		5V1
BZX79C5V6]		5V6
BZX79C6V2]		6V2
BZX79C6V8]		6V8
BZX79C7V5]		7V5
BZX79C8V2]		8V2
BZX79C9V1			9V1

BZX79C2V4 - BZX79C18

MARKING INFORMATION (continued)

Device	Line 1	Line 2	Line 3
BZX79C10	LOGO	9C	10
BZX79C11			11
BZX79C12			12
BZX79C13			13
BZX79C15			15
BZX79C16			16
BZX79C18	1		18

ORDERING INFORMATION

Part Number	Package	Shipping [†]	
BZX79C10	Axial Lead	5000 / Bulk Bag	
BZX79C10-T50A		5000 / Fan-Fold	
BZX79C11		5000 / Bulk Bag	
BZX79C11-T50A		5000 / Fan-Fold	
BZX79C12		5000 / Bulk Bag	
BZX79C12-T50A		5000 / Fan-Fold	
BZX79C13-T50A		5000 / Fan-Fold	
BZX79C15		5000 / Bulk Bag	
BZX79C15-T50A		5000 / Fan-Fold	
BZX79C15-T50R		5000 / Tape & Reel	
BZX79C16-T50A		5000 / Fan-Fold	
BZX79C18-T50A		5000 / Fan-Fold	
BZX79C2V4		5000 / Bulk Bag	
BZX79C2V4-T50A		5000 / Fan–Fold	
BZX79C2V7		5000 / Bulk Bag	
BZX79C2V7-T50A		5000 / Fan–Fold	
BZX79C3V3		5000 / Bulk Bag	
BZX79C3V3-T50A		5000 / Fan-Fold	
BZX79C3V6		5000 / Bulk Bag	
BZX79C3V6-T50A		5000 / Fan–Fold 5000 / Bulk Bag	
BZX79C3V9			
BZX79C3V9-T50A		5000 / Fan-Fold	
BZX79C4V3		5000 / Bulk Bag	
BZX79C4V3-T50A		5000 / Fan-Fold	
BZX79C4V7		5000 / Bulk Bag	
BZX79C4V7-T50A		5000 / Fan-Fold	
BZX79C5V1		5000 / Bulk Bag	
BZX79C5V1-T50A		5000 / Fan–Fold	
BZX79C5V6		5000 / Bulk Bag	
BZX79C5V6-T50A		5000 / Fan–Fold	
BZX79C5V6TR		5000 / Tape & Reel	
BZX79C6V2		5000 / Bulk Bag	

BZX79C2V4 - BZX79C18

ORDERING INFORMATION (continued)

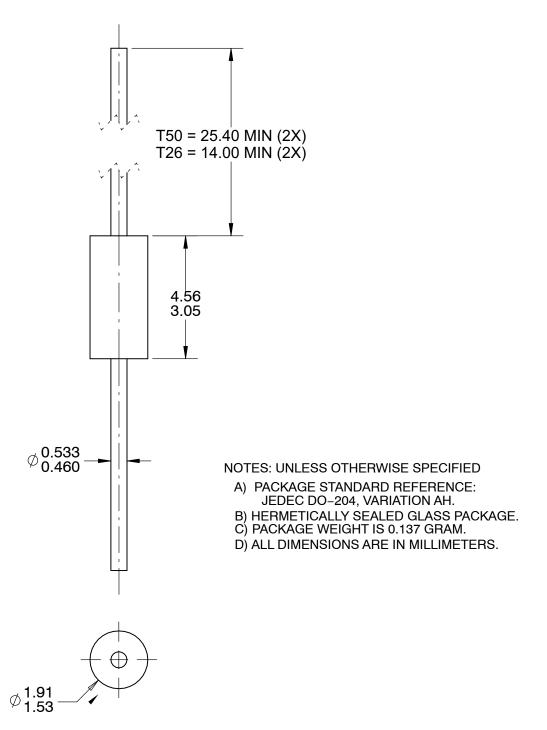
Part Number	Package	Shipping [†]
BZX79C6V2-T50A	Axial Lead	5000 / Fan-Fold
BZX79C6V2-T50R		5000 / Tape & Reel
BZX79C6V8		5000 / Bulk Bag
BZX79C6V8-T50A		5000 / Fan-Fold
BZX79C7V5-T50A		5000 / Fan-Fold
BZX79C8V2		5000 / Bulk Bag
BZX79C8V2-T50A		5000 / Fan-Fold
BZX79C9V1		5000 / Bulk Bag
BZX79C9V1-T50A		5000 / Fan-Fold

[†]For information on tape and reel specifications, including part orientation and tape sizes, please refer to our Tape and Reel Packaging Specifications Brochure, BRD8011/D.



AXIAL LEAD CASE 017AG ISSUE O

DATE 31 AUG 2016



DOCUMENT NUMBER:	98AON13443G	Electronic versions are uncontrolled except when accessed directly from the Document Repository Printed versions are uncontrolled except when stamped "CONTROLLED COPY" in red.		
DESCRIPTION:	AXIAL LEAD		PAGE 1 OF 1	

ON Semiconductor and are trademarks of Semiconductor Components Industries, LLC dba ON Semiconductor or its subsidiaries in the United States and/or other countries. ON Semiconductor reserves the right to make changes without further notice to any products herein. ON Semiconductor makes no warranty, representation or guarantee regarding the suitability of its products for any particular purpose, nor does ON Semiconductor assume any liability arising out of the application or use of any product or circuit, and specifically disclaims any and all liability, including without limitation special, consequential or incidental damages. ON Semiconductor does not convey any license under its patent rights nor the rights of others.

ON Semiconductor and the are trademarks of Semiconductor Components Industries, LLC dba ON Semiconductor or its subsidiaries in the United States and/or other countries. ON Semiconductor owns the rights to a number of patents, trademarks, copyrights, trade secrets, and other intellectual property. A listing of ON Semiconductor's product/patent coverage may be accessed at www.onsemi.com/site/pdf/Patent-Marking.pdf. ON Semiconductor reserves the right to make changes without further notice to any products herein. ON Semiconductor and see no warranty, representation or guarantee regarding the suitability of its products for any particular purpose, nor does ON Semiconductor assume any liability arising out of the application or use of any product or circuit, and specifically disclaims any and all liability, including without limitation special, consequential or incidental damages. Buyer is responsible for its products and applications using ON Semiconductor products, including compliance with all laws, regulations and safety requirements or standards, regardless of any support or applications information provided by ON Semiconductor. "Typical" parameters which may be provided in ON Semiconductor data sheets and/or specifications can and do vary in different applications and actual performance may vary over time. All operating parameters, including "Typicals" must be validated for each customer application by customer's technical experts. ON Semiconductor does not convey any license under its patent rights nor the rights of others. ON Semiconductor products are not designed, intended, or authorized for use as a critical component in life support systems or any FDA Class 3 medical devices or medical devices with a same or similar classification in a foreign jurisdiction or any devices intended for implantation in the human body. Should Buyer purchase or use ON Semiconductor products for any such unintended or unauthorized application, Buyer shall indemnify and

PUBLICATION ORDERING INFORMATION

LITERATURE FULFILLMENT:
Email Requests to: orderlit@onsemi.com

ON Semiconductor Website: www.onsemi.com

TECHNICAL SUPPORT North American Technical Support: Voice Mail: 1 800-282-9855 Toll Free USA/Canada Phone: 011 421 33 790 2910

Europe, Middle East and Africa Technical Support:

Phone: 00421 33 790 2910

For additional information, please contact your local Sales Representative

Mouser Electronics

Authorized Distributor

Click to View Pricing, Inventory, Delivery & Lifecycle Information:

ON Semiconductor:

BZX79C5V6TR BZX79C10 BZX79C3V9 BZX79C39 BZX79C51 BZX79C3V3 BZX79C7V5 BZX79C9V1

BZX79C12 BZX79C6V2 BZX79C15 BZX79C30 BZX79C2V7 BZX79C24 BZX79C3V6 BZX79C33 BZX79C20

BZX79C4V7 BZX79C8V2 BZX79C4V3 BZX79C2V4 BZX79C18 BZX79C5V1 BZX79C5V6 BZX79C11 BZX79C27

BZX79C13 BZX79C6V8 BZX79C36 BZX79C15-T50R BZX79C15-T50A BZX79C3V9-T50A BZX79C8V2-T50A

BZX79C3V6-T50A BZX79C24-T50A BZX79C36-T50A BZX79C4V7-T50A BZX79C6V2-T50A BZX79C6V2-T50R

BZX79C9V1-T50A BZX79C20-T50A BZX79C51-T50A BZX79C5V1-T50A BZX79C2V7-T50A BZX79C4V3-T50A

BZX79C11-T50A BZX79C16-T50A BZX79C10-T50A BZX79C13-T50A BZX79C30-T50A BZX79C18-T50A

BZX79C2V4-T50A BZX79C3V3-T50A BZX79C27-T50A BZX79C33-T50A BZX79C7V5-T50A BZX79C12-T50A

BZX79C5V6-T50A BZX79C6V8-T50A