

## **Features**

- High Surge Capacity and High Current Capability
- Low Power Loss High Efficiency
- Halogen Free Available Upon Request By Adding Suffix "-HF"
- Epoxy Meets UL 94 V-0 Flammability Rating
- Moisture Sensitivity Level 1
- Lead Free Finish/RoHS Compliant(Note 1) ("P" Suffix Designates Compliant. See Ordering Information)

# **Maximum Ratings**

• Mounting Torgue: 5 in-lbs Maximum

• Operating Junction Temperature Range: -55°C to +150°C

• Storage Temperature Range: -55°C to +175°C

• Thermal Resistance: 2.0°C/W Junction to Case

| MCC<br>Part Number | Device<br>Marking | Maximum<br>Recurrent<br>Peak Reverse<br>Voltage | Maximum<br>RMS Voltage | Maximum DC<br>Blocking<br>Voltage |
|--------------------|-------------------|-------------------------------------------------|------------------------|-----------------------------------|
| MBR1620            | MBR1620           | 20V                                             | 14V                    | 20V                               |
| MBR1630            | MBR1630           | 30V                                             | 21V                    | 30V                               |
| MBR1635            | MBR1635           | 35V                                             | 24.5V                  | 35V                               |
| MBR1640            | MBR1640           | 40V                                             | 28V                    | 40V                               |
| MBR1645            | MBR1645           | 45V                                             | 31.5V                  | 45V                               |
| MBR1660            | MBR1660           | 60V                                             | 42V                    | 60V                               |

## Electrical Characteristics @ 25°C Unless Otherwise Specified

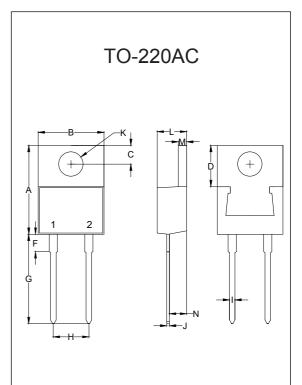
| Average Forward<br>Current                                                                      | I <sub>F(AV)</sub> | 16A                              | T <sub>C</sub> =125°C                                                                          |
|-------------------------------------------------------------------------------------------------|--------------------|----------------------------------|------------------------------------------------------------------------------------------------|
| Peak Forward Surge<br>Current                                                                   | I <sub>FSM</sub>   | 150A                             | 8.3ms,half sine                                                                                |
| Maximum Forward Voltage Drop Per Element MBR1620~MBR1645 MBR1660 MBR1620~MBR1660 MBR1660        | V <sub>F</sub>     | 0.63V<br>0.75V<br>0.57V<br>0.65V | I <sub>FM</sub> =16A<br>T <sub>J</sub> =25°C<br>T <sub>J</sub> =125°C                          |
| Maximum DC Reverse Current At Rated DC Blocking Voltage MBR1620~MBR1645 MBR1660 MBR1660~MBR1660 | I <sub>R</sub>     | 0.5mA<br>0.2mA<br>15mA<br>10mA   | T <sub>J</sub> =25°C<br>T <sub>J</sub> =25°C<br>T <sub>J</sub> =125°C<br>T <sub>J</sub> =125°C |
| Typical Junction<br>Capacitance                                                                 | CJ                 | 450pF                            | Measured at<br>1.0MHz, V <sub>R</sub> =4.0V                                                    |

Note: 1. High Temperature Solder Exemption Applied, see EU Directive Annex 7a.

#### **Internal Structure**



# 16 Amp Schottky Barrier Rectifier 20 to 60 Volts



|     | DIMENSIONS |       |       |       |      |  |
|-----|------------|-------|-------|-------|------|--|
| DIM | INCHES     |       | MM    |       | NOTE |  |
|     | MIN        | MAX   | MIN   | MAX   | NOTE |  |
| Α   | 0.560      | 0.625 | 14.22 | 15.88 |      |  |
| В   | 0.380      | 0.420 | 9.65  | 10.67 |      |  |
| С   | 0.100      | 0.135 | 2.54  | 3.43  |      |  |
| D   | 0.230      | 0.270 | 5.84  | 6.86  |      |  |
| F   |            | 0.250 |       | 6.35  |      |  |
| G   | 0.500      | 0.580 | 12.70 | 14.73 |      |  |
| Н   | 0.190      | 0.210 | 4.83  | 5.33  |      |  |
| I   | 0.020      | 0.045 | 0.51  | 1.14  |      |  |
| J   | 0.012      | 0.025 | 0.30  | 0.64  |      |  |
| K   | 0.139      | 0.161 | 3.53  | 4.09  | Ф    |  |
| L   | 0.140      | 0.190 | 3.56  | 4.83  |      |  |
| М   | 0.045      | 0.055 | 1.14  | 1.40  |      |  |
| N   | 0.080      | 0.115 | 2.03  | 2.92  |      |  |



# **Curve Characteristics**

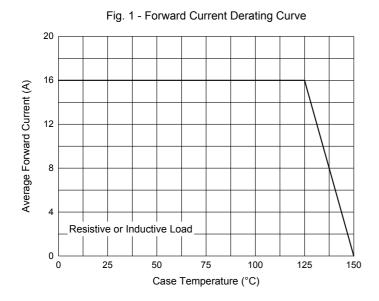


Fig. 3 - Typical Instantaneous Forward Characteristics

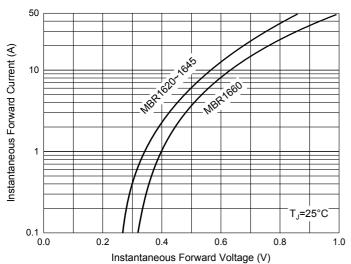


Fig. 2 - Maximum Non-Repetitive Peak Forward Surge
Current

180

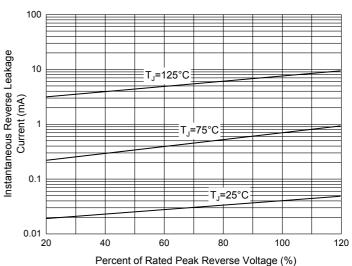
150

150

90

8.3 ms Single Half Sine-Wave
0
1 10 100
Number of Cycles at 60 Hz

Fig. 4 - Typical Reverse Leakage Characteristics





# **Ordering Information**

| Device         | Packing        |  |
|----------------|----------------|--|
| Part Number-BP | Bulk:1Kpcs/Box |  |

Note: Adding "-HF" Suffix For Halogen Free, eg. Part Number-BP-HF

#### \*\*\*IMPORTANT NOTICE\*\*\*

**Micro Commercial Components Corp.** reserves the right to make changes without further notice to any product herein to make corrections, modifications, enhancements, improvements, or other changes. **Micro Commercial Components Corp**. does not assume any liability arising out of the application or use of any product described herein; neither does it convey any license under its patent rights, nor the rights of others. The user of products in such applications shall assume all risks of such use and will agree to hold **Micro Commercial Components Corp**, and all the companies whose products are represented on our website, harmless against all damages.

#### \*\*\*LIFE SUPPORT\*\*\*

MCC's products are not authorized for use as critical components in life support devices or systems without the express written approval of Micro Commercial Components Corporation.

### \*\*\*CUSTOMER AWARENESS\*\*\*

Counterfeiting of semiconductor parts is a growing problem in the industry. Micro Commercial Components (MCC) is taking strong measures to protect ourselves and our customers from the proliferation of counterfeit parts. MCC strongly encourages customers to purchase MCC parts either directly from MCC or from Authorized MCC Distributors who are listed by country on our web page cited below. Products customers buy either from MCC directly or from Authorized MCC Distributors are genuine parts, have full traceability, meet MCC's quality standards for handling and storage. MCC will not provide any warranty coverage or other assistance for parts bought from Unauthorized Sources. MCC is committed to combat this global problem and encourage our customers to do their part in stopping this practice by buying direct or from authorized distributors.

Rev.3-1-01012019 3/3 MCCSEMI.COM