





ISS.	AMEND	DATE		
1 2	1st DRAWN VIEW CORRECTED	04/09/2015 29/09/2016		

Material:

Coupler Body: PEI

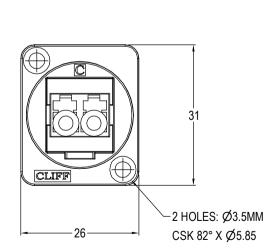
Sleeve: Ceramic 2. 3. Dust Cover: PE

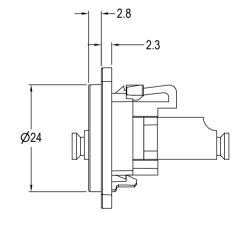
4. Insert: ABS/PC

5. Frame: Nickel plated zinc diecast

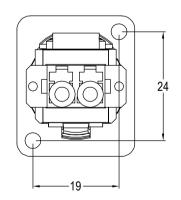
Notes:

Insertion Loss: ≤0.3dB





PANEL CUTOUT



RoHS/ **▼**COMPLIANT

TOLERANCE

NO DEC. PLACE ±

1 DEC. PLACE ±

2 DEC. PLACE ±

HOLE ر

ANGLES ±

UNLESS

OTHERWISE STATED

Cliff Electronic Components Ltd.
76 Holmethorpe Avenue, Holmethorpe Industrial Estate,
Redhill, Surrey, RH1 2PF, England, UK
Tel: 01737-771375 Fax: 01737-766012 Website: www.cliffuk.co.uk

TO A 3rd PARTY WITHOUT WRITTEN PERMISSION OF CLIFF UK. © 2015

DIMENSIONS IN MILLIMETERS UNLESS OTHERWISE STATED. WORK TO DIMENSIONS. REMOVE ALL BURRS. IF IN DOUBT ASK.

3rd ANGLE PROJECTION:



DO NOT SCALE

	MATERIAL	MATERIAL: See Notes			METAL FEEDTHROUGH LC DUPLEX MM ADAPTOR, NICKEL		
_	FINISH:	t: See Notes					, -
יי	DRAWN:	D.P.J.	APPROVED: D.P.J.	DRWG. 1	No.	CP30214M	FORM: A4DRW

CP30214M DRWG. No.

FORM: A4DRWGH