

Features

- Halogen Free Available Upon Request By Adding Suffix "-HF"
- Fast Switching Speed
- Surface Mount Package Ideally Suited For Automatic Insertion
- · Low Forward Voltage Drop.
- Epoxy Meets UL 94 V-0 Flammability Rating
- Moisture Sensitivity Level 1
- · Polarity: Indicated By Cathode Band
- Lead Free Finish/RoHS Compliant ("P" Suffix Designates RoHS Compliant. See Ordering Information)

Maximum Ratings

- Operating Junction Temperature Range: -55°C to +125°C
- Storage Temperature Range: -55°C to +150°C
- Thermal Resistance(Note 1): 500°C/W Junction to Ambient

MCC Part Number	Device Marking	Maximum Recurrent Peak Reverse Voltage	Maximum RMS Voltage	Maximum DC Blocking Voltage
BAT42WS	S7	30V	21V	30V
BAT43WS	S8	30V	21V	30V

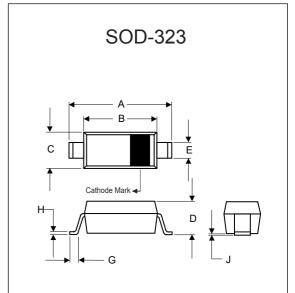
Electrical Characteristics @ 25°C Unless Otherwise Specified

Forward Continuous Current(Note1)	I _{FM}	200mA	
Average Rectified Output Current	Io	100mA	
Repetitive peak Forward Surge Current	I _{FRM}	500mA	tp <1.0s
Non-repetitive Peak Forward surge current	I _{FSM}	4A	t<10ms
Power Dissipation	P _D	200mW	
Forward Voltage Drop(Note2) All Types BAT42WS BAT43WS	V _F	1.0V(Max) 0.40V(Max) 0.65V(Max) 0.26V(Min) 0.33V(Max) 0.45V(Max)	I_F =200mA; I_F =10mA; I_F =50mA; I_F =2.0mA; I_F =15mA;
Tæ¢ã(~{ÁÚ^æ\ÁÜ^ç^\•^ Ô~;!^}c	I _{RM}	500nA(Max) 100μA(Max)	V _R =25V V _R =25V T _J =100°C
Junction Capacitance	СЛ	10pF(Max)	V _R =1V, f=1.0MHz
Reverse Recovery Time	t _{rr}	5ns(Max)	$I_F=I_R=10$ mA $Irr=0.1 I_R$ $R_L=100\Omega$

Notes: 1. Valid provided that terminals are kept at ambient temperature

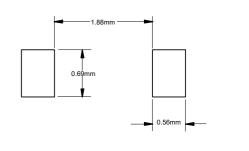
2. t<=300us, duty cycle<=2%

Schottky Barrier Diode 200mW



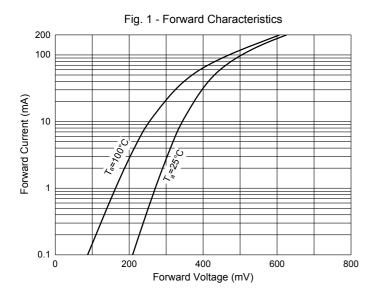
DIMENSIONS						
DIM	INCHES		MM		NOTE	
DIIVI	MIN	MAX	MIN	MAX	NOTE	
Α	0.090	0.107	2.30	2.70		
В	0.063	0.071	1.60	1.80		
С	0.045	0.053	1.15	1.35		
D	0.031	0.045	0.80	1.15		
E	0.010	0.016	0.25	0.40		
G	0.004	0.018	0.10	0.45		
Н	0.004	0.010	0.10	0.25		
J		0.006		0.15		

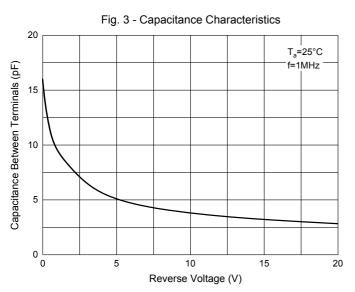
Suggested Solder Pad Layout

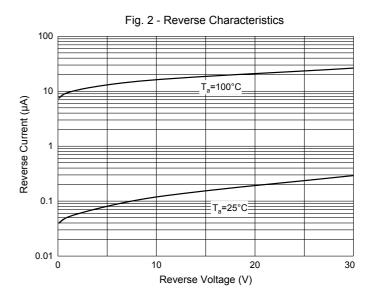


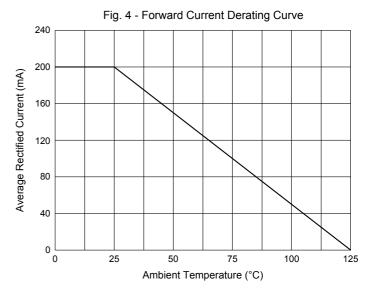


Curve Characteristics











Ordering Information

Device	Packing	
Part Number-TP	Tape&Reel: 3Kpcs/Reel	

Note: Adding "-HF" Suffix For Halogen Free, eg. Part Number-TP-HF

IMPORTANT NOTICE

Micro Commercial Components Corp. reserves the right to make changes without further notice to any product herein to make corrections, modifications, enhancements, improvements, or other changes. **Micro Commercial Components Corp**. does not assume any liability arising out of the application or use of any product described herein; neither does it convey any license under its patent rights, nor the rights of others. The user of products in such applications shall assume all risks of such use and will agree to hold **Micro Commercial Components Corp**, and all the companies whose products are represented on our website, harmless against all damages.

LIFE SUPPORT

MCC's products are not authorized for use as critical components in life support devices or systems without the express written approval of Micro Commercial Components Corporation.

CUSTOMER AWARENESS

Counterfeiting of semiconductor parts is a growing problem in the industry. Micro Commercial Components (MCC) is taking strong measures to protect ourselves and our customers from the proliferation of counterfeit parts. MCC strongly encourages customers to purchase MCC parts either directly from MCC or from Authorized MCC Distributors who are listed by country on our web page cited below. Products customers buy either from MCC directly or from Authorized MCC Distributors are genuine parts, have full traceability, meet MCC's quality standards for handling and storage. MCC will not provide any warranty coverage or other assistance for parts bought from Unauthorized Sources. MCC is committed to combat this global problem and encourage our customers to do their part in stopping this practice by buying direct or from authorized distributors.