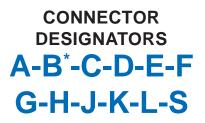
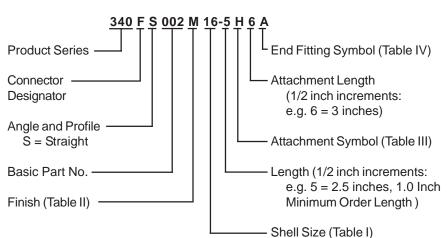
## 340-002 O-Ring Sealed Shorting Cap Backshell Direct Coupling

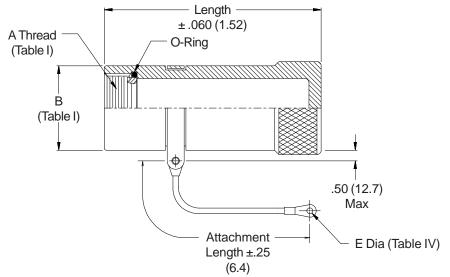




\* Conn. Desig. B See Note 3

DIRECT COUPLING





See inside back cover fold-out or pages 13 and 14 for unabrdiged Tables I and II.

TABLE IV: END FITTING			
Symbol	E Dia.		
Α	.140	(3.6)	
В	.167	(4.2)	
С	.182	(4.6)	
D	.191	(4.9)	
Е	.125	(3.2)	
F	.218	(5.5)	

TABLE III: ATTACHMENT OPTIONS		
Symbol	Attachment	
С	No attachment, body strap only	
D	Bead chain, cres, passivate, with terminal	
Е	Link chain, cres, passivate, with reverse link	
F	Wire rope, nylon jacket, with terminal	
G	Nylon rope, with terminal	
Н	Wire rope, teflon jacket, with terminal	
N	Attachment omitted	
R	Wire rope, PVC jacket, with terminal	
S	#8 Sash chain, cres, passivate	
U	Wire rope, polyurethane jacket, with terminal	

TABLE II: STANDARD FINISHES		
GLENAIR SYMBOL	FINISH	
В	Cadmium Plate, Olive Drab	
С	Anodize, Black	
G	Hard Coat, Anodic	
M	Electroless Nickel	
NF	Cadmium Plate, Olive Drab Over Electroless Nickel	
See Back Cover for Complete Finish Information and Additional Finish Options		

- 1. Metric dimensions (mm) are indicated in parentheses.
- 2. Custom engraving available, consult factory.
- 3. When using Connector Designator B refer to pages 18 and 19 for part number development.

© 2005 Glenair, Inc. CAGE Code 06324 Printed in U.S.A.