

Features

- Lead Free Finish/RoHS Compliant (Note1) ("P"Suffix Designates Compliant. See Ordering Information)
- Low Leakage Current
- Glass Passivated Junction
- Halogen Free Available Upon Request By Adding Suffix "-HF"
- Epoxy Meets UL 94 V-0 Flammability Rating
- Moisture Sensitivity Level 1

Maximum Ratings

- Operating Junction Temperature Range: -55°C to +150°C
- Storage Temperature Range:-55°C to +150°C
- Typical Thermal Resistance: 50°C/W Junction to Ambient
- Typical Thermal Resistance: 28°C/W Junction to Case

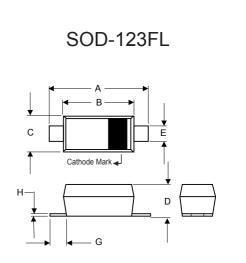
MCC Part Number	Device Marking	Maximum Recurrent Peak Reverse Voltage	Maximum RMS Voltage	Maximum DC Blocking Voltage
SM4001PL	A1	50V	35V	50V
SM4002PL	A2	100V	70V	100V
SM4003PL	A3	200V	140V	200V
SM4004PL	A4	400V	280V	400V
SM4005PL	A5	600V	420V	600V
SM4006PL	A6	800V	560V	800V
SM4007PL	A7	1000V	700V	1000V

Electrical Characteristics @ 25°C Unless Otherwise Specified

Average Forward Current	I _{F(AV)}	1.0A	T _A =75°C
Peak Forward Surge Current	I _{FSM}	30A	8.3ms,Half Sine
Maximum Instantaneous Forward Voltage	V _F	1.1V	I _F =1.0A; T _A =25⁰C
Maximum DC Reverse Current At Rated DC Blocking Voltage	I _R	5.0μA 50μA	T _A =25⁰C; T _A =100⁰C
Maximum Full Load Reverse Current Average ,Full Cycle 9.5mm Lead Length	I _R	30µA	T _L =75⁰C;
Typical Junction Capacitance	CJ	15pF	Measured at 1.0MHz, V _R =4.0V
Typical Reverse Recovery Time	t _{rr}	>1000ns	I _F =0.5A,I _R =1.0A I _{RR} =0.25A
Instantaneous Forward Voltage Maximum DC Reverse Current At Rated DC Blocking Voltage Maximum Full Load Reverse Current Average ,Full Cycle 9.5mm Lead Length Typical Junction Capacitance Typical Reverse Recovery	I _R I _R C _J	5.0μA 50μA 30μA 15pF >1000ns	$T_A=25^{\circ}C;$ $T_A=100^{\circ}C$ $T_L=75^{\circ}C;$ Measured at 1.0MHz, V _R =4.0V I _F =0.5A, I _R =1.0A

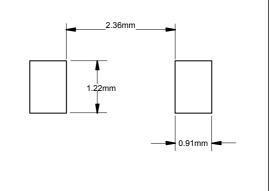
Note :1. High Temperature Solder Exemption Applied, See EU Directive Annex 7a.

1.0 Amp Silicon Rectifier 50 to 1000 Volts



	DIMENSIONS						
DIM	INCHES		MM		NOTE		
	MIN	MAX	MIN	MAX	NOTE		
Α	0.130	0.152	3.30	3.85			
В	0.100	0.122	2.55	3.10			
С	0.055	0.075	1.40	1.90			
D	0.035	0.053	0.90	1.35			
E	0.020	0.041	0.50	1.05			
G	0.010		0.25				
Н		0.010		0.25			

SUGGESTED SOLDER PAD LAYOUT





Curve Characteristics

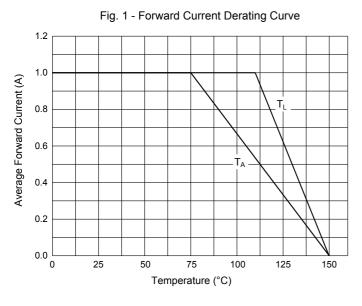
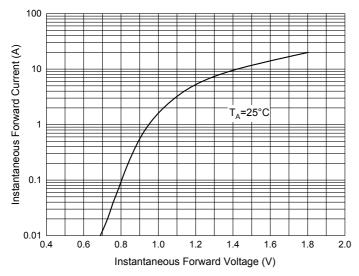
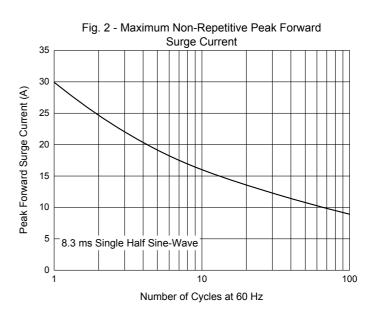
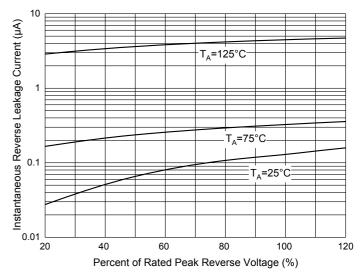


Fig. 3 - Typical Instantaneous Forward Characteristics











Ordering Information

Device	Packing	
Part Number-TP	Tape&Reel: 2.5Kpcs/Reel	

Note : Adding "-HF" Suffix For Halogen Free, eg. Part Number-TP-HF

IMPORTANT NOTICE

Micro Commercial Components Corp. reserves the right to make changes without further notice to any product herein to make corrections, modifications, enhancements, improvements, or other changes. *Micro Commercial Components Corp*. does not assume any liability arising out of the application or use of any product described herein; neither does it convey any license under its patent rights, nor the rights of others. The user of products in such applications shall assume all risks of such use and will agree to hold *Micro Commercial Components Corp*. and all the companies whose products are represented on our website, harmless against all damages.

LIFE SUPPORT

MCC's products are not authorized for use as critical components in life support devices or systems without the express written approval of Micro Commercial Components Corporation.

CUSTOMER AWARENESS

Counterfeiting of semiconductor parts is a growing problem in the industry. Micro Commercial Components (MCC) is taking strong measures to protect ourselves and our customers from the proliferation of counterfeit parts. MCC strongly encourages customers to purchase MCC parts either directly from MCC or from Authorized MCC Distributors who are listed by country on our web page cited below. Products customers buy either from MCC directly or from Authorized MCC Distributors are genuine parts, have full traceability, meet MCC's quality standards for handling and storage. **MCC will not provide any warranty coverage or other assistance for parts bought from Unauthorized Sources**. MCC is committed to combat this global problem and encourage our customers to do their part in stopping this practice by buying direct or from authorized distributors.

3/3