

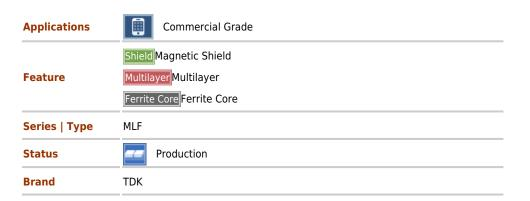
MLF1608A1R8KTA00













	Size	
Length(L)	1.60mm ±0.15mm	
Width(W)	0.80mm ±0.15mm	
Thickness Height	0.80mm ±0.15mm	
Recommended Land Pattern (A)	0.60mm Nom.	
Recommended Land Pattern (B)	0.80mm Nom.	
Recommended Land Pattern (C)	0.80mm Nom.	

Electrical Characteristics		
Inductance	$1.8 \mu H \pm 10\%$ at $10 MHz$	
Rated Current (L Change) [Typ.]		
Rated Current (L Change) [Max.]		
Rated Current (Temperature Rise) [Typ.]		
Rated Current (Temperature Rise) [Max.]	50mA	
DC Resistance [Typ.]	350mΩ	
DC Resistance [Max.]	850mΩ	
Self Resonant Frequency [Min.]	90MHz	
Self Resonant Frequency [Typ.]	130MHz	
Q [Min.]	35	
Q [Typ.]	55	

Other		
Operating Temp. Range (Including Self-Temp. Rise)	-55 to 125°C	
Soldering Method	Reflow	
	Iron Soldering	
AEC-Q200	No	
Packing	Punched (Paper)Taping [180mm Reel]	
Package Quantity	4000pcs	
Weight I mades are for reference only and show exemplary products	0.004g	

[!] Images are for reference only and show exemplary products.
! This PDF document was created based on the data listed on the TDK Corporation website.

[!] All specifications are subject to change without notice.



MLF1608A1R8KTA00

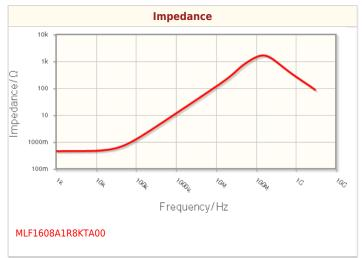


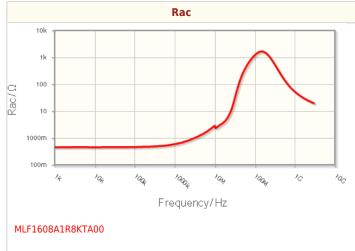


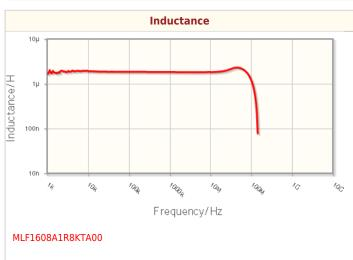


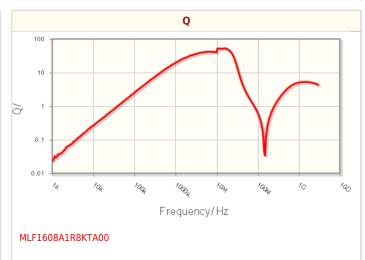


Characteristic Graphs(This is reference data, and does not guarantee the products characteristics.)









[!] Images are for reference only and show exemplary products.

[!] This PDF document was created based on the data listed on the TDK Corporation website.

[!] All specifications are subject to change without notice.



MLF1608A1R8KTA00

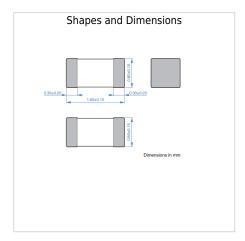


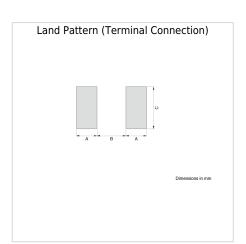






Associated Images





[!] This PDF document was created based on the data listed on the TDK Corporation website.

[!] All specifications are subject to change without notice.