

### 2.0x1.25mm SMD CHIP LED LAMP

Part Number: KP-2012SGC

Super Bright Green

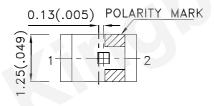
### **Features**

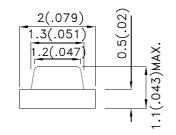
- 2.0mmx1.25mm SMT LED,1.1mm thickness.
- Low power consumption.
- Wide viewing angle.
- Ideal for backlight and indicator.
- Various colors and lens types available.
- Package: 2000pcs / reel.
- Moisture sensitivity level : level 3.
- RoHS compliant.

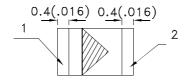
## **Description**

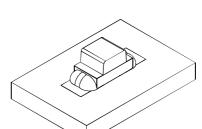
The Super Bright Green source color devices are made with Gallium Phosphide Green Light Emitting Diode.

## **Package Dimensions**









- All dimensions are in millimeters (inches).
   Tolerance is ±0.1(0.004") unless otherwise noted.
- 3. The specifications, characteristics and technical data described in the datasheet are subject to change without prior notice.

  4. The device has a single mounting surface. The device must be mounted according to the specifications.

SPEC NO: DSAB1341 **REV NO: V.17B** DATE: FEB/29/2012 PAGE: 1 OF 5 ERP: 1203000170 APPROVED: WYNEC CHECKED: Allen Liu DRAWN: Y.H.Wu

## **Selection Guide**

Part No.	Dice	Lens Type	lv (mcd) [2] @ 20mA		Viewing Angle [1]
		2.	Min.	Тур.	201/2
KP-2012SGC	Super Bright Green (GaP)	Water Clear	5	12	120°

### Notes:

- 1. 01/2 is the angle from optical centerline where the luminous intensity is 1/2 of the optical peak value.
  2. Luminous intensity/ luminous Flux: +/-15%.
  3. Luminous Intensity value is traceable to the CIE127-2007 compliant national standards.

## Electrical / Optical Characteristics at TA=25°C

Symbol	Parameter	Device	Тур.	Max.	Units	Test Conditions
λpeak	Peak Wavelength	Super Bright Green	565		nm	IF=20mA
λD [1]	Dominant Wavelength	Super Bright Green	568		nm	IF=20mA
Δλ1/2	Spectral Line Half-width	Super Bright Green	30		nm	IF=20mA
С	Capacitance	Super Bright Green	15		pF	VF=0V;f=1MHz
VF [2]	Forward Voltage	Super Bright Green	2.2	2.5	V	IF=20mA
lr	Reverse Current	Super Bright Green		10	uA	VR=5V

- Notes: 1.Wavelength: +/-1nm. 2.Forward Voltage: +/-0.1V.
- 3. Wavelength value is traceable to the CIE127-2007 compliant national standards.

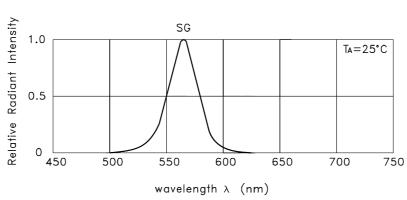
## Absolute Maximum Ratings at TA=25°C

A too o tate in a tating out it is a too						
Parameter	Super Bright Green	Units				
Power dissipation	62.5	mW				
DC Forward Current	25	mA				
Peak Forward Current [1]	140	mA				
Reverse Voltage	5	V				
Operating Temperature	-40°C To +85°C					
Storage Temperature	-40°C To +85°C					

### Note:

1. 1/10 Duty Cycle, 0.1ms Pulse Width.

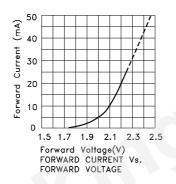
PAGE: 2 OF 5 SPEC NO: DSAB1341 **REV NO: V.17B** DATE: FEB/29/2012 **APPROVED: WYNEC CHECKED: Allen Liu** DRAWN: Y.H.Wu ERP: 1203000170

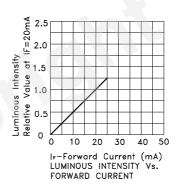


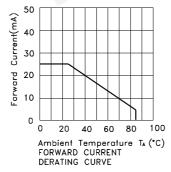
RELATIVE INTENSITY Vs. WAVELENGTH

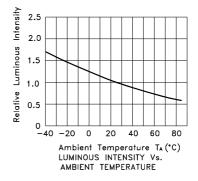
Super Bright Green

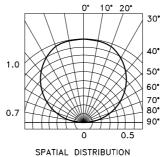
**KP-2012SGC** 











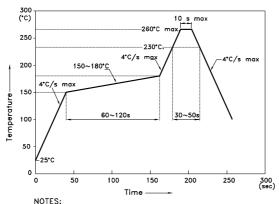
 SPEC NO: DSAB1341
 REV NO: V.17B
 DATE: FEB/29/2012
 PAGE: 3 OF 5

 APPROVED: WYNEC
 CHECKED: Allen Liu
 DRAWN: Y.H.Wu
 ERP: 1203000170

## **KP-2012SGC**

Reflow soldering is recommended and the soldering profile is shown below. Other soldering methods are not recommended as they might cause damage to the product.

Reflow Soldering Profile For Lead-free SMT Process.



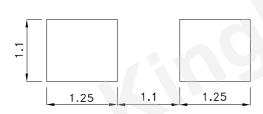
- NOTES:

  1.We recommend the reflow temperature 245°C(+/-5°C). The maximum soldering temperature should be limited to 260°C.

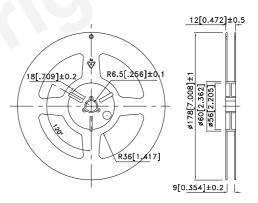
  2.Don't cause stress to the epoxy resin while it is exposed to high temperature.

  3.Number of reflow process shall be 2 times or less.

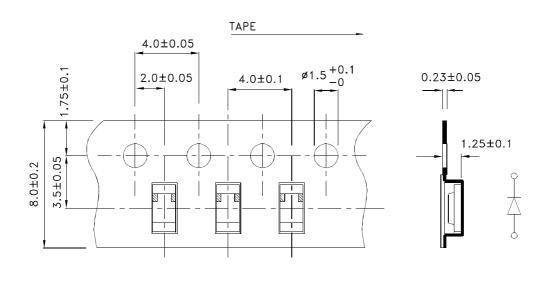
## **Recommended Soldering Pattern** (Units: mm; Tolerance: ± 0.1)



## **Reel Dimension**



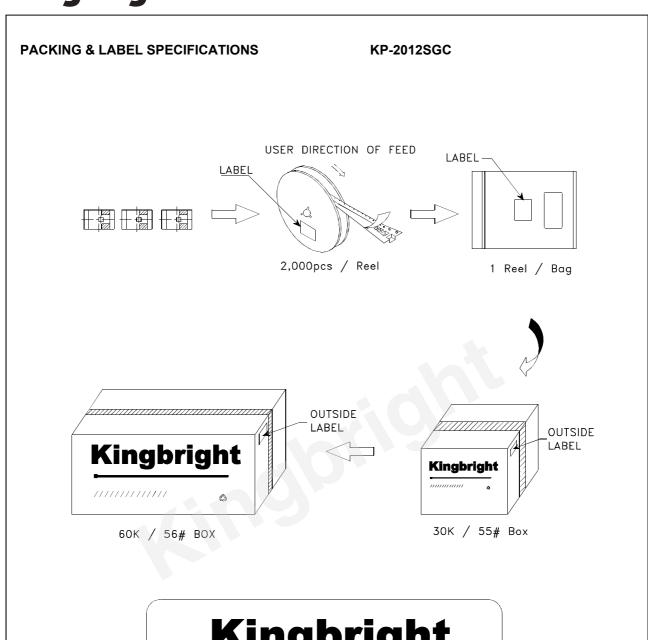
**Tape Dimensions** (Units: mm)

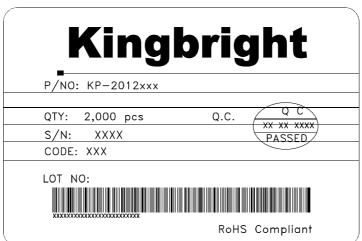


SPEC NO: DSAB1341 APPROVED: WYNEC

**REV NO: V.17B CHECKED: Allen Liu**  **DATE: FEB/29/2012** DRAWN: Y.H.Wu

PAGE: 4 OF 5 ERP: 1203000170





SPEC NO: DSAB1341 APPROVED: WYNEC REV NO: V.17B CHECKED: Allen Liu DATE: FEB/29/2012 DRAWN: Y.H.Wu PAGE: 5 OF 5 ERP: 1203000170