




# **Stanley 6J 4 PowerCluster Whites**

## ILR-SK04-xx95-SC211-xx Series

#### **Product Overview**

At the heart of each PowerCluster are 4 Stanley Electric 6J Series LEDs giving outstanding luminance with CRIs in excess of 95. All Stanley Electric CRI95 devices are measured across all the R15 values and are rated at 95 or higher for the crucial R9 and R15. PowerClusters are compact, powerful LED light sources built on aluminium substrates for optimal thermal management. Available with 200mm wires as standard.



### **Applications**

- General Lighting
- Decorative Lighting
- Task Lighting
- Spot Lighting
- Downlighters
- Retail and Entertainment Lighting

#### **Technical Features**

- PowerClusters contain Stanley Electric 6J series LEDs
- Up to 60,000 Hour lifetime to 70% of original brightness
- Mounting holes using M3 screws allows easy installation
- Size (L x W x H) : 25mm x 25mm x 3.85mm
- Available with 200mm connecting wires
- Secondary Lens can be fitted check options in suitable Lens and Reflector section
- Suitable Heat Sinks available check options in Heat Sink section
- Matching Power Supply available check options in Power Supply section
- PowerClusters can be linked together to produce longer chains
- Current range up to 800mA

\*This datasheet should be read in conjunction with the relevant Stanley Electric 6J series LED data.



1

#### **Important Information and Precautions**

- The PowerCluster's LED, when powered up, is very bright. Thus it is advised that you do not look directly at it. Turn the PowerCluster away from you and do not shine into the eyes of others.
- PowerClusters will overheat in operation if not attached to a suitable Heat Sink. Over heating can cause failure or irreparable damage.
- Do not operate PowerClusters with a Power Supply with unlimited current. Connection to constant voltage Power Supplies that are not current limited may cause the PowerCluster to consume current above the specified maximum and cause failure or irreparable damage.
- PowerClusters, when operated, can reach high temperatures thus there is risk of injury if they are touched.
- DO NOT HOT PLUG ON LED SIDE OF POWER SUPPLY.

#### **Product Options**

ILS PART NUMBER Colo	Colour	Colour Temp* (Degrees Kelvin)	Typical Wattage §		Forward	Flux † at 350mA	Radiance	Relevant Stanley LED	
			at 350mA	at 700mA	Voltage	ar SSUMA	Angle	Data	
ILR-SK04-HW95- SC201-WIR200.	Hot White	2700K	4.20 watts	8.40 watts	3 volts	340 lm	120°(± 60°)	GTDW1656JTE- 27Z-TR	
ILR-SK04-WM95- SC201-WIR200.	Warm White	3000K	4.20 watts	8.40 watts	3 volts	360 lm	120°(± 60°)	GTDW1656JTE- 30Z-TR	
ILR-SK04-NW95- SC201-WIR200.	Neutral White	4000K	4.20 watts	8.40 watts	3 volts	400 lm	120°(± 60°)	GTDW1656JTE- 40Z-TR	
ILR-SK04-WW95- SC201-WIR200.	White	5000K	4.20 watts	8.40 watts	3 volts	420 lm	120°(± 60°)	GTDW1656JTE- 50Z-TR	

\*Due to the special conditions of the manufacturing processes of LEDs, the typical data of technical parameters can only reflect statistical figures and do not necessarily correspond to the actual parameters of each single product which could differ from the typical data.

§ Tolerance +/- 10%

† Measured with 20mS 350mA pulse at 25°c

### **Minimum and Maximum Ratings**

ILS PART NUMBER	Operating Temperature at Tc-Point [°C]*	Storage Temperature [°C]*	Forward Current per chip [mA]*	Reverse Voltage [Vdc]*
ILR-SK04-HW95-SC201-WIR200.	70°C max	- 10 to 100°C	800mA max	Not designed for reverse voltage
ILR-SK04-WM95-SC201-WIR200.	70°C max	- 10 to 100°C	800mA max	Not designed for reverse voltage
ILR-SK04-NW95-SC201-WIR200.	70°C max	- 10 to 100°C	800mA max	Not designed for reverse voltage
ILR-SK04-WW95-SC201-WIR200.	70°C max	- 10 to 100°C	800mA max	Not designed for reverse voltage

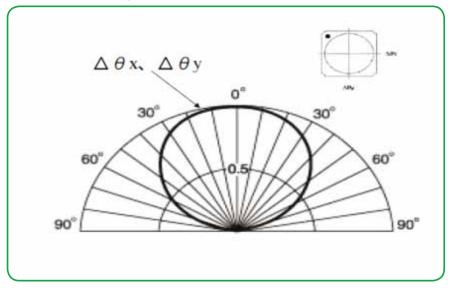
\* Exceeding maximum ratings for operating and storage temperature will reduce expected life time or destroy the LED module.

Exceeding maximum ratings for operating voltage will cause hazardous overload and is likely to destroy the LED module.

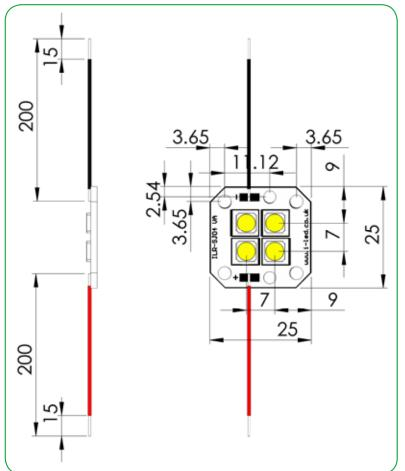
The temperature of the LED module must be measured at the Tc-Point according to EN60598-1 in a thermally constant status with a temperature sensor or a temperature sensitive label.



### **Radiation of single LED**



### Technical Drawing with cables (mm)





## 3D drawing files are available on request from ILS. Please call or email



**Intelligent LED Solutions**, 3 Clerewater Place, Lower Way, Thatcham, Berkshire RG19 3RF UK Telephone : +44 (0)1635 294606 Fax : +44 (0)1635 869200 Email: info@i-led.co.uk www.i-led.co.uk A division of Intelligent Group Solutions Ltd

### Stanley 6J 4 PowerCluster Lens and Reflector Options

LEDIL precision-engineered Lenses and Reflectors allow for rapid deployment of all types of light fixtures, including street lights, wall-wash, high-bay, sconces, emergency beacons, parking garage/low-bay, MR and AR downlights, and dock lights. Precision-engineered for maximum efficiency and durability, LEDIL Lenses and Reflectors are released alongside the latest product releases from our LED suppliers. You select the best LED for the application; choose LEDIL and you're selecting the best optical solution as well.



Currently we do not offer any Lens or Reflector options for Stanley products.

#### Stanley 6J 4 PowerCluster Heat Sink Options

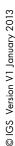
ILS has recently introduced a series of Aluminium Alloy Heat Sinks to be used with our standard range of PowerStars and PowerClusters. These Heat Sinks are supplied with fixing screws for the light engine and for fixing to a base plate. They also come with Thermal Interface Material (TIM) attached to the top surface. Available in Black, Red, Silver and Blue colour variants. More versions will be introduced over the coming months and we are also happy to manufacture custom Heat Sinks to your request.

	Operates under the recommended ILS		
	junction temperature		
	Operates under the recommended LED		
	maximum junction		
	temperature		
	Not suitable for use		
	Heat Sink not		
N/A	designed for use with		
	this product		

ILS Product		No Heat Sink, in free air	ILA-HEATSINK-STAR-50X20MM.	ILA-HEATSINK-STAR-50X40MM.	ILA-HEATSINK-STAR-50X60MM.	ILA-HEATSINK-STAR-50X80MM.	ILA-HEATSINK-CLUSTER-70X70X55MM.	ILA-HEATSINK-CLUSTER-78X46X25MM.	
3J 1 PowerStar	350mA								
	700mA								
	1000mA								
6J 1 PowerStar	350mA								
	700mA								
	1000mA								
3J 4 PowerCluster	350mA								
	700mA								
	1000mA								
6J 4 PowerCluster	350mA								
	700mA								
	1000mA								
3J 6 Strip	350mA		N/A	N/A	N/A	N/A	N/A	N/A	-
	700mA		N/A	N/A	N/A	N/A	N/A	N/A	-
	1000mA		N/A	N/A	N/A	N/A	N/A	N/A	
6J 6 Strip	350mA		N/A	N/A	N/A	N/A	N/A	N/A	
	700mA		N/A	N/A	N/A	N/A	N/A	N/A	
	1000mA		N/A	N/A	N/A	N/A	N/A	N/A	







Solutions Partner

### Stanley 6J 4 PowerCluster Power Supply Options

ILS has a comprehensive range of standard Power Supplies. The table below shows the total number of ILS products each Power Supply can drive.

Additional Power Supplies are being introduced so please call us or check our website for the latest offering.

ILS Driver Part No.	Rating	Current	Stanley 3J/6J PowerCluster	
IZC035-008F-5065C-SA	8₩	350mA	1	Market and
IZC035-018T-9500A-SA	18W	350mA dim	1-3	
IZC050-018T-9500A-SA	18W	500mA dim	1-2	
IZC070-018T-9500A-SA	18W	700mA dim	1	
IZC035-017F-0067A-SA	17W	350mA	1-3	
IZC070-035F-0067C-SA	35W	700mA	1-4	C . Andread :
IZC045-040A-9266C-SA	40W	450mA dim	3-5	
IZC070-050A-9267C-SA	50W	700mA dim	2-5	
IZC070-075A-9267C-SA	75W	700mA dim	5-7	
OT 9/200-240/350	8.5W	350mA	1	
OT 9/200-240/350 DIM	8.5W	350mA dim	1	
OT 18/200-240/700 DIM	18W	700mA dim	1	
OT 35/200-240/700	35W	700mA	1-3	
OT 42/220-240/500 E	42W	500mA	3-5	
OT 42/220-240/350 E	42W	350mA	3-8	



### **Thermal Interface Material Options**

ILS have produced a range of High-performance, cost effective Thermal Interface Materials to match perfectly their standard products.

Our product fills the air pockets between the two surfaces, forming a continuous layer to conduct heat away from the LED to the Heat Sink.

ILS offer our TIM in three options - double sided adhesive, single sided adhesive and non adhesive.

Product	uct Non Adhesive		Double Sided Adhesive	
Star	ILA-TIM-STAR-OA	ILA-TIM-STAR-1A	ILA-TIM-STAR-2A.	
25x25mm Cluster	ILA-TIM-CLUSTER-25x25-0A	ILA-TIM-CLUSTER-25x25-1A	ILA-TIM-CLUSTER-25x25-2A.	
30x30mm Cluster	ILA-TIM-CLUSTER-30x30-0A	ILA-TIM-CLUSTER-30x30-1A	ILA-TIM-CLUSTER-30x30-2A.	
300x20mm Strip	ILA-TIM-STRIP-300x20-0A	ILA-TIM-STRIP300x20-1A	ILA-TIM-STRIP-300x20-2A.	
25x15mm Strip	ILA-TIM-STRIP-25x15-0A	ILA-TIM-STRIP-25x15-1A	ILA-TIM-STRIP-25x15-2A.	
58x58mm Square	ILA-TIM-SQUARE-58X58-0A	ILA-TIM-SQUARE-58X58-1A	ILA-TIM-SQUARE-58X58-2A.	

Other sizes are available, including customised parts

### **Assembly Information**

- The mounting of the Stanley 6J 4 PowerCluster has to be on a metal Heat Sink.
- In order to optimise the thermal management, the metal surface needs to be clean (dirt and oil free) and planar for the best contact with the LED module. A thermal grease or heat transfer material is highly recommended.

### **Safety Information**

- The LED module itself and all its components must not be mechanically stressed.
- Assembly must not damage or destroy conducting paths on the circuit board.
- The mounting of the module is carried out by attaching it at the mounting holes. Metal mounting screws must be insulated with synthetic washers to prevent circuit board damage and possible short circuiting.
- To avoid mechanical damage to the connecting cables, the boards should be attached securely to the intended substrate. Heavy vibration should be avoided.
- Observe correct polarity!
- Depending on the product, incorrect polarity will lead to emission of red or no light. The module can be destroyed!
- Pay attention to standard ESD precautions when installing the Stanley 6J 4 PowerCluster.
- The Stanley 6J 4 PowerClusters, as manufactured, have no conformal coating and therefore offer no inherent protection against corrosion.
- Damage by corrosion will not be accepted as a materials defect claim. It is the user's responsibility to provide suitable protection against corrosive agents such as moisture and condensation and other harmful elements.
- For outdoor usage, a housing is definitely required to protect the board against environmental influences. The design of the housing must correspond to the IP standards in the application. It is also the responsibility of the user to ensure any housings or modifications keep the Tc junction temperature to within stated ranges.
- To also ease the luminaire/installation approval, electronic control gear for LED or LED modules should carry the CE mark and be ENEC certified. In Europe the declarations of conformity must include the following standards: CE: EC 61374-2-13, EN 55015, IEC 61547 and IEC 61000-3-2 ENEC: 61374-2-13 and IEC/EN 62384.



The evaluation of eye safety occurs according to the standard IEC 62471:2006 ("photobiological safety of lamps and lamp systems"). Within the risk grouping system of this CIE standard, the LED specified in this data sheet falls into the class "moderate risk" (exposure time 0.25s). Under real circumstances (for exposure time, eye pupils, observation distance), it is assumed that no endangerment to the eye exists from these devices. As a matter of principle, however, it should be mentioned that intense light sources have a high secondary exposure potential due to their blinding effect. As is also true when viewing other bright light sources (e.g. headlights), temporary reduction in visual acuity and afterimages can occur, leading to irritation, annoyance, visual impairment and even accidents, depending on the situation.

#### For further information please contact ILS

The values contained in this data sheet can change due to technical innovations. Any such changes will be made without separate notification.



© IGS Version V1 January 2013