G3 UNIVERSAL GRIPS

HEAVY EQUIPMENT & MATERIAL HANDLING GRIPS

The G3 Universal Grips can be customized for top-of-theline machines requiring high switch content, or to provide only basic control functions on lower tier units. The grips are designed to be panel mounted as a fixed control grip or mounted on an OTTO JH, JHL or JHM joystick.

The OTTO G3 Universal Grips have a modular design and were developed for use with OTTO's standard pushbuttons, rockers, toggles, Hall effect switches and the JH, JHL and JHM series Hall effect joysticks. The G3 Grips are easily customized with multiple switch configurations, quickly and without tooling charges.

Features:

- Compatible with the OTTO JH , JHL and JHM series Hall effect Joysticks
- Variety of sizes/shapes available

 \cap

- Accommodates a full line of pushbutton, rocker, toggle, HP Hall effect & HPL proportional output series of switches
- Various mounting & termination options available
- Includes mounting adapter with boot ring (where applicable)
- Modular faceplate design reduces the need for tooling charges

G3-CK Universal Grip

Keypad and 10-Button

G3 Contour Grip Available in Left-hand and Right-hand Options

with Backlighted 8-Button Faceplate

Side Keypad



Custom Terminations Available

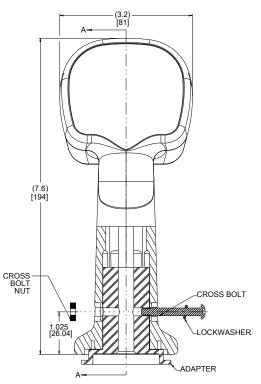
G3-B UNIVERSAL GRIPS

HEAVY EQUIPMENT AND MATERIAL HANDLING GRIPS

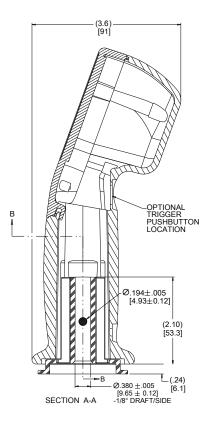
G3-B UNIVERSAL GRIP

ELECTRICAL RATINGS:Full LeadLogic Leve!K1 Switches@ 28VDC05VDCElectrical Rating @ 28 VDC16 AMP Inductive Load10mA Resistive LoadBectrical Life25,000 Cycles05VDCPS Switches@ 28VDC05VDCBectrical Rating5 AMP Resistive Load3AMP Inductive LoadSAMP Inductive Load3AMP Inductive Load3AMP Inductive LoadBectrical Life25,000 Cycles10mA Resistive LoadSupply VoltageVDC4.505.00Supply VoltageVDC4.505.00Supply VoltageVDC-10N/AOutput Voltage – Return to CenterØ 5V VccN/AOutput Voltage – Return to EndØ 5V VccN/AOutput Voltage – Return to EndØ 5V Vcc-25Output Voltage – Return to EndØ 5V Vcc-25Output Voltage – Return to EndØ 5V Vcc-25Output Voltage – Return to EndØ 5V Vcc-25Supply CurrentmAN/A10Be-0, vcc-sV, Ia-d1250,000 Cycles (Return to End)20Supply Current3.000,000 Cycles (Return to End)100,000 Cycles (Return to End)PS Switches12,50,000 Cycles (Friction)16Corrent Grief02812Rethenical Life12,50,000 Cycles (Friction)16Mechanical Life12,50,000 Cycles (Friction)16Machanizal Life12,50,000 Cycles (Friction)16Machanizal Life12,50,000 Cycles (Friction)16Mac	Standard Characteristic	s/Ratings:					
K1 Switches @ 28VDC Ø5VDC Electrical Rating @ 28 VDC 16 AMP Resistive Load 10 AMP Inductive Load 100.000 Cycles Electrical Life 25,000 Cycles 100,000 Cycles P3 Switches @ 28VDC @5VDC Electrical Rating 5 AMP Resistive Load 3 AMP Inductive Load 10mA Resistive Load 3 AMP Inductive Load Electrical Life 25,000 Cycles 1,250,000 Cycles Thumbwheels Image: State Sta	ELECTRICAL RATINGS:		Full Load		Logic Le	Logic Level	
Electrical Rating @ 28 VDC 16 AMP Resistive Load 10mA Resistive Load Electrical Life 25,000 Cycles 100,000 Cycles PS Switches @ 28 VDC @ 5V DC Electrical Life 25,000 Cycles 10mA Resistive Load SAMP Resistive Load 3 AMP Inductive Load 3 AMP Inductive Load SAMP Inductive Load 3 AMP Inductive Load 3 AMP Inductive Load Thumbwheels Thumbwheel 10mA Resistive Load Rated at Vcc=5V@20 C; Load = 1ma (4-7K) Units M In Typ Max Supply Voltage VDC 4.50 5.00 5.50 Output Voltage - Return to Center VDC -25 N/A +.25 Output Voltage - Return to Center VDC -25 N/A +.25 Output Voltage VDC -25 N/A +.25 Output Voltage VDC -25 N/A +.25 Supply Current mA N/A N/A 10 B=0, Vcc=5V, Ia=0 mA N/A N/A 10 Mechanical Life 100,000 Cycles (Return to Center) 1,000,000 Cycles (Return to Center) 1,0	K1 Switches						
P9 Switches @ 28VDC @SVDC Electrical Rating 5 AMP Resistive Load 3 AMP Inductive Load 10mA Resistive Load 3 AMP Inductive Load Electrical Life 25,000 Cycles 1,250,000 Cycles Thumbwheels In Typ Max Supply Voltage VDC 4.50 5.00 5.50 Output Voltage - Return to Center VDC 10 N/A +.10 Tolerance at Center VDC 25 N/A +.25 Output Voltage - Return to End VDC 25 N/A +.25 Tolerance at Rest Ø 5V Vcc VCc 25 N/A +.25 Output Voltage VDC 25 N/A +.25 Supply Current mA N/A N/A 10 B=0, Vcc=5V, Io=0 MECHANICAL RATINGS VCc VCc VCc Mechanical Life 1,250,000 Cycles (Return to Center) I,000,000 Cycles (Return to End) 20,000 You Did Section 3,000,000 Cycles (Friction) VCc VCc VCc VIII Forward to Full Back) 3,000,000 Cycles (Return to End) 20,000 VCc VCc VIII Forward to Full Back) 3,000,000 Cycles (Return to End) ZCC Rechanical Life 1,000,000 Cycles (Return to End)			16 AMP Resistive Load				
Electrical Rating 5 AMP Resistive Load 3 AMP Inductive Load 10mA Resistive Load Electrical Life 25,000 Cycles 1,250,000 Cycles Tumbwheels Interval and Cycles 1,250,000 Cycles Rated at Voc=5V020°C; Load = Ima (4-7K) Units M In Typ Max Supply Voltage VDC 4.50 5.00 5.50 Output Voltage – Return to Center Ø 5V Vcc 10 N/A +.10 Tolerance at Rest Ø 5V Vcc 25 N/A +.25 Tolerance at Rest Ø 5V Vcc 25 N/A +.25 Supply Current mA N/A N/A 10 Be-0, Vcc=5V, Io=0 MeCHANICAL RATINGS VDC 25 N/A +.25 Mechanical Life 10,000 Cycles VDC 25 N/A +.25 Mechanical Life 10,000 Cycles (Return to Center) 1,000,000 Cycles (Return to End) 20,000 Cycles (Return to End) Mechanical Life 1,250,000 Cycles (Return to Center) 1,000,000 Cycles (Return to End) 20,000 Cycles (Return to End) Goutput Voltage QZ 8 12 16 (25' C at the Top of Roller) QZ 8 12 16 (25' C at the Top of Roller) QZ 4	Electrical Life		25,000 Cycles		100,000 C	100,000 Cycles	
3 AMP Inductive Load Lectrical Life 1,250,000 Cycles Thumbwheels Rated at Vcc=5V@20°C; Load = 1ma (4-7K) Units M In Typ Max Supply Voltage VDC 4.50 5.00 5.50 Output Voltage - Return to Center VDC 10 N/A +.10 Tolerance at Center Ø 5V Vcc 25 N/A +.25 Output Voltage - Return to End Ø 5V Vcc 25 N/A +.25 Output Voltage - Return to End Ø 5V Vcc 25 N/A +.25 Output Voltage - Return to End Ø 5V Vcc 25 N/A +.25 Output Voltage Ø 5V Vcc 25 N/A +.25 Supply Current mA N/A N/A 10 B=0, Vcc=5V, Io-0 Mechanical Life 100,000 Cycles FM Mechanical Life 1,250,000 Cycles (Return to End? 20,000 Cycles (Return to End? 20,000 Cycles (Return to End? (full Forward to Full Back)	P9 Switches		@ 28VDC		@5VDC	@5VDC	
Thumbwheels Rated at Vcc=SV@20°C; Load = 1ma (4-7K) Units M In Typ Max Supply Voltage VDC 4.50 5.00 5.50 Output Voltage – Return to Center VDC 10 N/A +.10 Tolerance at Center @ 5V Vcc N/A +.25 Output Voltage VDC 25 N/A +.25 Tolerance at Rest @ 5V Vcc Supply Current mA N/A N/A B=0, Vcc=5V, Io=0 mA N/A N/A 10 B=0, Vcc=5V, Io=0 stratter VCc VCc VCc Mechanical Life 1,250,000 Cycles (Return to Center) 1,000,000 Cycles (Return to End) Z50,000 Cycles (Return to End) (Full Forward to Full Back) 1,000,000 Cycles (Return to End) Z50,000 Cycles (Return to End) Z50,200 (Full Forward to Foreller)<	Electrical Rating				10mA Re	10mA Resistive Load	
Rated at Vcc=SV@20°C; Load = 1ma (4-7K)Units MInTypMaxSupply VoltageVDC4.505.005.50Output Voltage - Return to CenterVDC10N/A+.10Tolerance at Center© 5V Vcc25N/A+.25Output Voltage - Return to EndVDC25N/A+.25Tolerance at Rest© 5V Vcc25N/A+.25Supply CurrentmAN/AN/A10B=0, Vcc=SV, Io=0mAN/AN/A10MECHANICAL RATINGSK1 SwitchesMechanical Life100,000 CyclesP9 SwitchesMechanical Life3,000,000 Cycles (Return to Center) 1,000,000 Cycles (Return to End) 250,000 Cycles (Return to End) 	Electrical Life		25,000 Cycles		1,250,000	Cycles	
Load = 1ma (A-7K) Units M In Typ Max Supply Voltage VDC 4.50 5.00 5.50 Output Voltage – Return to Center VDC 10 N/A +.10 Tolerance at Center Ø SV Vcc 25 N/A +.25 Tolerance at Rest Ø SV Vcc 25 N/A +.25 Output Voltage VDC 25 N/A +.25 Tolerance full Travel Ø SV Vcc 25 N/A +.25 Supply Current mA N/A N/A 10 B=0, Vcc=SV, Io=0 mA N/A N/A 10 Mechanical Life 100,000 Cycles F F PS witches Supply Current Denter) 1,000,000 Cycles (Return to End) 250,000 Cycles (Return to End) 260,000 Cycles (Retur	Thumbwheels						
Supply VoltageVDC4.505.005.50Output Voltage – Return to CenterVDC10N/A+.10Tolerance at CenterØ 5V Vcc0.10N/A+.10Output Voltage – Return to EndVDC25N/A+.25Output VoltageVDC25N/A+.25Output VoltageVDC25N/A+.25Supply CurrentmAN/AN/A10Be-0, Vcc=2V, Io=0mAN/AN/A10MECHANICAL RATINGSKI SwitchesMechanical Life100,000 CyclesP9 SwitchesMechanical Life1,250,000 Cycles (Return to Center) 1,000,000 Cycles (Return to End) 250,000 Cycles (Friction)MaxOperating Force (25° cat the Top of Roller)0Z81216Itital Operating Force - Friction (25° cat the Top of Roller)0Z246Max Allowable Radial LoadLBSN/AN/A30.0Travel±ENVIRONMENTAL: UnitsMinTypMaxOperating Temperature: °C°C-40°208555K Switch Seal IntegrityWatertight per IP68S (1 meter) and IP69KP9 SwitchesSwitch Seal IntegrityWatertight per IP68S (1 meter)Mechanical Seal IntegrityWatertight per IP68S (1 meter)Mechanical Seal IntegrityWatertight per IP68S (1 meter)IP68S (1 meter)ESeal IntegrityWatertight per IP68S (1 meter)	Rated at Vcc=5V@20°C;						
Import Voltage – Return to Center VDC 10 N/A +.10 Tolerance at Center Ø 5V Vcc N/A +.10 Output Voltage – Return to End VDC 25 N/A +.25 Tolerance at Rest Ø 5V Vcc .25 N/A +.25 Tolerance at Rest Ø 5V Vcc .25 N/A +.25 Tolerance Full Travel Ø 5V Vcc .25 N/A +.25 Supply Current mA N/A N/A 10 B=0, Vcc=5V, Io=0 mA N/A N/A 10 MECHANICAL RATINGS MECHANICAL RATINGS MECHANICAL RATINGS	Load = 1ma (4-7K)		Units M	In	Тур	Max	
Tolerance at Center @ 5V Vcc Output Voltage – Return to End VDC 25 N/A +.25 Tolerance at Rest @ 5V Vcc 25 N/A +.25 Output Voltage VDC 25 N/A +.25 Output Voltage VDC 25 N/A +.25 Supply Current mA N/A N/A 10 B=0, Vcc=5V, Io=0 mA N/A N/A 10 MECHANICAL RATINGS K1 Switches Mechanical Life 100,000 Cycles Mechanical Life 1,250,000 Cycles (Return to Center) Mechanical Life 1,000,000 Cycles (Return to Enter)	Supply Voltage		VDC	4.50	5.00	5.50	
Tolerance at Rest @ 5V Vcc N/A N/A Output Voltage VDC 25 N/A +.25 Supply Current mA N/A N/A 10 B=0, Vcc=5V, Io=0 mA N/A N/A 10 MECHANICAL RATINGS MECHANICAL RATINGS F F K1 Switches Mechanical Life 100,000 Cycles F P9 Switches F F F F Mechanical Life 1,250,000 Cycles (Return to Center) F F (Full Forward to Full Back) 1,000,000 Cycles (Return to End) 250,000 Cycles (Friction) F Mechanical Life 0,000,000 Cycles (Return to End) 250,000 Cycles (Friction) F F Units Min Typ Max Max Operating Force OZ 8 12 16 (25°C at the Top of Roller) OZ 2 4 6 </td <td></td> <td>enter</td> <td></td> <td>10</td> <td>N/A</td> <td>+.10</td>		enter		10	N/A	+.10	
Tolerance Full Travel © 5V Vcc N/A N/A N/A 10 Supply Current B=0, Vcc=5V, Io=0 mA N/A N/A 10 MECHANICAL RATINGS Image: Stress of the stress of th		ıd		25	N/A	+.25	
B=0, Vcc=5V, Io=0 MECHANICAL RATINGS K1 Switches Mechanical Life 100,000 Cycles P9 Switches Mechanical Life 1,250,000 Cycles Thumbwheels Mechanical Life 3,000,000 Cycles (Return to Center) (Full Forward to Full Back) 1,000,000 Cycles (Return to Center) (Full Forward to Full Back) 250,000 Cycles (Return to End) 250,000 Cycles (Retur	Tolerance Full Travel		@ 5V Vcc	-			
K1 Switches Mechanical Life 100,000 Cycles P9 Switches Mechanical Life 1,250,000 Cycles Thumbwheels Image: Colspan="2">Content of Center (Content) Mechanical Life 3,000,000 Cycles (Return to Center) Mechanical Life 3,000,000 Cycles (Return to End) Mechanical Life 3,000,000 Cycles (Return to End) Mechanical Life 3,000,000 Cycles (Return to End) Units Min Typ Max Operating Force 02 8 12 16 (25°C at the Top of Roller) 0Z 2 4 6 Initial Operating Force - Friction 0Z 2 4 6 (25°C at the Top of Roller) 0Z 2 4 6 Max Allowable Radial Load LBS N/A N/A 30.0 Travel ± 40 Degrees ENVIRONMENTAL: Max Operating Temperature: ° C -40* 20 85 K1 Switch Seal Integrity Watertight per IP68S (1 meter) and IP69K P9 P9 Switches Switch Seal Integrity Watertight per IP68S (1 meter) </td <td></td> <td></td> <td>mA</td> <td>N/A</td> <td>N/A</td> <td>10</td>			mA	N/A	N/A	10	
Mechanical Life100,000 CyclesP9 SwitchesMechanical Life1,250,000 CyclesThumbwheels3,000,000 Cycles (Return to Center) 1,000,000 Cycles (Return to End) 250,000 Cycles (Return to End) 250,000 Cycles (Friction)UnitsMinTypMaxOperating Force 	MECHANICAL RATINGS						
P9 Switches Mechanical Life 1,250,000 Cycles Thumbwheels 3,000,000 Cycles (Return to Center) Mechanical Life 3,000,000 Cycles (Return to End) Mechanical Life 3,000,000 Cycles (Return to End) (Full Forward to Full Back) 1,000,000 Cycles (Return to End) Units Min Typ Max Operating Force 0Z 8 12 16 (25°C at the Top of Roller) 0Z 2 4 6 Initial Operating Force - Friction 0Z 2 4 6 (25°C at the Top of Roller) 0Z 2 4 6 Max Allowable Radial Load LBS N/A N/A 30.0 Travel ± 40 Degrees ENVIRONMENTAL: Min Typ Max Operating Temperature: ° C -40* 20 85 5 K1 Switches Switch Seal Integrity Watertight per IP68S (1 meter) and IP69K E P9 Switches Switch Seal Integrity Watertight per IP68S (1 meter) E Switch Seal Integrity Unsealed Unsealed E E	K1 Switches						
Mechanical Life 1,250,000 Cycles Thumbwheels Mechanical Life 3,000,000 Cycles (Return to Center) (Full Forward to Full Back) 3,000,000 Cycles (Return to End) 250,000 Cycles (Friction) 250,000 Cycles (Friction) Units Min Typ Max Operating Force 0Z 8 12 16 (25°C at the Top of Roller) 0Z 2 4 6 Ditial Operating Force - Friction 0Z 2 4 6 (25°C at the Top of Roller) 0Z 2 4 6 Initial Operating Force - Friction 0Z 2 4 6 (25°C at the Top of Roller) 0Z 2 4 6 Max Allowable Radial Load LBS N/A N/A 30.0 Travel ± 40 Degrees ENVIRONMENTAL: Units Min Typ Max Operating Temperature: ° C -40* 20 85 K1 Switches Switch Seal Integrity Watertight pe	Mechanical Life		100,000 Cycl	es			
Thumbwheels Mechanical Life (Full Forward to Full Back) 3,000,000 Cycles (Return to Center) 1,000,000 Cycles (Return to End) 250,000 Cycles (Friction) Units Min Typ Max Operating Force (25°C at the Top of Roller) 0Z 8 12 16 Initial Operating Force - Friction (25°C at the Top of Roller) 0Z 2 4 6 Max Allowable Radial Load LBS N/A N/A 30.0 Travel ± 40 Degrees ENVIRONMENTAL: Units Min Typ Max Operating Temperature: ° C -40* 20 85 S K1 Switches Switch Seal Integrity Watertight per IP68S (1 meter) and IP69K P P9 Switches Switch Seal Integrity Watertight per IP68S (1 meter) and IP69K E Electronics Seal Integrity Watertight per IP68S (1 meter) Watertight per IP68S (1 meter) S Mechanical Seal Integrity Unsealed Image: State Stat	P9 Switches						
Thumbwheels Mechanical Life (Full Forward to Full Back) 3,000,000 Cycles (Return to Center) 1,000,000 Cycles (Friction) Units Min Typ Max Operating Force (25°C at the Top of Roller) 0Z 8 12 16 Initial Operating Force - Friction (25°C at the Top of Roller) 0Z 2 4 6 Max Allowable Radial Load LBS N/A N/A 30.0 Travel ± 40 Degrees ENVIRONMENTAL: Units Min Typ Max Operating Temperature: ° C -40* 20 85 5 K1 Switches Switch Seal Integrity Watertight per IP68S (1 meter) and IP69K P P9 Switches Switch Seal Integrity Watertight per IP68S (1 meter) and IP69K E Electronics Seal Integrity Watertight per IP68S (1 meter) Watertight per IP68S (1 meter) S Mechanical Seal Integrity Unsealed Image: State	Mechanical Life		1,250,000 Cy	cles			
Mechanical Life (Full Forward to Full Back) 3,000,000 Cycles (Return to Center) 1,000,000 Cycles (Return to End) 250,000 Cycles (Friction) Units Min Typ Max Operating Force (25°C at the Top of Roller) 0Z 8 12 16 Initial Operating Force - Friction (25°C at the Top of Roller) 0Z 2 4 6 Max Allowable Radial Load LBS N/A N/A 30.0 Travel ± 40 Degrees ENVIRONMENTAL: Units Min Typ Max Operating Temperature: ° C -40° 20 85 5 K1 Switches Switch Seal Integrity Watertight per IP68S (1 meter) and IP69K 9 9 Switch Seal Integrity Watertight per IP68S (1 meter) and IP69K 1 5 5 Electronics Seal Integrity Watertight per IP68S (1 meter) 1 5 5 Grip Seal Integrity Unsealed 1 5 5 5 Max Disclose Unsealed Unsealed 1 5 5 5 Max Disclose Units Watertight per IP68S (1 meter) 1 5 5 <td>Thumbwheels</td> <td></td> <td> ,</td> <td></td> <td></td> <td></td>	Thumbwheels		,				
Operating Force (25°C at the Top of Roller)OZ81216Initial Operating Force - Friction (25°C at the Top of Roller)OZ246Max Allowable Radial LoadLBSN/AN/A30.0Travel± 40 DegreesENVIRONMENTAL: UnitsUnitsMinTypMaxOperating Temperature:° C-40*2085K1 SwitchesSwitch Seal IntegrityWatertight per IP68S (1 meter) and IP69KP9 SwitchesSwitch Seal IntegrityWatertight per IP68S (1 meter) and IP69KThumbwheelsElectronics Seal IntegrityWatertight per IP68S (1 meter)GripUnsealedUnsealedGripUnsealedUnsealedMATERIALS:UnsealedUnsealed	Mechanical Life		1,000,000 Cycles (Return to End)				
(25°C at the Top of Roller) OZ 2 4 6 Initial Operating Force - Friction (25°C at the Top of Roller) OZ 2 4 6 Max Allowable Radial Load LBS N/A N/A 30.0 Travel ± 40 Degrees ENVIRONMENTAL: Units Min Typ Max Operating Temperature: ° C -40* 20 85 5 K1 Switches Switch Seal Integrity Watertight per IP68S (1 meter) and IP69K 9 P9 Switches Switch Seal Integrity Watertight per IP68S (1 meter) and IP69K 5 Thumbwheels Electronics Seal Integrity Watertight per IP68S (1 meter) 5 Electronical Seal Integrity Unsealed 5 5 Grip Seal Integrity Unsealed 5 Seal Integrity Unsealed 5 5			Units	Min	Тур	Max	
(25°C at the Top of Roller) Max Allowable Radial Load LBS N/A N/A 30.0 Travel ± 40 Degrees ENVIRONMENTAL: Units Min Typ Max Operating Temperature: ° C -40* 20 85 K1 Switches Switch Seal Integrity Watertight per IP68S (1 meter) and IP69K P9 P9 Switches Switch Seal Integrity Watertight per IP68S (1 meter) and IP69K Electronics Seal Integrity Watertight per IP68S (1 meter) Watertight per IP68S (1 meter) Electronics Seal Integrity Watertight per IP68S (1 meter) Switchanical Seal Integrity Watertight per IP68S (1 meter) Grip Seal Integrity Unsealed Switchanical Seal Integrity Max Seal Integrity Unsealed Switchanical Seal Integrity Switchanical Seal Integrity MATERIALS: Switchanical Seal Integrity Unsealed Switchanical Seal Seal Seal Seal Seal Seal Seal Se			0Z	8	12	16	
Travel ± 40 Degrees ENVIRONMENTAL: Units Min Typ Max Operating Temperature: ° C -40* 20 85 K1 Switches Switch Seal Integrity Watertight per IP68S (1 meter) and IP69K P9 P9 Switches Electronics Seal Integrity Watertight per IP68S (1 meter) and IP69K Electronics Seal Integrity Watertight per IP68S (1 meter) Electronics Seal Integrity Watertight per IP68S (1 meter) Electronics Seal Integrity Watertight per IP68S (1 meter) Electronics Seal Integrity Unsealed Max Grip Seal Integrity Unsealed Electronics Electronics Electronics Electronics Electronics Electronics Electronics Electronics Electronics Max Electronics Electronics <th< td=""><td></td><td>on</td><td>0Z</td><td>2</td><td>4</td><td>6</td></th<>		on	0Z	2	4	6	
ENVIRONMENTAL: Units Min Typ Max Operating Temperature: °C -40* 20 85 K1 Switches Switch Seal Integrity Watertight per IP68S (1 meter) and IP69K P9 Switches Switch Seal Integrity Watertight per IP68S (1 meter) and IP69K Thumbwheels Electronics Seal Integrity Watertight per IP68S (1 meter) Mechanical Seal Integrity Unsealed Grip Seal Integrity Unsealed MATERIALS:	Max Allowable Radial Load		LBS	N/A	N/A	30.0	
UnitsMinTypMaxOperating Temperature:° C-40*2085K1 SwitchesSwitch Seal IntegrityWatertight per IP68S (1 meter) and IP69KP9 SwitchesSwitch Seal IntegrityWatertight per IP68S (1 meter) and IP69KThumbwheelsElectronics Seal IntegrityWatertight per IP68S (1 meter)Mechanical Seal IntegrityWatertight per IP68S (1 meter)Seal IntegrityUnsealedGrip	Travel		±40 Degree	s			
K1 Switches Switch Seal Integrity Watertight per IP68S (1 meter) and IP69K P9 Switches Switch Seal Integrity Switch Seal Integrity Watertight per IP68S (1 meter) and IP69K Thumbwheels Electronics Seal Integrity Electronics Seal Integrity Watertight per IP68S (1 meter) Mechanical Seal Integrity Unsealed Grip Seal Integrity MATERIALS: Unsealed							
Switch Seal Integrity Watertight per IP68S (1 meter) and IP69K P9 Switches Switch Seal Integrity Switch Seal Integrity Watertight per IP68S (1 meter) and IP69K Thumbwheels Electronics Seal Integrity Electronics Seal Integrity Watertight per IP68S (1 meter) Mechanical Seal Integrity Unsealed Grip Seal Integrity MATERIALS: Unsealed			° C	-40*	20	85	
P9 Switches Switch Seal Integrity Watertight per IP68S (1 meter) and IP69K Thumbwheels Electronics Seal Integrity Watertight per IP68S (1 meter) Mechanical Seal Integrity Unsealed Grip Seal Integrity MatterRIALS: Unsealed							
Switch Seal Integrity Watertight per IP68S (1 meter) and IP69K Thumbwheels Electronics Seal Integrity Watertight per IP68S (1 meter) Mechanical Seal Integrity Unsealed Grip Seal Integrity MatterIALS: Unsealed			Watertight p	per IP68S (1 m	eter) and IP6	9K	
Thumbwheels Electronics Seal Integrity Watertight per IP68S (1 meter) Mechanical Seal Integrity Unsealed Grip Seal Integrity Seal Integrity Unsealed MATERIALS: Image: Colspan="2">Colspan="2"							
Electronics Seal Integrity Watertight per IP68S (1 meter) Mechanical Seal Integrity Unsealed Grip Seal Integrity Seal Integrity Unsealed MATERIALS: Integrity	• •		Watertight p	per IP68S (1 m	eter) and IP6	9K	
Mechanical Seal Integrity Unsealed Grip Seal Integrity Seal Integrity Unsealed MATERIALS: Seal Integrity							
Grip Seal Integrity Unsealed MATERIALS:				per IP68S (1 m	eter)		
Seal Integrity Unsealed MATERIALS:	Mechanical Seal Integrity		Unsealed				
MATERIALS:	Grip						
	Seal Integrity		Unsealed				
Handle Thermoplastic, Glass Reinforced, Black	MATERIALS:						
	Handlo	Thermoplast	ic, Glass Rein	forced, Black			
Faceplate Thermoplastic, Glass Reinforced, Black	Italiule						
Mounting Hardware #10 Crossbolt with Nut and Lockwasher		Thermoplast	ic, Glass Rein	forced, Black			
Wires 22 AWG, UL Style 1569, (20" Long)	Faceplate	· · ·					

* Minimum operating temperature is -30°C when a K1 Switch is installed.



SECTION B-B



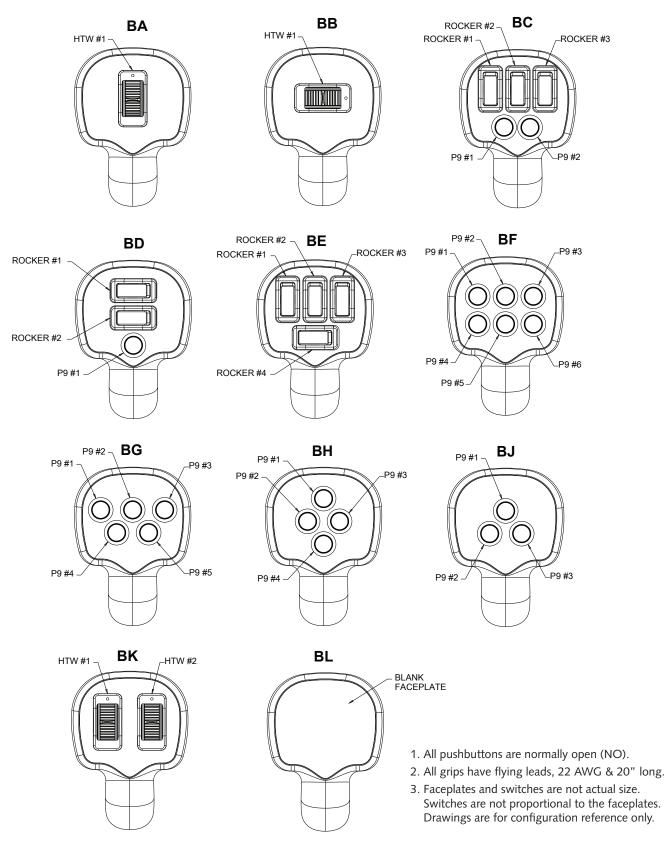
Note: All dimensions are for reference only.

Specifications Subject To Change Without Notice

G3-B UNIVERSAL GRIPS

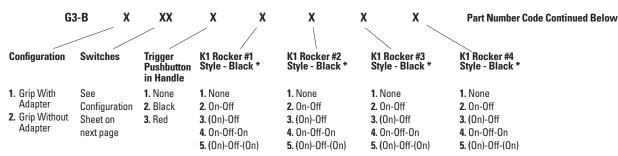
STANDARD FACEPLATES

G3-B UNIVERSAL GRIP SWITCH CONFIGURATIONS

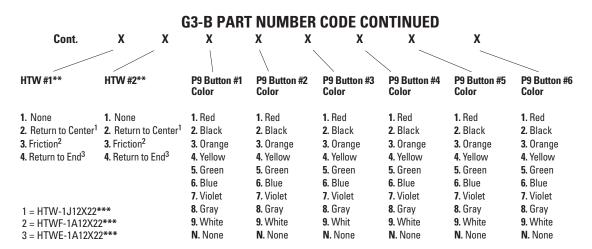


HEAVY EQUIPMENT & MATERIAL HANDLING GRIPS

G3-B UNIVERSAL GRIP PART NUMBER CODE



* () denotes momentary. On position or momentary position is up or to the right. Contact factory for rocker legends and additional color options.



** Positive travel is up or to the right. Contact factory for additional options. ***Contact factory for additional options.

42 OTTO Full Line Catalog

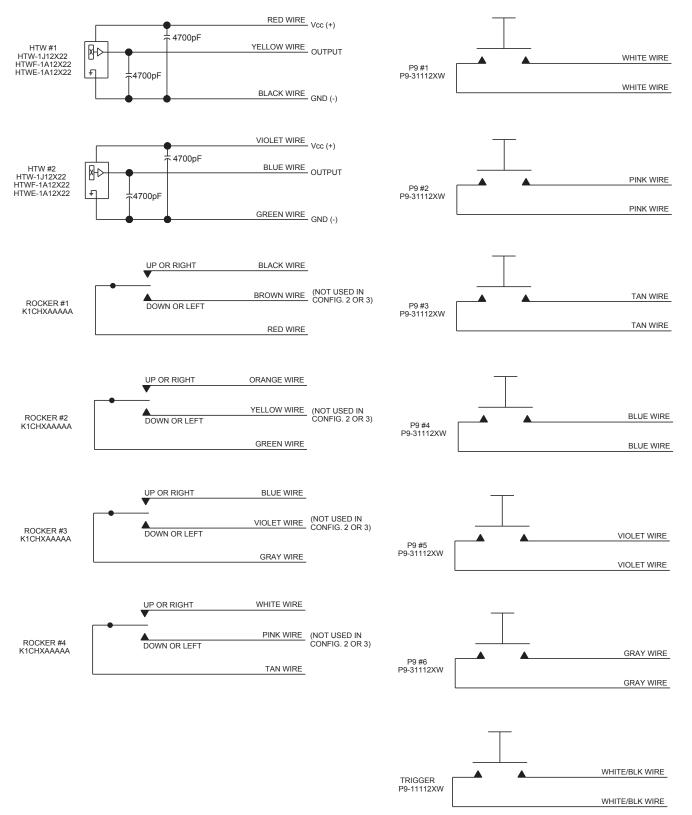
G3-B UNIVERSAL GRIPS

G3-B UNIVERSAL GRIPS

GRIPS

HEAVY EQUIPMENT & MATERIAL HANDLING GRIPS





Mouser Electronics

Authorized Distributor

Click to View Pricing, Inventory, Delivery & Lifecycle Information:

OTTO: G3-B1BC155511122NNNN