

**Acoustic Product Specification** 

**Product Number: SP-1511S** 



Release | Revision: B/2018

#### **CONTENTS**

This document contains the technical specifications for the dynamic speaker unit.

# Page 1

Speaker Electroacoustic Characteristics

**General Specifications** 

# Page 2

Frequency Measuring Circuit (Receiver Mode)

Typical Frequency Response Curve (Speaker Mode)

**Test Climatic Conditions** 

# Page 3

Reliability Tests

#### Page 4

Heat Shock Test

Temp. Cycle Test

#### Page 5

**Dimensions** 

#### Page 6

Packing

# **Dynamic Speaker Electroacoustic Characteristics**

#### **Sound Pressure Level**

83±3dB SPL @ 2KHz 1.0V(Sine wave) 0.1m measured with baffler shown in Fig.1. (1CC BOX)

#### **Measuring Diagram**

Shown in Fig.1

#### **Typical Frequency Response Curve**

Shown in Fig. 2

# **Resonance Frequency**

850±20%Hz @ 1Vrms. (In 1CC BOX)

#### **Input Power (Nominal and Maximum)**

Rated Noise Power: 0.7W (In 1CC Box)

**Short Term Max Power:** 1.0W (In 1CC Box)

#### **Operation Test**

Must be free audible noise (buzzes and rattles)

200 ~ 3400Hz frequency range, input level up to 2.37Vrms (In 1CC BOX)

#### **Distortion**

Less than 5% at 1KHz 1V

# **General Specifications**

## **Operating Temperature Range**

-25°C ~ +65°C

#### **Storage Temperature Range**

-40°C ~ +75°C

#### **AC** Impedance

8Ω±15% (@2KHz 1Vrms)

#### **Dimension**

15 x 11 x 4.2 mm

# **IP Rating**

No rating



**Acoustic Product Specification** 

**Product Number: SP-1511S** 



# Release | Revision: B/2018

## **CONTENTS**

This document contains the technical specifications for the dynamic speaker unit.

# Page 1

Speaker Electroacoustic Characteristics

**General Specifications** 

# Page 2

Frequency Measuring Circuit (Receiver Mode)

Typical Frequency Response Curve (Speaker Mode)

**Test Climatic Conditions** 

### Page 3

Reliability Tests

#### Page 4

Heat Shock Test

Temp. Cycle Test

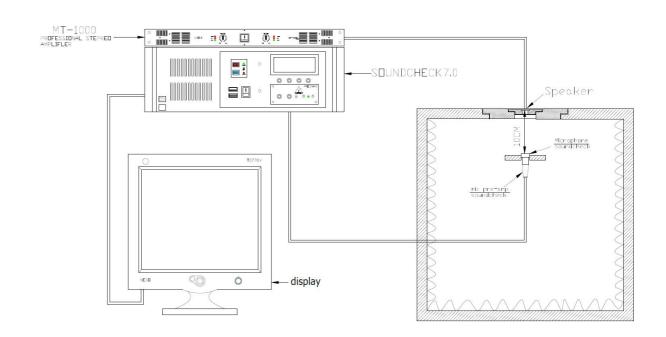
#### Page 5

Dimensions

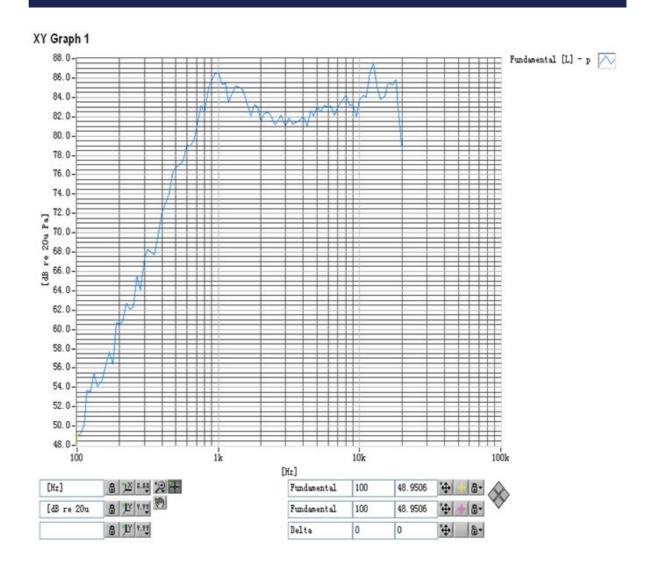
#### Page 6

Packing

# Frequency Measuring Circuit - Receiver Mode (Fig. 1)



# Typical Frequency Response Curve - Speaker Mode (Fig, 2)



# **TEST CLIMATIC CONDITIONS**

## **Standard Test Condition**

**Temperature** 15 ~ 35°C

Relative humidity 45% ~ 85%

Atmospheric pressure 860mbar to 1060mbar



# soberton inc.

# SP DYNAMIC SPEAKER UNIT

**Acoustic Product Specification** 

**Product Number: SP-1511S** 



# Release | Revision: B/2018

#### **CONTENTS**

This document contains the technical specifications for the dynamic speaker unit.

# Page 1

Speaker Electroacoustic Characteristics

**General Specifications** 

# Page 2

Frequency Measuring Circuit (Receiver Mode)

Typical Frequency Response Curve (Speaker Mode)

**Test Climatic Conditions** 

# Page 3

**Reliability Tests** 

# Page 4

Heat Shock Test

Temp. Cycle Test

#### Page 5

Dimensions

#### Page 6

Packing

# **Reliability Tests**

The sound pressure as specified will neither deviate more than ±3dB from the initial value, nor have any significant damage after any of following testing.

#### **High Temperature Test**

**High Temperature** +75±2°C

**Duration** 96 hours

#### **Low Temperature Test**

**Low Temperature** -40±2°C

**Duration** 96 hours

#### Heat Shock Test (See in Fig. 3)

High Temperature +85±2°C

Low Temperature -40±2°C

**Changeover Time** < 15 seconds

**Duration 1** hour

Cycle 32

# **Humidity Test**

Temperature +70±2°C

**Relative Humidity** 90%~95%

**Duration** 48 hours

# **Temperature Cycle Test (See in Fig. 4)**

Temperature -40°C +75°C

**Duration** 45 minutes 45 minutes

**Temperature gradient** 1~3°C/min

Cycle 10

#### **Drop Test**

Mounted with dummy set mass 100 g

Height 1.5 m

Cycle 6 (1 each plain) onto the concrete board

#### Load Test

**Speaker mode:** White noise (EIA filter) for 96 hours @ 0.7W (1CC BOX) (2.37Vrms)

#### **Salt Spray Test**

Temperature +35°C

**Concentration** 5%

**Duration** 24 hours



**Acoustic Product Specification** 

**Product Number: SP-1511S** 



# Release | Revision: B/2018

## **CONTENTS**

This document contains the technical specifications for the dynamic speaker unit.

# Page 1

Speaker Electroacoustic Characteristics

**General Specifications** 

# Page 2

Frequency Measuring Circuit (Receiver Mode)

Typical Frequency Response Curve (Speaker Mode)

**Test Climatic Conditions** 

# Page 3

Reliability Tests

#### Page 4

Heat Shock Test

Temp. Cycle Test

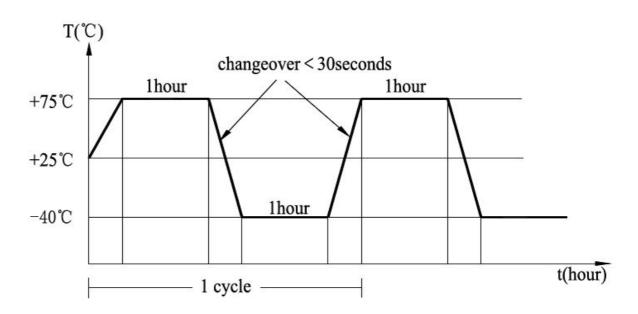
### Page 5

Dimensions

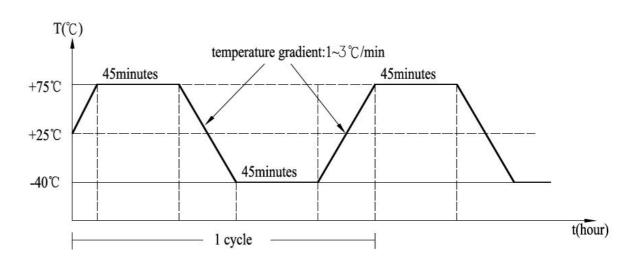
#### Page 6

Packing

# Heat Shock Test (Fig. 3)



# Temp. Cycle Test (Fig. 4)







**Acoustic Product Specification** 

**Product Number: SP-1511S** 



# Release | Revision: B/2018

## **CONTENTS**

This document contains the technical specifications for the dynamic speaker unit.

# Page 1

Speaker Electroacoustic Characteristics

**General Specifications** 

# Page 2

Frequency Measuring Circuit (Receiver Mode)

Typical Frequency Response Curve (Speaker Mode)

**Test Climatic Conditions** 

# Page 3

Reliability Tests

#### Page 4

Heat Shock Test

Temp. Cycle Test

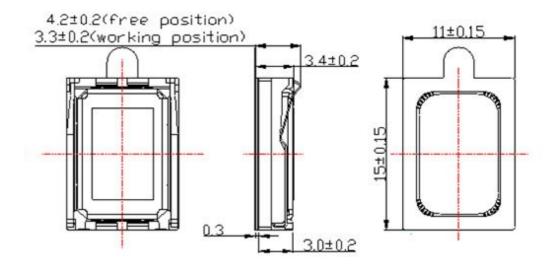
### Page 5

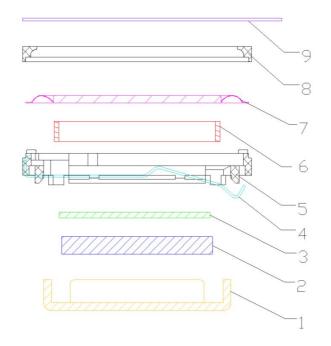
Dimensions

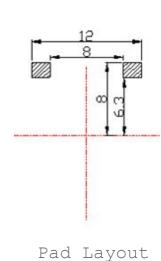
#### Page 6

Packing

Tolerance: ±0.5 (unit: mm)







| No. | Part Name       | Material | Quantity |
|-----|-----------------|----------|----------|
| 1   | Yoke            | Iron     | 1        |
| 2   | Magnet          | Nd Fe B  | 1        |
| 3   | Plate           | Iron     | 1        |
| 4   | Spring Terminal | SUS      | 2        |
| 5   | Frame           | PPA      | 1        |
| 6   | Voice Coil      | Copper   | 1        |
| 7   | Diaphragm       | PEEK     | 1        |
| 8   | Сар             | PPA      | 1        |
| 9   | PAD             | PE       | 1        |



# soberton inc.

# SP DYNAMIC SPEAKER UNIT

**Acoustic Product Specification** 

**Product Number: SP-1511S** 



Release | Revision: B/2018

#### **CONTENTS**

This document contains the technical specifications for the dynamic speaker unit.

# Page 1

Speaker Electroacoustic Characteristics

**General Specifications** 

# Page 2

Frequency Measuring Circuit (Receiver Mode)

Typical Frequency Response Curve (Speaker Mode)

**Test Climatic Conditions** 

# Page 3

Reliability Tests

#### Page 4

Heat Shock Test

Temp. Cycle Test

#### Page 5

Dimensions

#### Page 6

Packing

