SIM/Micro SD Combination

9162-500





- Six position slide-in SIM connector & Push-Push microSD connector
- · Allows two cards to be inserted into the same connector
- Card detect switch on the microSD

APPLICATIONS

- Cellular Phones
- Radios

FEATURES AND BENEFITS

- Space saving connector combination
- Integrates 2 connectors into 1
- · Contact Plating: Gold
- Insulator molded from LCP UL94 V-O
- Low profile 1.50mm to SIM
- 2.70mm connector height

ELECTRICAL

• Current Rating: 0.3 Amp / Contact

Voltage Rating: 15 VAC

ENVIRONMENTAL

• Operating Temperature: -55°C to +70°C

MECHANICAL

- Insulator Material: LCP; UL94 V-O
- Contact Material: Beryllium Copper
- Plating: Gold over Nickel
- Durability: SIM @10,000 Cycles / SD @ 6000 Cycles

HOW TO ORDER







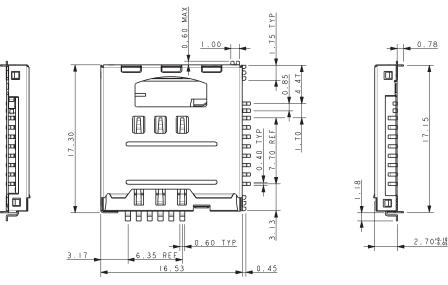


SIM/Micro SD Combination





CONNECTOR DETAILS



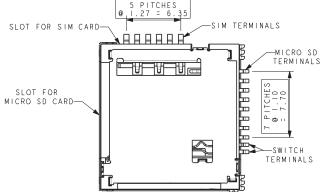


NOTES:

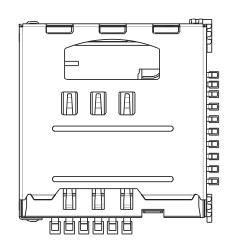
- CONNECTOR CONTAINS SLOTS AT RIGHT ANGLES FOR A SIM CARD AND MICRO SD CARD SEE PAGE 3 FOR FURTHER DETAILS.
- 2. 6 WAY SIM CONNECTOR.
- 3. MICRO SD CONNECTOR HAS SWITCH AND LATCH.
- 4. DIMENSION SHOWN AE REFERENCE DIMENSIONS.
- 5. MATERIALS: CONTACTS: GOLD PLATED BERYLLIUM COPPER, INSULATOR: LCP, UL94 V-O, COLOR BLACK. SHELL: NICKEL PLATED STAINLESS STEEL. OTHER PARTS: STAINLESS STEEL.
- 6. FURTHER DETAILS REFER TO ELCO SPEC 201-01-113.

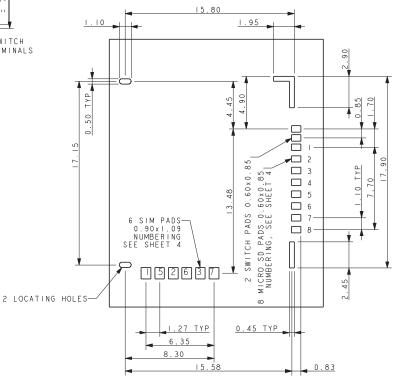
PCB

7. DETAILS FO PIN FUNCTIONS REFER TO PAGE 3.



CONNECTOR ON PCB



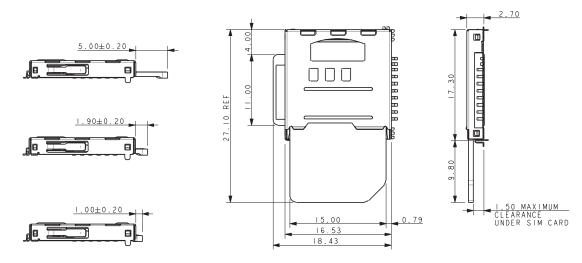


SIM/Micro SD Combination



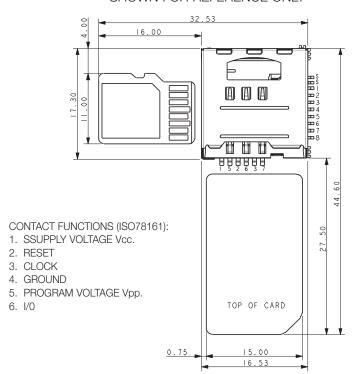


PCB SPACE USED BY CONNECTOR CARDS FULLY INSERTED



CARDS EXTRACTED

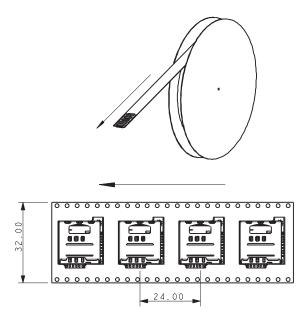
SHOWN FOR REFERENCE ONLY



MICRO SD FUNCTIONS:

- S. SWITCH
- S. SWITCH
- 1. DAT2
- 2. CD/DAT3
- CMD
 Vdd
- 5. CLOCK
- 6. Vss
- 7. DAT0
- 8. DAT1

PACKING DETAILS



NOTES:

- 1. PACKING IN TAPE AND REEL, 700 PER REEL.
- 2. REEL SIZE 330MM DIAMETER.



Mouser Electronics

Authorized Distributor

Click to View Pricing, Inventory, Delivery & Lifecycle Information:

AVX:

009162006501150