

### SPRING-LOADED CONNECTORS

2.54 mm GRID / SINGLE ROW / DOUBLE ROW / SURFACE MOUNT

WWW.PRECIDIP.COM TEL +41 32 421 04 00 SALES@PRECIDIP.COM

Connectors with spring-loaded contacts (SLC), surface mount.

#### TECHNICAL SPECIFICATIONS (FOR GENERAL SPECS, SEE PAGE 31)

INSULATOR Black glass filled polyester PCT-GF30-FR

UL 94V-0 FLAMMABILITY

PISTON

AND BARREL Brass CuZn36Pb3 (C36000)

	8PM131	8PM219	8PM260
SPRING	Music wire	Stainless steel X12	Stainless steel X12
	DIN 17723,	CrNi177,	CrNi177,
	gold plated	DIN 17224	DIN 17224
MAX. STROKE	1.5 mm	1 mm	1.5 mm
FORCES	0.2 N initial	0.25 N initial	0.25 N initial
	0.9 N at ½ stroke	0.95 N at ½ stroke	0.6 N at 1/2 stroke

MECHANICAL LIFE

50'000 cycles 50'000 cycles 100'000 cycles

OPERATING CURRENT Max. 3 A Max. 3 A Max. 3 A  $10 \text{ m}\Omega$  $15\,\text{m}\Omega$ CONTACT  $10 \text{ m}\Omega$ (static measurement, halfway position) RESISTANCE

COPLANARITY

SMD TERMINATIONS Max 0.1 mm (measured on 25 mm long connectors)



Other plating on request (see page 178 for plating specs). NN number of poles. Replace NN with the requested number of poles, e.g. 8PM-11-00NN-02-131 with 5 pins becomes 8PM-11-0005-02-131.

#### ORDERING INFORMATION ROHS COMPLIANT PARTS

PLATING CODE BARREL PISTON 0.25 µm gold 0.25 µm gold 0.5 µm gold 0.5 µm gold

#### 8PM-11-00**NN**-02-260

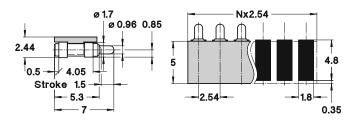
Parallel surface mount SLC connector for pick & place automatic assembly

AVAILABILITY FROM 2 to 10 contacts

(standard number of contacts: 10)



T & R Packaging



#### 8PM-11-00**NN**-02-131

Parallel surface mount SLC connector for pick & place automatic assembly

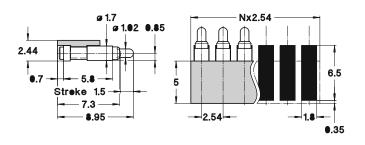
AVAILABILITY FROM

2 to 10 contacts

(standard number of contacts: 10)



T & R Packaging

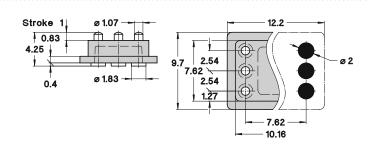


#### 8PM-SS-0006-02-219

SLC connector for chipcards with contacting pads acc. to ISO 7816 Standard number of contacts: 6



T & R Packaging





## **GENERAL INFORMATION**

WWW.PRECIDIP.COM TEL +41 32 421 04 00 SALES@PRECIDIP.COM

# PART NUMBERS AND PRODUCT IDENTIFICATION

PRECI-DIP products are all identified with a unique part number. These numbers are built with up to 5 groups of digits separated by dashes. Each of these groups has its own signification, making it possible to identify the major characteristics of the product from the part number.

Please find below a brief explanation of PRECI-DIP identification codes for connectors and sockets:



- 87

- 014

- 10

001101

PRODUCT FAMILY

PLATING CODE

NUMBER OF PINS

SPECIFIC INFORMATIONS

#### PRODUCT FAMILY

• 81 x, 8Px Spring-loaded connectors

1 xx, 2 xx3 xx, 4 xx, 8 xxDIL socketsPCB connectors

• 5 xx BGA, PGA and PLCC sockets

• 6 xx, 7 xx Carriers

• 9 xx Circular connectors, TO sockets

#### **PLATING CODE**

The standard plating codes are listed and specified in the catalog section Contacts under General technical specifications at page 178.

Tin-plated PRECI-DIP products had to be changed to become RoHS compliant and have received a new part number to allow clear identification. Tin-lead plating was replaced by pure tin plating and the old plating code 9x was replaced by 8x.

#### **NUMBER OF PINS**

These figures indicate always the total number of contacts of the product.

#### SPECIFIC INFORMATIONS

The last two groups of digits can have different significations depending on the product family:

• Type of terminations (PCB connectors):

Straight solder pinRight angle solder pin

30 and 40 SMD 5x Wire-wrap

6x Solderless press fit

• Type of clip (DIL sockets):

00 no clip 4x 4 finger 31 3 finger 6x 6 finger

Packaging versions:

003101 for box or tube packaging 003191 for Tape and Reel packaging

#### **EXAMPLES**

114-87-628-41-134191: DIL socket, 28 pins, 4 finger clip, tape and reel packaging 803-87-014-10-003101: PCB connectors, 14 pins, with straight solder pins, box packaging

# ROHS-COMPLIANT PLATING

All products displayed in this catalog are compliant with the European Directive 2002/95/EC on the restriction of the use of certain hazardous substances in electrical and electronic equipment (RoHS).

Please note that standard PRECI-DIP RoHS-compliant parts are additionally identified with a green dot on the packaging.

# **Mouser Electronics**

**Authorized Distributor** 

Click to View Pricing, Inventory, Delivery & Lifecycle Information:

## Preci-dip:

<u>8PM-11-0008-02-260</u> <u>8PM-11-0008-02-131191</u> <u>8PM-11-0003-02-260</u> <u>8PM-11-0007-02-260</u> <u>8PM-SS-0006-02-219</u> <u>8PM-11-0002-02-131191</u> <u>8PM-11-0006-02-260</u> <u>8PM-11-0005-02-260</u> <u>8PM-11-0004-02-260</u> <u>8PM-11-0002-02-260</u>