


LSP05GI Module Series





Description

Littelfuse's LSP05GI thermally protected Surge Protective Device is a self-protected device specially designed to be used in outdoor and commercial LED lighting fixtures for transient overvoltage protection. It has been developed with Littelfuse's thermally protected varistor technology. Its built-in thermal disconnect function provides additional protection to prevent catastrophic failure and fire hazard even under extreme circumstances of varistor end-of-life or sustaining over voltage conditions.

The LSP05GI features a built-in LED indicator that notifies when replacement of the module is needed.

Agency Approvals

Agency	Standard	Agency File Number		
c 'RL ° us	UL 1449+	E320116		
IECKE Stand	IEC 61643-11++	NL-40819		
KEMA	EN 61643-11++	3177948.01		

^{+ =} For 120V, 240V and 277V

Features

- Build-in LED Indication, saves maintenance time by identifying replacement need
- Thermally Protected
- Suitable for use in luminaire with Class I or Class II insulation*
- 10kA Maximum Discharge Current (I_{max}), 8/20µs
- Meets ANSI C82.77-5-2015: Location C Medium
- Meets ANSI C136.2-2015: Enhanced Level
- Meets IEEE C62.41.2: Location Category C Low
- Meets US Dept. of Energy MSSSLC Model Spec.
- High line-to-earth/ground resistance
- IP66: Dust-tight and water resistant
- Parallel or Series connected options
- UL 1449 and IEC 61643-11/EN 61643-11 recognized*

Additional Information







Resources



Samples

Applications

- Outdoor and Commercial LED Lighting
- Roadway lighting
- Traffic lighting
- Digital signage
- Wall wash lighting
- Parking garage lighting
- Flood lighting
- Tunnel lighting
- Street lighting

^{++ =} For 240V and 277V

See 'Part Numbering System' for exact details of voltages available for Class I and Class II installations, and 'Device Ratings and Specifications' table for voltage specific approvals.

Absolute Maximum Ratings

• For ratings of individual members of a series, see Device Ratings and Specifications chart

	LSP05GI Series	Units
Continuous:		
Steady State Applied Voltage:		
Max AC Voltage Range (V _{MIACIRMS})	150 to 510	V
Continuous Current	3.5	А
Transient:		
Maximum Discharge Current, 8/20μs Waveform (I _{max})	10,000	A
Nominal Discharge Current, 8/20μs Waveform (I _n)	5,000	А
Operating Ambient Temperature Range (T _A)	-40 to +85	°C
Storage Temperature Range (T _{STG})	-40 to +85	°C
Isolation Voltage Capability (When the thermal disconnect opens)	600	V
Insulation Resistance	>1,000	ΜΩ

CAUTION: Stresses above those listed in 'Absolute Maximum Ratings' may cause permanent damage to the device. This is a stress only rating and operation of the device at these or any other conditions above those indicated in the operational sections of this specification is not implied.

LSP05GI Series Device Ratings and Specifications

	Operating		Maximum	Nominal Discharge		5	Safety Compliance	
Part Number	Voltage (VAC)	Voltage (VAC) Current 2 Current 3 (VAC)			U _₽ ⁵ (V)	IEC/EN 61643-11	UL1449	
LSP05GI120*	120	150	10,000	5,000	L-N:650 L-G:1280 N-G:1230	-	_	X
LSP05GI240*	240	275	10,000	5,000	L-N:1080 L-G:1230 N-G:1340	L-N: 1300 L-G/PE: 2400 N-G/PE: 2200	X	Х
LSP05GI277*	277	320	10,000	5,000	L-N: 1260 L-G: 1260 N-G:1300	L-N: 1400 L-G/PE: 2400 N-G/PE: 2200	X	Х
LSP05GI347*	347	420	10,000	5,000	L-N: 1530 L-G: 1550 N-G: 1410	-	-	
LSP05GI480*	480	510	10,000	5,000	L-N: 1800 L-G: 1900 N-G: 1410	-	-	
LSP05GI120*H [†]	120	150	10,000	5,000	L-N: 650 L-G: 3150 N-G: 3210	-	-	Х
LSP05GI240*H [†]	240	275	10,000	5,000	L-N: 1080 L-G: 3170 N-G: 3430		-	X
LSP05GI277*H [†]	277	320	10,000	5,000	L-N: 1260 L-G: 3160 N-G: 3310		-	Х
LSP05GI480*H [†]	480	510	10,000	5,000	L-N: 1800 L-G: 3090 N-G: 3090		-	

^{* =} S or P

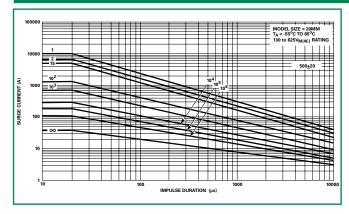
Glossary

- $1.\ MCOV/U_c: Maximum\ Continuous\ Operating\ Voltage\ -\ maximum\ r.m.s.\ voltage\ that\ could\ be\ continuously\ applied\ to\ the\ SPD.$
- 2. Maximum Discharge Current Imax (A): The maximum discharge current is a measure of the SPDs maximum capability; single impulse of discharge current uses the 8/20µs current waveform. All Devices pass maximum discharge current with possible, safe opening of thermal disconnect.
- 3. Nominal Discharge Current In (A): The nominal discharge current is a measure of the SPDs endurance capability; 15 impulses of discharge current uses the 8/20µs current waveform.
- 4. MLV: UL1449 Measured limiting voltage; the highest value of residual voltage measurements during the application of impulses of 8/20µs nominal discharge current (In); an average voltage value of 15 impulses.
- 5. Up: IEC 61643-11 Voltage protection level; the highest value of residual voltage measurements during the application of impulses of 8/20µs nominal discharge current (In); a rounding voltage value of maximum measurement.

^{† =} Module with 'H' designation features 1500Vac Hi-Pot withstand capability in common mode (L-G and N-G).

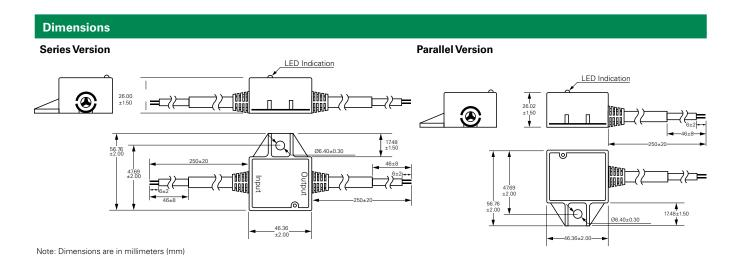
Specification	Value		Condition
	240V	277V	
Temporary Overvoltage (V) TOV UT @ $t_T = 5 \text{ s}$	337	403	LV System Fault for TN Power Grid
Temporary Overvoltage (V) TOV UT $@$ $t_T = 120 \text{ min}$	442	529	LV System Fault for TN Power Grid
Power grids	TN	TN	
Backup fuse (A)	16	20	Maximum gG Fuse
End of life indication	Yes	Yes	Optical Light ON: SPD is functional Light OFF: SPD has reached end-of-life
Max earth leakage current at Uc (μA)	50	50	
IEC 61643-11 Test Classification	Test Class II and III	Test Class II and III	
EN 61643-11 Type Classification	Type 2 and 3	Type 2 and 3	
UL 1449 Type	4CA	4CA	

Repetitive Surge Capability

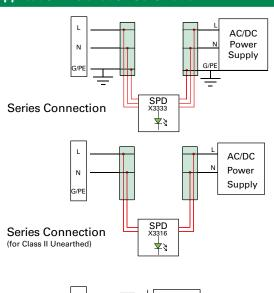


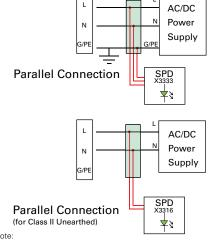
Pulse Rating (8x20µSec)			
Strikes	Surge		
1	10,000A		
2	7,000A		
15	5,000A		
100	1,500A		
1,000	700A		

LSP05GI Series Wire Specification						
Part Number Extension	Length	Diameter	Double Insulation	Installation Class	Color	
X3333	250mm ± 20mm	1mm²	Yes	I	L - Brown N - Blue G/PE - Green with Yellow stripe	
X3316	250mm ± 20mm	1mm²	Yes	II	L - Brown N - Blue	
None	250mm ± 20mm	16AWG	Yes	-	L - Black N- White G- Green	



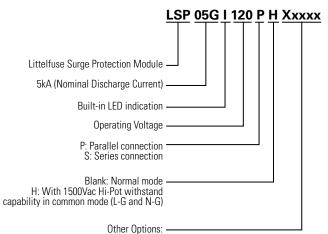
Application/Installation Schematic





Green LED light on: SPD is good Green LED light off: SPD needs replacement

Part Numbering System



X333: with GND wire connection, available for 240Vac and 277Vac rating with CE Marking for Class I earthed luminaire installation Wire Color: Line: Brown, Neutral: Blue, Ground/PE: Green with yellow stripe

X3316: without GND wire connection, available for 240Vac and 277Vac rating with CE Marking for Class II unearthed luminaire installation Wire Color: Line: Brown, Neutral: Blue

Mouser Electronics

Authorized Distributor

Click to View Pricing, Inventory, Delivery & Lifecycle Information:

Littelfuse:

LSP05GI277P LSP05GI347P LSP05GI480P LSP05GI240PX3316 LSP05GI120S LSP05GI120SH LSP05GI240S LSP05GI240SX3333 LSP05GI240P LSP05GI240SH LSP05GI347S LSP05GI480PH LSP05GI277SH LSP05GI277S LSP05GI277PH LSP05GI480SH LSP05GI480S LSP05GI120PH LSP05GI277PX3333 LSP05GI277PX3316 LSP05GI277SX3316 LSP05GI240PH LSP05GI277SX3333 LSP05GI240PX3333 LSP05GI240SX3316 LSP05GI240SX3333 LSP05GI240PX3333 LSP05GI240PX3333 LSP05GI240PX3333 LSP05GI240PX3333 LSP05GI240PX3333