

Model 403




Surface Mount Quartz Crystal

FEATURES

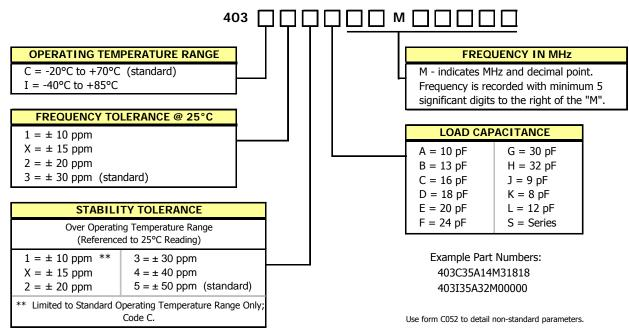
- Standard 3.2x2.5mm Surface Mount Footprint
- Stable Frequency Over Temperature and Drive Level
- Frequency Range 12 50 MHz
- Frequency Tolerance, ±30 ppm Standard $(\pm 10 \text{ ppm}, \pm 15 \text{ ppm} \text{ and } \pm 20 \text{ ppm} \text{ available})$
- Frequency Stability, ±50 ppm Standard $(\pm 10, \pm 15, \pm 20, \pm 30 \text{ and } \pm 40 \text{ ppm available})$
- Operating Temperature to -40°C to +85°C
- Tape & Reel Packaging, EIA-481-2 Compliant
- RoHS/Green Compliant (6/6)

DESCRIPTION

The Model 403 is a ceramic packaged Crystal offering reduced size, ideal for high-density circuit board applications. The Model 403 offers reliable precision and excellent shock performance in wireless telecommunication devices.



ORDERING INFORMATION



Not all performance combinations and frequencies may be available. Contact your local CTS Representative or CTS Customer Service for availability.

Document No. 008-0288-0

Page 1 - 3

Rev. F • • • www.ctscorp.com • • •



ELECTRICAL CHARACTERISTICS

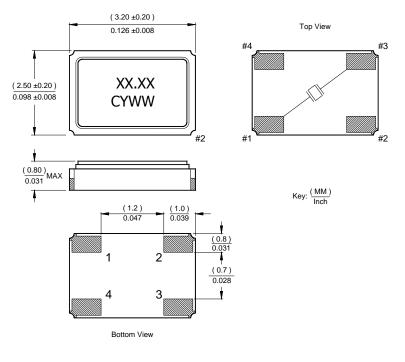
| | PARAMETER | VALUE | |
|-----------------------|---|--|--|
| Electrical Parameters | Operating Mode | Fundamental | |
| | Crystal Cut | AT-Cut | |
| | Frequency Range | 12.0 MHz to 50.0 MHz | |
| | Frequency Tolerance @ 25°C | ± 30 ppm Standard | |
| | | $(\pm 10 \text{ ppm}, \pm 15 \text{ ppm and } \pm 20 \text{ ppm Available})$ | |
| | Frequency Stability Tolerance | ± 50 ppm Standard | |
| | (Operating Temperature Range, Referenced to 25°C Reading) | (\pm 10 ppm, \pm 15 ppm, \pm 20 ppm, \pm 30 ppm and \pm 40 ppm Available) | |
| | Operating Temperature Range | -20°C to +70°C Standard | |
| | | (-40°C to +85°C Available) | |
| | Aging | ± 3 ppm/year Maximum | |
| | Storage Temperature Range | -55°C to +125°C | |
| | Equivalent Series Resistance | See ESR Table | |
| | Load Capacitance or Resonance Mode | See Ordering Information | |
| | Shunt Capacitance (C_0) | 5.0 pF Maximum | |
| | | (3.0 pF Typical) | |
| | Drive Level | 10 μW Typical, 100 μW Maximum | |
| | Reflow Condition, per JEDEC J-STD-020 | +255°C ± 5°C, 10 Seconds Maximum | |

EQUIVALENT SERIES RESISTANCE TABLE

| FREQUENCY RANGE | MODE of OSCILLATION | ESR Maximum |
|------------------------|---------------------|-------------|
| 12.00 MHz - 13.999 MHz | Fundamental | 150 Ohms |
| 14.00 MHz - 15.999 MHz | Fundamental | 100 Ohms |
| 16.00 MHz - 19.999 MHz | Fundamental | 80 Ohms |
| 20.00 MHz - 50.00 MHz | Fundamental | 60 Ohms |

MECHANICAL SPECIFICATIONS

PACKAGE DRAWING



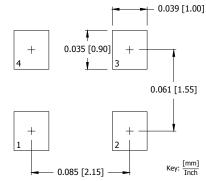
MARKING INFORMATION

- 1. XX.XX Frequency marked with 2 significant digits after the decimal.
- 2. C CTS and Pin 1 identifier.
- YWW Date Code, Y Last Digit of Year, WW – Week.
- 4. Complete CTS part number, frequency value and date code information must appear on reel and box labels.

NOTES

- 1. Termination pads (e4), barrier-plating is nickel (Ni) with gold (Au) flash plate.
- 2. Terminations #2, #4 and the metal lid are connected internally. End user may connect these pins to circuit ground.

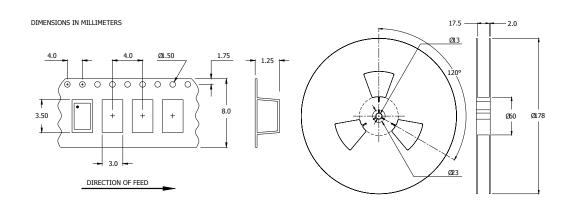
SUGGESTED SOLDER PAD GEOMETRY



Document No. 008-0288-0



TAPE AND REEL INFORMATION



Device quantity is 3,000 pieces minimum per 178mm reel.

ENVIRONMENTAL SPECIFICATIONS

| Temperature Cycle: | 400 cycles from -55° C to $+125^{\circ}$ C, 10 minute dwell at each temperature, 1 minute transfer time between temperatures. |
|----------------------------------|--|
| Mechanical Shock: | 1,500g's, 0.5mS duration, $\frac{1}{2}$ sinewave, 3 shocks each direction along 3 mutually perpendicular planes (18 total shocks). |
| Sinusoidal Vibration: | 0.06 inches double amplitude, 10 to 55 Hz and 20g's, 55 to 2,000 Hz, 3 cycles each in 3 mutually perpendicular planes (9 times total). |
| Gross Leak: | No leak shall appear while immersed in an FC40 or equivalent liquid at +125°C for 20 seconds. |
| Fine Leak: | Mass spectrometer leak rates less than 2×10^{-8} ATM cc/sec air equivalent. |
| Resistance to Solder Heat: | Product must survive 3 reflows of +260°C peak, 10 seconds maximum. |
| High Temperature Operating Bias: | 2,000 hours at +125°C, disregarding frequency shift. |
| Frequency Aging: | 1,000 hours at +85°C, maximum ±5 ppm shift. |
| Insulation Resistance: | 500M Ohms @ $100V_{DC} \pm 15V_{DC}$. |
| Moisture Sensitivity Level: | Level 1 per JEDEC J-STD-020. |

QUALITY AND RELIABILITY

Quality systems meet or exceed the requirements of ISO 9000:2000 standards.

Mouser Electronics

Authorized Distributor

Click to View Pricing, Inventory, Delivery & Lifecycle Information:

CTS: 403CXXK12M00000