# **KEVE**a YAGEO company

# FLLE2 - S, Single Phase General Purpose Chassis Mount Filters

#### **Overview**

The FLLE2-S is a general purpose, single phase filter series with high/very high attenuation. They have a chassis mount for fast mounting and a metal case filled with self-extinguishing resin. Fast-on or screw terminals, and options with flexible wire connections are available. In addition, medical versions are available without Y-capacitors for no leakage current.

## **Applications**

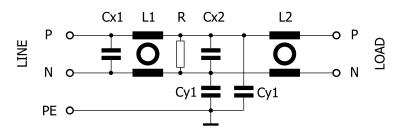
Typical applications include industrial power supplies, office and business equipment, tele- and datacom equipment, household and consumer goods, and medical equipment.



## **Technical Specifications**

Item	Parameters/ Characteristics			
Rated Voltage	300 VAC/VDC			
Rated Frequency	50 - 60 Hz			
Rated Current	1 - 32 A			
Rated Temperature	40°C			
Temperature Range	-25°C to 100°C			
Climate Category	25/100/21			
Voltage Test	$P \rightarrow N 1,300 VDC$ $P/N \rightarrow E 2,250 VDC$			

## **Typical Electrical Schematic**





## **Technical Specifications cont.**

Part Number	Rated Current at 40°C (A)	Leakage Current* (mA)	C <sub>χ</sub> 1 (μF)	R (ΜΩ)	L1 (mH)	C <sub>Y</sub> 1 (nF)	C <sub>x</sub> 2 (µF)	L2 (mH)
FLLE2001AS(1)(2)	1	0.37	0.33	0.68	22	4.7	0.33	22
FLLE2003AS(1)(2)	3	0.37	0.47	0.47	14	4.7	0.47	14
FLLE2006AS(1)(2)	6	0.37	1	0.22	8	4.7	1	8
FLLE2010AS(1)(2)	10	0.37	1	0.22	5	4.7	1	5
FLLE2013AS(1)(2)	13	0.37	1	0.22	4	4.7	1	4
FLLE2016AS(1)(2)	16	0.37	1	0.22	4	4.7	1	4
FLLE2020AS(1)(2)	20	0.37	2.2	0.15	2	4.7	2.2	2
FLLE2025AS(1)(2)	25	0.37	2.2	0.15	2	4.7	2.2	2
FLLE2032AS(1)(2)	32	0.37	2.2	0.15	1.3	4.7	2.2	1.3

<sup>(1)</sup> D = Standard, M = Medical

## **Approvals**

Standard	Certification Body	File Number
IEC/EN 60939-3	UL-Demko	E490803
ANSI/UL 60939-3-2017	UL	E490803
CAN/CSA C22.2 No. 8-13	UL	E490803

## **Environmental Compliance**

KEMET EMI filters are RoHS Compliant.

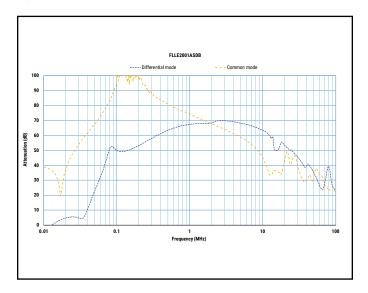


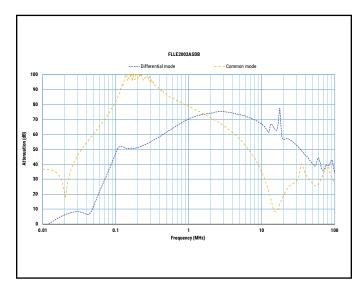
<sup>(2)</sup> B = Fast-on (1-16A), I = Threaded (20-32A), D = Wire (1-32A)

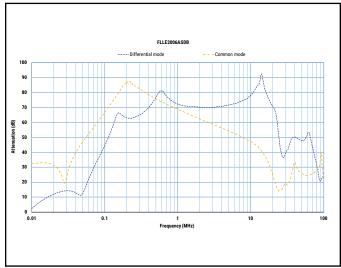
<sup>\*</sup> Leakage current at 250 VAC/50 Hz according to IEC60939-3. Medical version without  $C_v$ -capacitors, no leakage current.

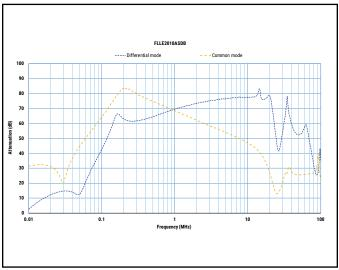


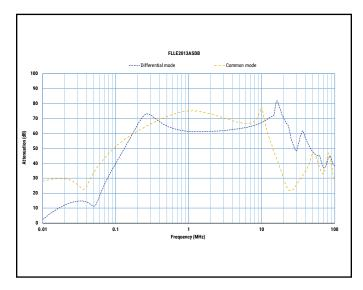
## **Typical Insertion Loss**





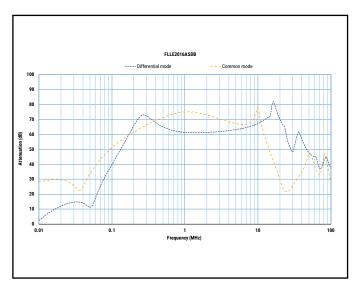


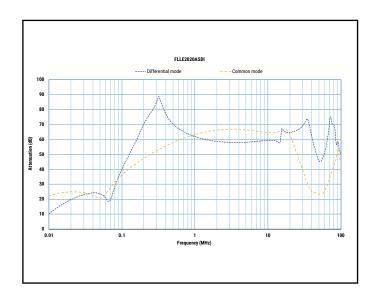


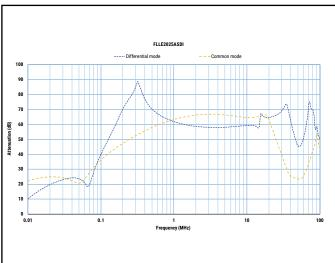


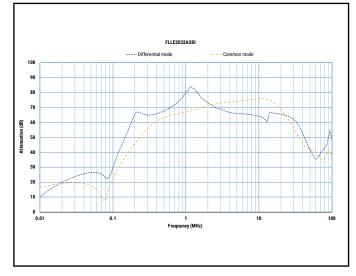


## **Typical Insertion Loss cont.**



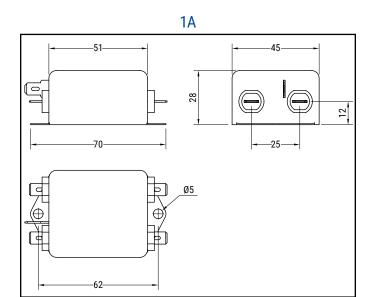


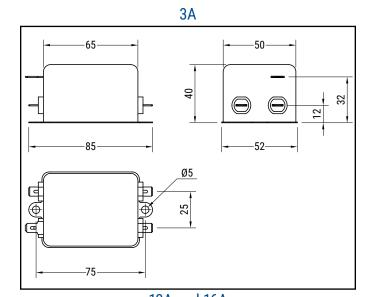




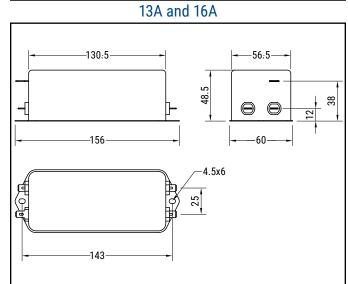


#### **Mechanical Dimensions - Millimeters**





6A and 10A



Part Number	L (mm)	W (mm)	H (mm)	Weight (g)	Fast-on Terminal	Threaded Terminal	Flexible Wire (mm²)
FLLE2001AS(1)(2)	51	45	28	130	6.3 x 0.8		0.75
FLLE2003AS(1)(2)	65	50	40	280	6.3 x 0.8		0.75
FLLE2006AS(1)(2)	91	51	45	410	6.3 x 0.8		1.5
FLLE2010AS(1)(2)	91	51	45	410	6.3 x 0.8		1.5
FLLE2013AS(1)(2)	130.5	56.5	48.5	690	6.3 x 0.8		1.5
FLLE2016AS(1)(2)	130.5	56.5	48.5	690	6.3 x 0.8		2.5

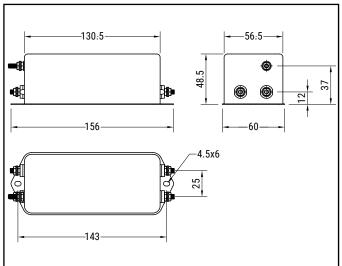
<sup>(1)</sup> D = Standard, M = Medical

<sup>(2)</sup> B = Fast-on (1-16A), I = Threaded (20-32A), D = Wire (1-32A)



## **Mechanical Dimensions - Millimeters cont.**

#### 20A, 25A, and 32A



Part Number	L (mm)	W (mm)	H (mm)	Weight (g)	Fast-on Terminal	Threaded Terminal	Flexible Wire (mm²)
FLLE2020AS(1)(2)	130.5	56.5	48.5	720		M4 x 0.7	2.5
FLLE2025AS(1)(2)	130.5	56.5	48.5	720		M4 x 0.7	2.5
FLLE2032AS(1)(2)	130.5	56.5	48.5	800		M4 x 0.7	4

<sup>(1)</sup> D = Standard, M = Medical

<sup>(2)</sup> B = Fast-on (1-16A), I = Threaded (20-32A), D = Wire (1-32A)



#### **KEMET Electronics Corporation Sales Offices**

For a complete list of our global sales offices, please visit www.kemet.com/sales.

#### **Disclaimer**

All product specifications, statements, information and data (collectively, the "Information") in this datasheet are subject to change. The customer is responsible for checking and verifying the extent to which the Information contained in this publication is applicable to an order at the time the order is placed. All Information given herein is believed to be accurate and reliable, but it is presented without guarantee, warranty, or responsibility of any kind, expressed or implied.

Statements of suitability for certain applications are based on KEMET Electronics Corporation's ("KEMET") knowledge of typical operating conditions for such applications, but are not intended to constitute – and KEMET specifically disclaims – any warranty concerning suitability for a specific customer application or use. The Information is intended for use only by customers who have the requisite experience and capability to determine the correct products for their application. Any technical advice inferred from this Information or otherwise provided by KEMET with reference to the use of KEMET's products is given gratis, and KEMET assumes no obligation or liability for the advice given or results obtained.

Although KEMET designs and manufactures its products to the most stringent quality and safety standards, given the current state of the art, isolated component failures may still occur. Accordingly, customer applications which require a high degree of reliability or safety should employ suitable designs or other safeguards (such as installation of protective circuitry or redundancies) in order to ensure that the failure of an electrical component does not result in a risk of personal injury or property damage.

Although all product-related warnings, cautions and notes must be observed, the customer should not assume that all safety measures are indicted or that other measures may not be required.

## **Mouser Electronics**

**Authorized Distributor** 

Click to View Pricing, Inventory, Delivery & Lifecycle Information:

## **KEMET**:

FLLE2001ASDB FLLE2003ASDB FLLE2032ASDI FLLE2020ASDI FLLE2025ASDI FLLE2016ASDB FLLE2010ASDB FLLE2013ASDB FLLE2006ASDB