Surge Protection Module

LED Lighting Surge Protection Module > LSP05

Description

LSP05 Module Series





Davisa is

The Littelfuse LSP05 thermally protected Surge Protective Device is a self-protected device which is specially designed to be used in outdoor and commercial LED lighting fixtures for transient overvoltage protection. It is constructed with Littelfuse thermally protected varistor technology. Its built-in thermal disconnect function provides additional protection to prevent catastrophic failure and fire hazard even under the extreme circumstances of varistor end-of-life or sustaining over voltage conditions. The LSP05 facilitates customer's product compliance to IEEE C62.41.2 Location Category C Low and US Dept of Energy MSSLC Model Spec.

Agency Approvals

Agency	Standard	Agency File Number		
c FL °us	UL1449	E320116		

Applications

- Outdoor and Commercial LED Lighting
- Roadway lighting
- Traffic lighting
- · Digital signage
- Wash wall lighting
- · Parking garage/lot lighting
- Flood lighting
- Tunnel lighting
- Street lighting

Features

- Maximum Discharge Current, 10kA, 8/20us
- Meets ANSI C82.77-5-2015: Location Category CM, 10kV/5kA, 1.2/50µS-8/20µS Combination Wave.
- Meets IEEE C62.41.2: Location Category CLow, 6kV/3kA, 1.2/50µS-8/20µS Combination Wave.
- Meets US Dept. of Energy MSSLC Model Spec.
- Parallel connected SPD device
- Thermally protected Varistor technology
- IP66 Water-proof and Dust-proof
- Indication wire lead options for Parallel

connected modules
UL 1449 Type 4
Component Assembly

- Recognition (Type 4CA)

 IEC61643-11 Class II/
 EN61643-11 Type
 2 Compliant¹
- Compact form factor (48x48x30mm) with mounting tabs
- 240Vac and 277Vac voltage ratings are available for Class I and Class II installation based on IEC luminaire protection classes
- CE Meets the requirements of Low Voltage and RoHS European Directives.

Additional Information







Resources



Samples

Notes:

Self-declared compliance

Absolute Maximum Ratings

• For ratings of individual members of a series, see Device Ratings and Specifications chart

	LSP05 Series	Units
Continous		
Steady State Applied Voltage:		
Max AC Voltage Range (V _{M(ACIRMS})	150 to 510	V
Transient		
Maximum Discharge Current 8/20µs Waveform (Imax)	10,000	А
Nominal Discharge Current 8/20µs Waveform (In)	5,000	А
Operating Ambient Temperature Range (T _A)	-45 to +85	°C
Storage Temperature Range (T _{STG})	-45 to +125	°C
Isolation Voltage Capability (When the thermal disconnect opens)	600	V
Insulation Resistance	>1,000	ΜΩ

CAUTION: Stresses above those listed in "Absolute Maximum Ratings" may cause permanent damage to the device. This is a stress only rating and operation of the device at these or any other conditions above those indicated in the operational sections of this specification is not implied.

Surge Protection Module

LSP05 Series Device Ratings & Specifications

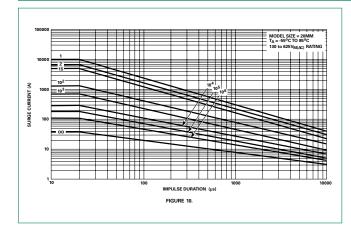
Part Number ⁷	Operating Voltage (VAC)	MCOV/Uc (VAC)⁵	Maximum Discharge Current (Imax)(A) ²	Nominal Discharge Current (In)(A)¹	MLV (V)³	Up (V)⁴	Safety Compliance	
							IEC/EN 61643-116	UL1449
LSP05120*	120	150	10,000	5,000	L-N:680 L-G:680 N-G:630	800		X
LSP05240*	240	275	10,000	5,000	L-N:1070 L-G:1050 N-G:1020	1200	X	Х
LSP05277*	277	320	10,000	5,000	L-N:1260 L-G:1280 N-G:1220	1400	X	X
LSP05347*	347	420	10,000	5,000	L-N:1590 L-G:1590 N-G:1570	1700		Х
LSP05480*	480	510	10,000	5,000	L-N:1780 L-G:1800 N-G:1740	1900		Х
LSP05240LL*	L-L:240	L-L:275	10,000	5,000	L-L:1070	L-L:1200		X
	L-N/G:120	L-N/G:150			L-N/G:680	L-N/G:800		X
LSP05480LL* -	L-L:480	L-L:510	10,000	E 000	L-L:1780	L-L:1900		X
	L-N/G:277	L-N/G:320	10,000	5,000	L-N/G:1280	L-N/G:1400		X

- 1. Nominal Discharge Current (In)(A): The nominal discharge current is a measure of the SPDs endurance capability; 15 impulses of discharge current uses the 8/20us current waveform.

 2. Maximum Discharge Current (Imax)(A): The maximum discharge current is a measure of the SPDs maximum capability; single impulse of discharge current uses the 8/20us current waveform.

 3. MLV UL1449 Measured limiting voltage; the highest value of residual voltage measurements during the application of impulses of 8/20us nominal discharge current (In); an average voltage value of 15 impulses
- 4. Up IEC 61643-11 Voltage protection level; the highest value of residual voltage measurements during the application of impulses of 8/20us nominal discharge current (ln); a rounding voltage value of maximum measurement. 5. MCOV/UC: Maximum Continuous Operating Voltage maximum r.m.s. voltage that could be continuously applied to the SPD.
- Part Numbers LSP05xxxPM Only.
- 7. * = P or PM
- 8. Repetitive Surge Withstanding: 15 strikes at 5,000A (8/20us) with steady MLV/Up.

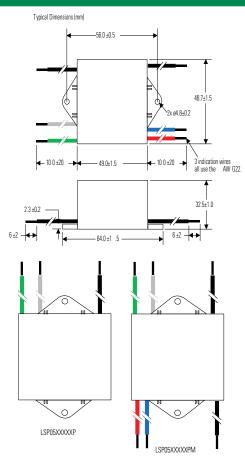
Figure 1. Repetitive Surge Capability for LSP05



Pulse Rating (8x20µSec)				
Strikes	Surge			
1	10,000A			
2	7,000A			
15	5,000A			
100	1,500A			
1,000	700A			

Surge Protection Module


Dimensions



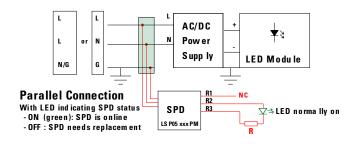
Notes:

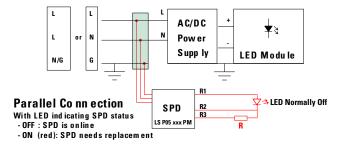
- Black: Line; White: Neutral; Green: Ground (P/N with suffix X3333/X3316: Brown: Line; Blue: Neutral; Green-Yellow stripe: Ground)
- 2. Black: R1; Red: R2; Blue: R3
- 3. Wire Gauge: AWG16 wire Line in, AWG22 Wire for indication; Wire Length: 100mm or customized

Part Numbering System



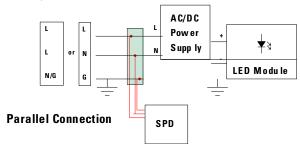
Application/Installation Schematic

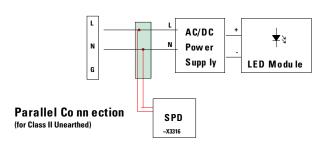




Notes

- 1. LED indicator and associated circuitry are not included in the module.
- 2. R1 must be capped off by wire nut when not connected (NC).
- 3. R1 and R2 are AC line voltage (hot); R3 is AC neutral voltage.
- 4. R2 voltage is cut off when SPD needs replacement.
- R is current limiting resistor; it resistance/wattage is determined by AC line voltage and desired current driving LED. Example: AC line voltage 240V, LED: 1.6mA, resistor: 150Kohm/0.5W.





Disclaimer Notice - Information furnished is believed to be accurate and reliable. However, users should independently evaluate the suitability of and test each product selected for their own applications. Littelfuse products are not designed for, and may not be used in, all applications. Read complete Disclaimer Notice at http://www.littelfuse.com/disclaimer-electronics.

Mouser Electronics

Authorized Distributor

Click to View Pricing, Inventory, Delivery & Lifecycle Information:

Littelfuse:

<u>LSP05120PM LSP05240P LSP05240PM LSP05347P LSP05480LLPM LSP05240LLP LSP05480P LSP05277PM LSP05480LLP LSP05480PM LSP05120P LSP05240LLPM LSP05277P LSP05347PM LSP05240PMX3316 LSP05240PX3316 LSP05277PX3316 LSP05277PMX3316 LSP05277PX3333 LSP05240PX3333</u>