

RoHS Compliant

Description

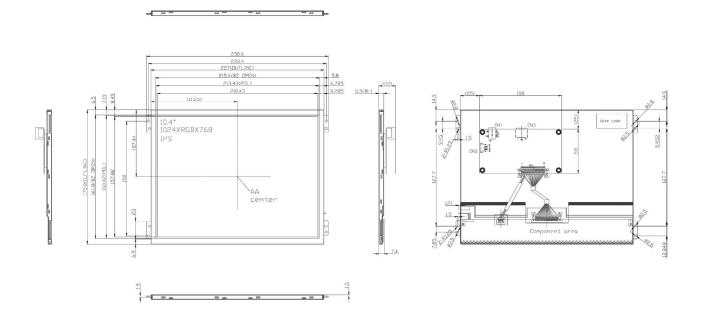
MP010837 is a 10.4 (4:3) inch diagonally measured active display with high resolution XGA 1024 × 768 display and high brightness. This model is composed of a TFT LCD panel, backlight system and HDMI. It is designed to make Raspberry Pi usage easy. You can simply use this TFT display with your Raspberry Pi, or also you can use this as computer display with any device which has HDMI output. This 10.4" TFT model comes in 1024 × 768 resolution that would be great for embedded computing usage too.

Features

No.	Item	Specification	Unit
1	Panel Size	10.4"	Inch
2	Number of Pixels	1024 (W) × RGB × 768 (H)	Pixels
3	Active Area	210.432 (W) × 157.824 (H)	mm
4	Pixel Pitch	0.2055 (W) × 0.2055 (H)	mm
5	Outline Dimension	238.6 (W) × 175.8 (H) × 22 (T)	mm
6	Number of Colours	16.7M	
7	Display Mode	IPS / Normally Black / Transmissive	
8	View Direction	Wide viewing angle	
9	Display Format	RGB vertical stripe	
10	Surface Treatment	AG	
11	Contrast Ratio	1000 (Тур.)	
12	Luminance (cd/m^2)	900 (Тур.)	cd/m2
13	Video Input Interface	HDMI (Compliance HDMI V1.4)	
14	Backlight	White LED	
15	Operation Temperature	-30 to 80	°C
16	Storage Temperature	-30 to 80	°C
17	Weight	(365)	g



Mechanical Specification



Pin Description

Power Input(CN1) [DC JACK:SCD480CCS000B00GE or compatible]

Pin No.	Symbol	I/O	Function	Note
1	12V	Р	Power Supply +12V	12V
2	GND	Р	Ground	$\bigcirc - \textcircled{\bullet} - \textcircled{\bullet}$

Back-light Control(CN2) [WAFER P2.0mm:2001S-03-RTE or compatible]

Pin No.	Symbol	I/O	Function	Note
1	GND	Р	Ground	
2	N.C.	-	N.C.	
3	PWM	I	Back-light Dimming control (internal pull up to 3.3V)	*1

*1: When PWM not connected, back-light default is typical brightness.



multicomp PRO

HDMI (CN3) [HDMI A TYPE:PHD0911A2301E or compatible]

Pin No.	Symbol	I/O	Function
1	TMDS 2+	I	TMDS Data2+
2	GND	Р	TMDS Data2 Shield
3	TMDS 2-	I	TMDS Data2–
4	TMDS 1+	I	TMDS Data1+
5	GND	Р	TMDS Data1 Shield
6	TMDS 1-	I	TMDS Data1–
7	TMDS 0+	I	TMDS Data0+
8	GND	Р	TMDS Data0 Shield
9	TMDS 0-	I	TMDS Data0–
10	TMDS CLK+	I	TMDS Clock+
11	GND	Р	TMDS Clock Shield
12	TMDS CLK-	I	TMDS Clock-
13	N.C.	-	N.C.
14	N.C.	-	N.C.
15	DDC_SCL	I	IIC SCL to EDID ROM
16	DDC_SDA	I/O	IIC SDA to EDID ROM
17	GND	Р	DDC/CEC Ground
18	HD_5V	Р	+5V Power
19	HPD	0	Hot Plug Detect

Absolute Maximum Ratings

Electrical Absolute Rating HDMI TFT LCD Module

ltem	Symbol	Val	Unit	
nem	Symbol	Min	Max.	Unit
Power supply voltage	12V	10	14	V

Environment Absolute Rating

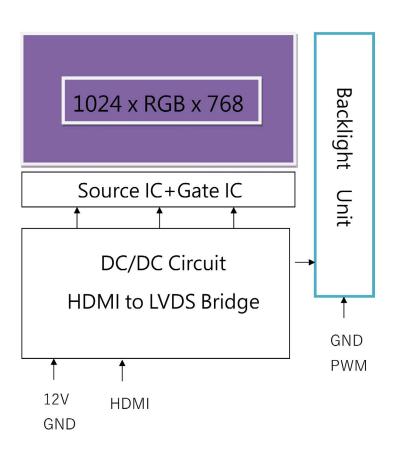
Item	Symbol	Val	ues	Unit	Note
item	Symbol	Min	Max.	Onit	Note
Operating Temperature	Тор	-30	80	°C	Ambient temperature
Storage Temperature	Tst	-30	60	J	



multicomp PRO

Block Diagram

TFT LCD Module



Electrical Characteristics

HDMI TFT LCD Module

ltem	Symphol	Values			Unit	Note
item	Symbol	Min	Тур.	Max.		Note
Supply Voltage	12V	11	12	13	V	
PWM frequency		1K	-	20K	Hz	
PWM Duty		10	-	100	%	
PWM Dimming	VPWM-IH	3	3.3	5	· · · ·	
Voltage	VPWM-IL	0	-	0.3		
LED Enable Control	VLED_EN-IH	3	3.3	5		
Voltage	VLED_EN-IL	-	-	0.3		
Supply Current	ICC(12V)	-	TBD	-	mA	
LED life time		70000	-	-	Hr	(1)

Note

The "LED life time" is defined as the module brightness decrease to 50% original brightness that the ambient temperature is 25°C 60% RH.

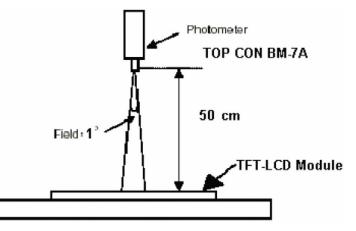


Optical Characteristics

Ite	m	Symbol	Condition	Min.	Тур.	Max.	Unit
Bright	ness		Note1,	720	900		cd/m2
Contras	t Ratio	CR	Note 3,	800	1000		
Respons	se Time	Tr+Tf	(θ= 0°, Normal		25	35	ms
Colour	White	Wx	Viewing Angle)	0.26	0.31	0.36	
Chromaticity	vvnite	Wy		0.282	0.332	0.382]
	Horizontal	θx+	Center	80			
		θx-					
View angle	Vertical -	θΥ+	CR≥10	80			
		θΥ-					

Note: The following optical specifications shall be measured in a darkroom or equivalent state (ambient luminance $\leq 1 \text{ lux}$, and at room temperature). The operation temperature is $25^{\circ}\text{C}\pm2^{\circ}\text{C}$. The measurement method is shown in Note1.

Note1: The method of optical measurement

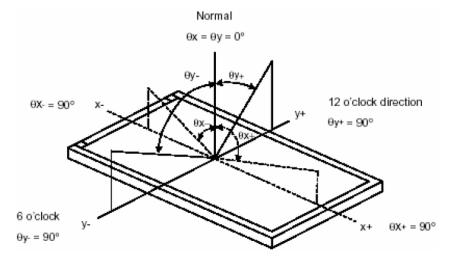


Note2: Measured at the center area of the panel and at the viewing angle of the $\theta x=\theta y=0^{\circ}$ Note3: Definition of Contrast Ratio (CR):

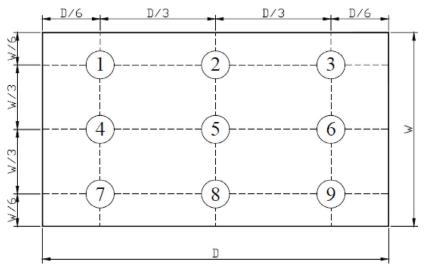
CR = Luminance with all pixels in white state ÷ Luminance with all pixels in Black state



Definition of Viewing Angle



Definition of Brightness Uniformity (B-uni)



B-uni = (Minimum luminance of 9 points÷Maximum luminance of 9points)X100%

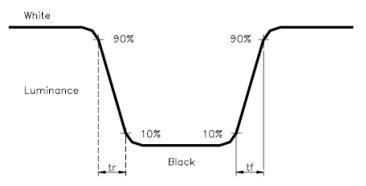




Note 6: Definition of Response Time:

The Response Time is set initially by defining the "Rising Time (Tr)" and the "Falling Time

(Tf)" respectively. Tr and Tf are defined as following figure



Note 7: Definition of Chromaticity:

The color coordinates (Wx,Wy),(Rx,Ry),(Gx,Gy),and (Bx,By) are obtained with all pixels in the viewing field at white, red, green, and blue states, respectively.

Part Number Table

	Description	Part Number
TFT	LCD, 10.4", HDMI, 1024 × 768	MP010837

Important Notice : This data sheet and its contents (the "Information") belong to the members of the AVNET group of companies (the "Group") or are licensed to it. No licence is granted for the use of it other than for information purposes in connection with the products to which it relates. No licence of any intellectual property rights is granted. The Information is subject to change without notice and replaces all data sheets previously supplied. The Information supplied is believed to be accurate but the Group assumes no responsibility for its accuracy or completeness, any error in or omission from it or for any use made of it. Users of this data sheet should check for themselves the Information and the suitability of the products for their purpose and not make any assumptions based on information included or omitted. Liability for loss or damage resulting from any reliance on the Information or use of it (including liability resulting from negligence or where the Group was aware of the possibility of such loss or damage arising) is excluded. This will not operate to limit or restrict the Group's liability for death or personal injury resulting from its negligence. Multicomp Pro is the registered trademark of Premier Farnell Limited 2019.

