PIHER



STANDARD SPECIFICATIONS

Resistance values*:	5k to 100k
Tolerance:	± 30%
Nominal Power:	0.15 W @ 50°C
Linearity (absolute):	± 3%
Taper:	Linear
Mechanical Life**:	100K cycles
Temperature Range:	-40°C to +120°C
Mechanical Angle:	360 ^o
Electrical Angle:	$340^{\rm o}\pm10^{\rm o}$
Rotational Torque:	\leq 20 mN.m
Max. Voltage:	250 VDC

* Others: check availability

*** 200K cycles version available check availability. For higher mechanical life see the Z15 product with 2M cycles.

N-15 15mm Carbon Position Sensor/ Potentiometer

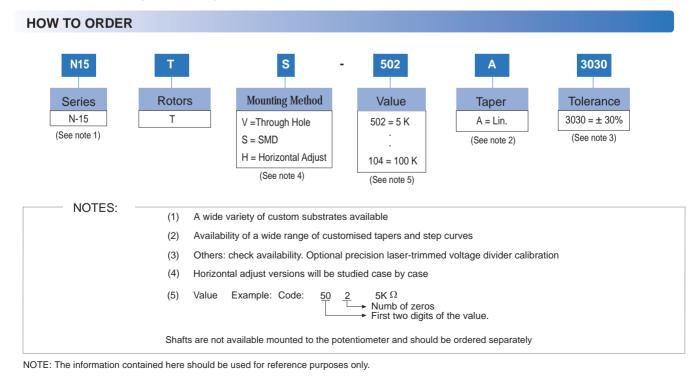
FEATURES

Conceived and designed for easy customisation. SMD or Through-hole Mount. Endless Rotation (360°). Wide Electrical Angle (340° ± 10°). Extended Mechanical Life (100k cycles). Working Temperature Range (-40°C to +120°C). Low Profile (4.4 mm). Linearity: ± 3% (default). Embossed Tape or Bulk packaging. Reflow Soldering capability. Shaft insertable from both sides. Polarised "T" rotor (European Home Appliance standard). All PT/ PTC 15 shafts compatible. IP54 protection according to IEC 60529.

TYPICAL APPLICATIONS

The N15 series offers an SMD and Through Hole mount solution for the majority of Position/Rotary Sensor and multi-purpose Control applications such as:

- Automotive HVAC, Seat, Rear-view mirror actuator feedback sensors and HVAC Controls
- -Temperature Control for Boilers, Wall Heaters, Showers, Radiators, Conventional and Microwave Ovens, Freezers...
- Timer & Function/Programme Select for Washing
- Machines, Dishwashers and all White Goods in general. - Size and Position detectors



HOW TO ORDER CUSTOM DRAWING

STANDARD WIPER POSITION

Wiper positioned at 50 % of the electrical angle.

N-15 T S + DRAWING NUMBER (Max. 16 digits)

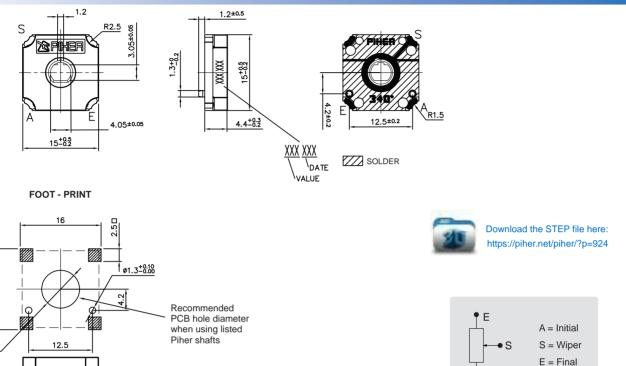
This way of ordering should be used for options which are not included in the "How to order" standard and optional extras.

50% ±10°

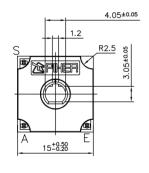
SMD MOUNT

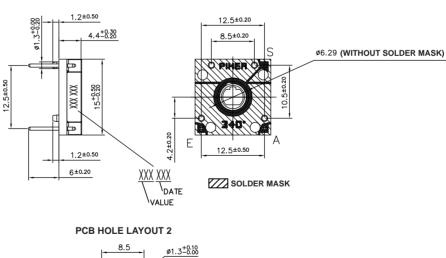
16

ø7.5^{+0.1}

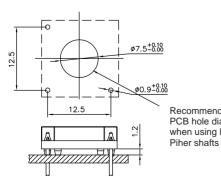


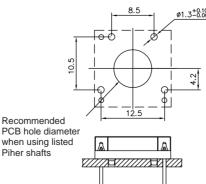
THROUGH HOLE MOUNT

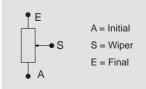




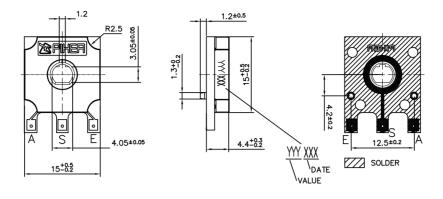








HORIZONTAL ADJUST - VERTICAL MOUNT



TESTS	TYPICAL VARIATIONS		
ELECTRICAL LIFE	1.000 h. @ 50°C; 0.15 W	± 40 %	
MECHANICAL LIFE (CYCLES)	100,000 @ 20 CPM	± 40 % (Rn < 100 K)	
TEMPERATURE COEFFICIENT	-40°C to +120°C	±300 ppm (Rn <100 K)	
THERMAL CYCLING	10h. @ 120°C; 10h. @ -40°C	± 40 %	
DAMP HEAT	500 h. @ 40°C @ 95% HR	± 40 %	

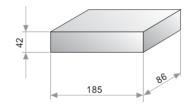
NOTE : Out of range values may not comply these results.

PACKAGING

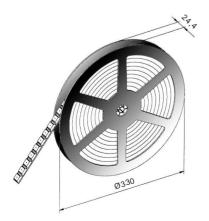
BULK

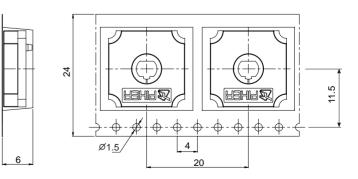
150 Units per box. This is the default packaging for through-hole models.

If you want SMD models to be delivered with bulk packaging please contact Piher before ordering.



EMBOSSED TAPE 500 Units per reel. For SMD models only.



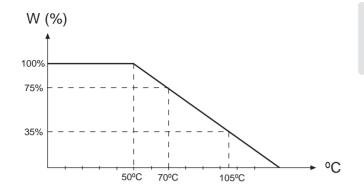


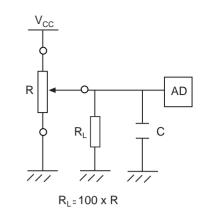
POWER RATING CURVE

RECOMMENDED CONNECTIONS

Recommended

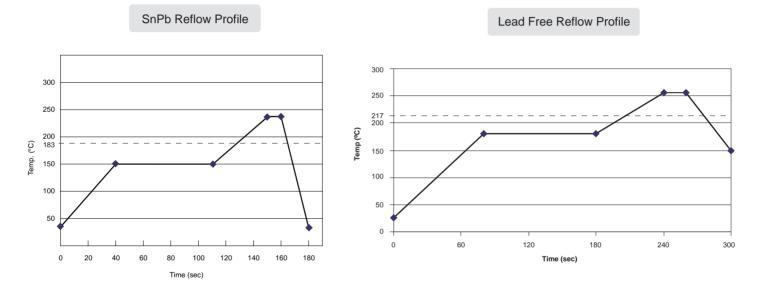
connection scheme for Piher's position sensors (voltage divider)





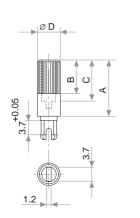
RECOMMENDED REFLOW PROFILE

SMD Types

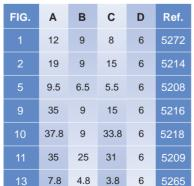


The recommended reflow profile is provided as a guideline. Optimal profile may differ due to oven type, assembly layout or other design or process variables. Customers should verify actual device performance in their specific application and reflow process. Please contact Piher if you require additional support.

SHAFTS



Hollow model shafts



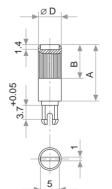


FIG.	Α	в	D	Ref.
6	15	9	6	5219
7	16.8	9	6	5220
8	25.3	9	6	5207
12	46	5	6	5227

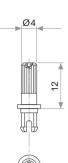
Solid model shafts

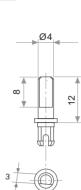
Slot (1 x 1.4) perpendicular to wiper position. Fig. 12 slot is on line with wiper position.

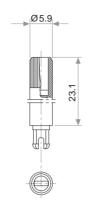
A = Length (FRS); B=Knurling length; C=Hollow depth; D=Shaft diameter; FRS=From rotor surface

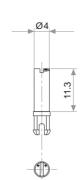
SHAFTS

Other shafts









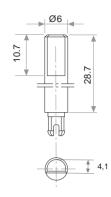


Fig. 3 / Ref. 5372

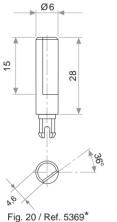
Fig. 15 / Ref. 5217

-59

Fig. 17 / Ref. 5210







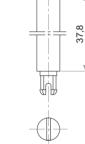


Fig. 21 / Ref. 6031*

Ø6

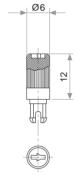
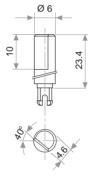


Fig. 22 / Ref. 6029



Ø4

13.8



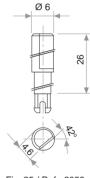
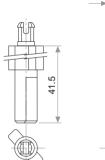
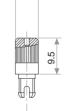


Fig. 29 / Ref.6162

Fig. 25 / Ref. 6059





Ø6

* Not available in self extinguishable plastic

Fig. 23 / Ref. 6022

Fig. 27 / Ref. 5268* Fig. 28 / Ref. 6055

Disclaimer

The product information in this catalogue is for reference purposes. Please consult for the most up to date and accurate design information. Piher Sensors & Controls S.A., its affiliates, agents, and employees, and all persons acting on its or their behalf (collectively, "Piher"), disclaim any and all liability for any errors, inaccuracies or incompleteness contained herein or in any other disclosure relating to any product described herein.

herein. Piher disclaims any and all liability arising out of the use or application of any product described herein or of any information provided herein to the maximum extent permitted by law. The product specifications do not expand or otherwise modify Piher's terms and conditions of sale, including but not limited to the warranty expressed therein, which apply to these products. No licence, express or implied, by estoppel or otherwise, to any intellectual property rights is granted by this document or by any conduct of Piher

Piher.

Priner. The products shown herein are not designed for use in medical, life-saving, or life-sustaining applications unless otherwise expressly indicated. Customers using or selling Piher products not expressly indicated for use in such applications do so entirely at their own risk and agree to fully indemnify Piher for any damages arising or resulting from such use or sale. Please contact authorised Piher personnel to obtain written terms and conditions regarding products designed for such applications. Product names and markings noted herein may be trademarks of their respective owners.

Piher is an AmphenolTM company.

All Piher products can be adapted to meet customer's requirements. Please always use the latest updated datasheets published at our website www.piher.net.

v130619

Information contained in and/or attached to this catalogue may be subject to export control regulations of the European Community, USA, or other countries. Each recipient of this document is responsible to ensure that usage and/or transfer of any information contained in this document complies with all relevant export control regulations. If you are in any doubt about the export control restrictions that apply to this information, please contact the sender immediately. For any Piher Sensors & Controls Exports, Note: All products / technologies are EAR99 Classified commodities. Exports from the United States are in accordance with the Export Administration Regulations. Diversion contrary to US law is prohibited.



Mouser Electronics

Authorized Distributor

Click to View Pricing, Inventory, Delivery & Lifecycle Information:

Amphenol:

 XEJPL5220CR
 N15TS-502A3030
 N15TV-502A3030
 N15TS-104A3030
 N15TV-104A3030
 N15TS-103A3030

 N15TV-103A3030
 XEJPL5207CR
 XEJPL5272CR
 XEJPL5214CR
 XEJPL5208CR
 JPEPL5227IN
 5219NE

 JPEPL5220CR
 JPEPL5214IN
 JPEPL5272INI
 JPEPL6022NE
 XEJPL5219NE
 JPEPL6053NE