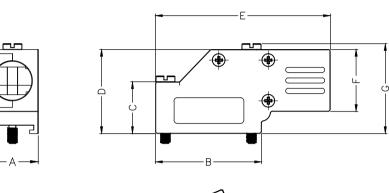
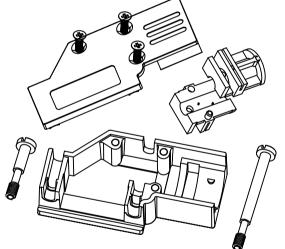


* UNLESS OTHERWISE SPECIFIED TOLERANCES ON DECIMAL IS: ANGLE \pm 1* UNIT: MM .XX \pm 0.35





	DIMENSIONS(mm/in)						
SIZE	A ±1.20 ±0.047	B ±1.20 ±0.047	C ±0.80 ±0.031	D ±0.80 ±0.031	E ±0.80 ±0.031	F ±0.80 ±0.031	G ±0.80 ±0.031
9	15.0	30.8	15.0	24.4	50.8	18.0	26.2
	0.59	1.21	0.59	0.96	2.0	0.71	1.03
0.5	15.8	53.3	23.1	34.5	72.4	24.3	36.6
25	0.62	2.10	0.91	1.36	2.85	0.96	1.44

ORDERING INFORMATON:

SIZE	P/N – KITTED	PRODUCT CODE
9-WAY	6560-0501-01	MHDCMR-09-RA-K
25-WAY	6560-0501-03	MHDCMR-25-RA-K

SIZE	P/N – KITTED	PRODUCT CODE
9-WAY	6561-0501-01	MHDCMR-09-RA
25-WAY	6561-0501-03	MHDCMR-25-RA

BACKSHELL: MATERIAL: DIE CAST ZINC ALLOY PLATING: NICKEL PLATED 4-40 THUMBSCREWS: STEEL-Zn PLATED HOUSING SCREWS: STEEL-Zn PLATED		THESE DRAWINGS AND SPECIFICATIONS ARE THE PROPERTY OF MH CONNECTORS LTD. AND SHALL NOT BE REPRODUCED. COPIED OR USED AS THE BASIS FOR	DRAWN JEHNNY		DATE 02-24-13	
COMPRESSION INSERT: ABS,UL RECOGNIZED OPERATING TEMP: -40°C TO+120°C		THE MANUFACTURE OR SALE OF APPARATUS WITHOUT WRITTEN PERMISSION.	APPROVED DAMIEN		DATE 03-10	1–14
THIS SERIES FULLY CONFORMS TO THE EUROPEAN UNION DIRECTIVES 2002/95/EC	MH	MH CONNECTORS LTD.	SCALE 1:1	SHEET 1 DF	-	REV: 3.0
COMPLIANT AND 2002/96/EC FOR RoHS COMPLIANCY.	CONNECTORS		DRAWING No MHDCMR-X	X-RA-K		

(2)HOUSING SCREWS (1)4-40 LONG THUMBSCREWS (1)4-40 SHORT THUMBSCREWS (1)SET OF COMPRESSION INSERTS-VARIOUS SIZES DIAMETERS 4mm(.157"), 5mm(.167"), 7mm(.276"), 9mm(.354")

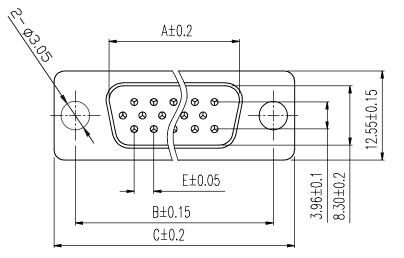
THIS IS A C.A.D. GENERATED DRAWING DD NDT MAKE MANUAL REVISIONS TO MASTER. BACKSHELL KIT INCLUDES:

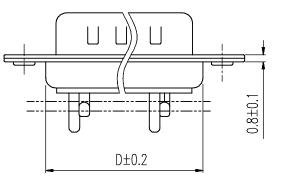
(2)BACKSHELL HALVES

THIS IS A C.A.D. GENERATED DRAWING DO NOT MAKE MANUAL REVISIONS TO MASTER.



* UNLESS OTHERWISE SPECIFIED TOLERANCES ON DECIMAL IS: ANGLE X.* \pm 3' X.X* \pm 1" UNIT: MM X. \pm 0.30 X.X \pm 0.25 X.XX \pm 0.20 X.XX \pm 0.15





POS.	А	В	С	D	E
15	16.90	24.99	30.80	19.10	2.29
26	25.30	33.32	39.10	27.75	2.29
44	39.00	47.04	53.00	41.30	2.29
62	55.40	63.50	69.30	57.40	2.41



THIS SERIES FULLY CONFORMS TO THE EUROPEAN UNION DIRECTIVES 2002/95/EC AND 2002/96/EC FOR RoHS COMPLIANCY.



4.8±0.2 3.2±0.2 6.0±0.25 6.0±0.25

Remark:1.MATERIAL:

Plastic:PBT+30% G.F (UL94V-0) BLACK Spcc shell:Spcc front shell is nickel plated back shell is nickel plated

THESE DRAWINGS AND SPECIFICATIONS ARE THE	DRAWN		DATE	
PROPERTY OF MH CONNECTORS AND SHALL NOT BE REPRODUCED. COPIED OR USED AS THE BASIS FOR	IVEN Ou		08-1	18-22
THE MANUFACTURE OR SALE OF APPARATUS WITHOUT WRITTEN PERMISSION.	APPROVED		DATE	
	SCALE	SHEET	OF	REV:
		1 OF 1 3		7 0
MH CONNECTORS ,	1 : 1	1 0	F 1	3.0

Order Codes:	
Plug Connec	tor Stamped & Formed
15-WAY	MHHDS-15-M-N-B-S
26-WAY	MHHDS-26-M-N-B-S
44-WAY	MHHDS-44-M-N-B-S
62-WAY	MHHDS-62-M-N-B-S