

#### Is Now Part of



# ON Semiconductor®

# To learn more about ON Semiconductor, please visit our website at www.onsemi.com

Please note: As part of the Fairchild Semiconductor integration, some of the Fairchild orderable part numbers will need to change in order to meet ON Semiconductor's system requirements. Since the ON Semiconductor product management systems do not have the ability to manage part nomenclature that utilizes an underscore (\_), the underscore (\_) in the Fairchild part numbers will be changed to a dash (-). This document may contain device numbers with an underscore (\_). Please check the ON Semiconductor website to verify the updated device numbers. The most current and up-to-date ordering information can be found at <a href="www.onsemi.com">www.onsemi.com</a>. Please email any questions regarding the system integration to Fairchild <a href="guestions@onsemi.com">guestions@onsemi.com</a>.

ON Semiconductor and the ON Semiconductor logo are trademarks of Semiconductor Components Industries, LLC dba ON Semiconductor or its subsidiaries in the United States and/or other countries. ON Semiconductor owns the rights to a number of patents, trademarks, copyrights, trade secrets, and other intellectual property. A listing of ON Semiconductor's product/patent coverage may be accessed at www.onsemi.com/site/pdf/Patent-Marking.pdf. ON Semiconductor reserves the right to make changes without further notice to any products herein. ON Semiconductor makes no warranty, representation or guarantee regarding the suitability of its products for any particular purpose, nor does ON Semiconductor assume any liability arising out of the application or use of any product or circuit, and specifically disclaims any and all liability, including without limitation special, consequential or incidental damages. Buyer is responsible for its products and applications using ON Semiconductor products, including compliance with all laws, regulations and safety requirements or standards, regardless of any support or applications information provided by ON Semiconductor. "Typical" parameters which may be provided in ON Semiconductor data sheets and/or specifications can and do vary in different applications and actual performance may vary over time. All operating parameters, including "Typicals" must be validated for each customer application by customer's technical experts. ON Semiconductor does not convey any license under its patent rights nor the rights of others. ON Semiconductor products are not designed, intended, or authorized for use as a critical component in life support systems or any EDA Class 3 medical devices or medical devices with a same or similar classification in a foreign jurisdiction or any devices intended for implantation in the human body. Should Buyer purchase or use ON Semiconductor products for any such unintended or unauthorized application, Buyer shall indemnify and hold ON Semiconductor and its officer




# LM2903,LM393/LM393A,LM293A Dual Differential Comparator

#### **Features**

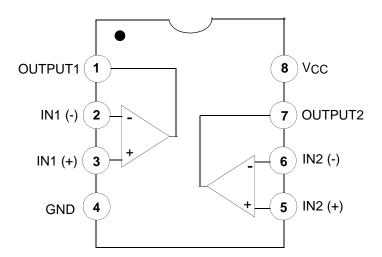
- Single Supply Operation: 2V to 36V
  Dual Supply Operation: ±1V to ±18V
- Allow Comparison of Voltages Near Ground Potential
- Low Current Drain 800μA Typ.
- Compatible with all Forms of Logic
- Low Input Bias Current 25nA Typ.
- Low Input Offset Current ±5nA Typ.
- Low Offset Voltage ±1mV Typ.

### **Description**

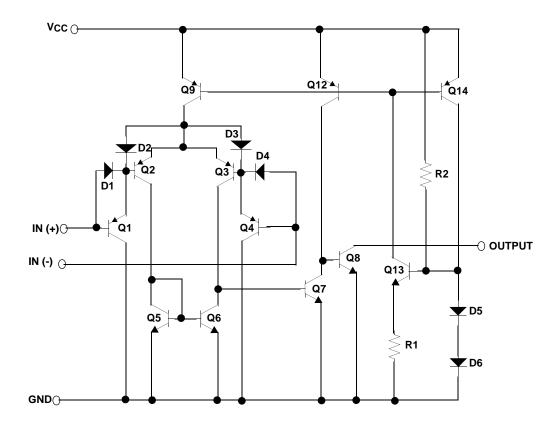
The LM2903, LM393/LM393A, LM293A consist of two independent voltage comparators designed to operate from a single power supply over a wide voltage range.



### **Internal Block Diagram**



# **Schematic Diagram**



# **Absolute Maximum Ratings**

Parameter	Symbol	Value	Unit
Power Supply Voltage	Vcc	±18 or 36	V
Differential Input Voltage	VI(DIFF)	36	V
Input Voltage	VI	-0.3 to +36	V
Output Short Circuit to GND	-	Continuous	-
Power Dissipation, T <sub>a</sub> = 25°C 8-DIP 8-SOIC	PD	1040 480	mW
Operating Temperature LM393/LM393A LM2903 LM293A	TOPR	0 ~ +70 -40 ~ +105 -25 ~ +85	°C
Storage Temperature	TSTG	-65 ~ +150	°C

# **Thermal Data**

Parameter	Symbol	Value	Unit
Thermal Resistance Junction-Ambient Max. 8-DIP 8-SOIC	R <sub>θja</sub>	120 260	°C/W

### **Electrical Characteristics**

(VCC = 5V,  $T_A = 25$ °C, unless otherwise specified)

Doromotor	Cumbal	l Conditions		LM293A/LM393A			LM393			Unit	
Parameter	Symbol			Min.	Тур.	Max.	Min.	Тур.	Max.	Ullit	
Input Offset	Vio	$VO(P) = 1.4V, RS = 0\Omega$		-	±1	±2	-	±1	±5	mV	
Voltage	VIO	V <sub>CM</sub> = 0 to 1.5V	Note1	-	-	±4.0	-	-	±9.0	111 V	
Input Offset Current	lio			ı	±5	±50	ı	±5	±50	nA	
input Onset Current	IIO		Note1	ı	ı	±150	ı	-	±150		
Input Bias Current	IBIAS			-	65	250	-	65	250	nA	
Input bias Current	IBIAS		Note1	-	-	400	-	-	400		
Input Common Mode	VI(R)			0	-	VCC -1.5	0	-	VCC -1.5	V	
Voltage Range			Note1	0	-	VCC-2	0	-	Vcc-2		
Supply Current	ICC	$R_L = \infty$ , $V_{CC} = 8$	5V	-	0.6	1	-	0.6	1	mA	
Supply Current	100	R <sub>L</sub> = ∞, V <sub>C</sub> C = 30V		-	0.8	2.5	-	0.8	2.5	IIIA	
Voltage Gain	Gv	VCC =15V, R <sub>L</sub> ≥ 15kΩ (for large VO(P-P)swing)		50	200	-	50	200	-	V/mV	
Large Signal Response Time	T <sub>LRES</sub>	$V_I$ =TTL Logic Swing $V_R$ EF =1.4 $V$ , $V_R$ L = 5 $V$ , $R_L$ = 5.1 $k\Omega$		-	350	-	-	350	-	nS	
Response Time	TRES	V <sub>RL</sub> =5V, R <sub>L</sub> =5.1kΩ		-	1.4	-	-	1.4	-	μS	
Output Sink Current	ISINK	$V_{I(-)} \ge 1V, \ V_{I(+)} = 0V, \ V_{O(P)} \le 1.5V$		6	18	-	6	18	-	mA	
Output Saturation	VSAT	$V_{I(-)} \ge 1V, \ V_{I(+)} = 0V$		-	160	400	-	160	400	mV	
Voltage		ISINK = 4mA	Note1	ı	-	700	ı	-	700	IIIV	
Output Leakage	JOURO)	V <sub>I</sub> (-) = 0V,	VO(P) = 5V	•	0.1	-	•	0.1	-	nA	
Current	IO(LKG)	$V_{I(+)} = 1V$	V <sub>O</sub> (P) = 30V	ı	-	1.0	ı	-	1.0	μΑ	

#### Note1

$$\begin{split} LM393/LM393A: \ 0 &\leq T_A \leq +70^{\circ}C \\ LM2903: \ -40 &\leq T_A \leq +105^{\circ}C \\ LM293A: \ -25 &\leq T_A \leq +85^{\circ}C \end{split}$$

### **Electrical Characteristics** (Continued)

(VCC = 5V,  $T_A = 25$ °C, unless otherwise specified)

Devemeter	Cumbal	Conditions		LM2903			11:4	
Parameter	Symbol			Min.	Тур.	Max.	Unit	
Input Offset Voltage	Vio	VO(P) =1.4V, RS = 0	-	±1	±7	mV		
input Onset voltage	VIO	V <sub>CM</sub> = 0 to 1.5V	Note1	-	±9	±15	IIIV	
Input Offact Current	lio	,		-	±5	±50	A	
Input Offset Current	lio		Note1	-	±50	±200	nA	
Input Pigg Current	Inua		- 65		65	250	A	
Input Bias Current	IBIAS		Note1	-	-	500	nA	
Input Common Mode	V <sub>I</sub> (R)			0	-	VCC -1.5	V	
Voltage Range			Note1	0	-	Vcc-2		
Supply Current	Icc	R <sub>L</sub> = ∞, V <sub>C</sub> C = 5V		-	0.6	1	mA	
Supply Current	ICC	R <sub>L</sub> = ∞, V <sub>C</sub> C = 30V		-	1	2.5	ША	
Voltage Gain	G∨	VCC =15V, RL≥15kΩ (for large VO(P-P)swing)		25	100	-	V/mV	
Large Signal Response Time	TLRES	V <sub>I</sub> =TTL Logic Swing V <sub>REF</sub> =1.4V, V <sub>RL</sub> = 5V, R <sub>L</sub> = 5.1kΩ		-	350	-	nS	
Response Time	TRES	$V_{RL} = 5V$ , $R_L = 5.1k\Omega$		-	1.5	-	μS	
Output Sink Current	ISINK	$VI(-) \ge 1V, \ VI(+) = 0V, \ VO(P) \le 1.5V$		6	16	-	mA	
Output Saturation Voltage	VSAT	$V_{I(-)} \ge 1V, \ V_{I(+)} = 0V$		-	160	400	mV	
Output Saturation voltage		ISINK = 4mA	Note1	-	-	700	] '''V	
Output Leakage Current	IO(LKG)	VI(-) = 0V,	VO(P) = 5V	-	0.1	-	nA	
Output Leakage Current		V <sub>I(+)</sub> = 1V V <sub>O(P)</sub> = 30V		-	-	1.0	μΑ	

#### Note1

$$\begin{split} LM393/LM393A\colon 0 &\leq T_A \leq +70^{\circ}C \\ LM2903\colon -40 &\leq T_A \leq +105^{\circ}C \\ LM293A\colon -25 &\leq T_A \leq +85^{\circ}C \end{split}$$

# **Typical Performance Characteristics**

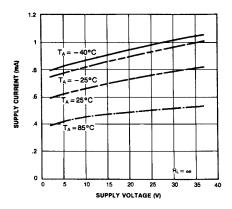


Figure 1. Supply Current vs Supply Voltage

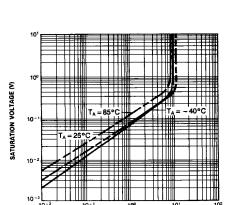


Figure 3. Output Saturation Voltage vs Sink Current

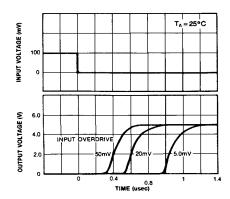


Figure 5. Response Time for Various Input Overdrive-Positive Transition

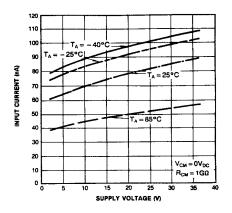


Figure 2. Input Current vs Supply Voltage

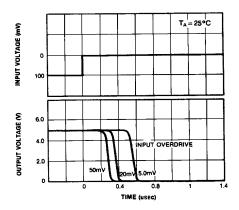


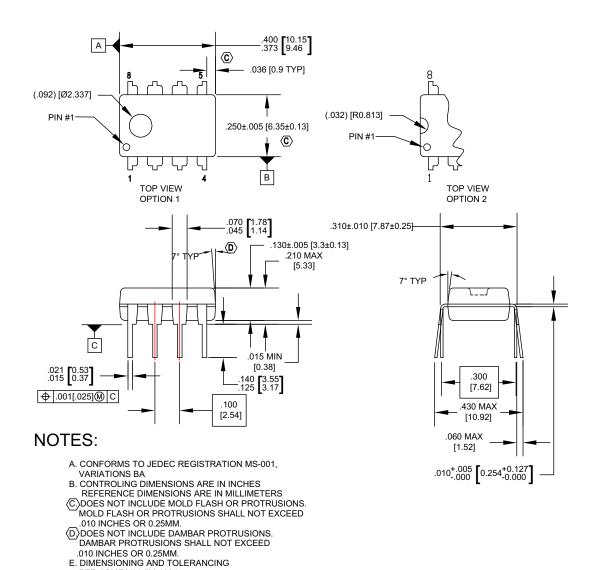
Figure 4. Response Time for Various Input Overdrive-Negative Transition

#### **Mechanical Dimensions**

#### **Package**

#### **Dimensions in millimeters**

## 8-DIP



#### N08EREVG

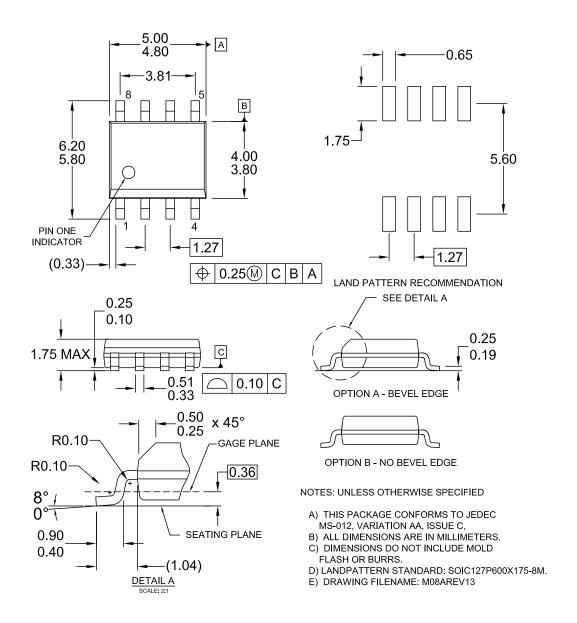
PER ASME Y14.5M-1994.

### **Mechanical Dimensions** (Continued)

#### **Package**

#### **Dimensions in millimeters**

## 8-SOIC



### **Ordering Information**

Product Number	Operating Temperature	Package	Packing Method
LM393N		8-DIP	Rail
LM393AN		0-DIF	Rail
LM393M	0 ~ +70°C		Rail
LM393MX	0~+70°C	8-SOIC	Tape & Reel
LM393AM		6-SOIC	Rail
LM393AMX			Tape & Reel
LM2903N		8-DIP	Rail
LM2903M	-40 ~ +105°C	8-SOIC	Rail
LM2903MX		0-30IC	Tape & Reel
LM293AN	-25 ~ +85°C	8-DIP	Rail

#### **DISCLAIMER**

FAIRCHILD SEMICONDUCTOR RESERVES THE RIGHT TO MAKE CHANGES WITHOUT FURTHER NOTICE TO ANY PRODUCTS HEREIN TO IMPROVE RELIABILITY, FUNCTION OR DESIGN. FAIRCHILD DOES NOT ASSUME ANY LIABILITY ARISING OUT OF THE APPLICATION OR USE OF ANY PRODUCT OR CIRCUIT DESCRIBED HEREIN; NEITHER DOES IT CONVEY ANY LICENSE UNDER ITS PATENT RIGHTS, NOR THE RIGHTS OF OTHERS.

#### LIFE SUPPORT POLICY

FAIRCHILD'S PRODUCTS ARE NOT AUTHORIZED FOR USE AS CRITICAL COMPONENTS IN LIFE SUPPORT DEVICES OR SYSTEMS WITHOUT THE EXPRESS WRITTEN APPROVAL OF THE PRESIDENT OF FAIRCHILD SEMICONDUCTOR CORPORATION. As used herein:

- Life support devices or systems are devices or systems which, (a) are intended for surgical implant into the body, or (b) support or sustain life, and (c) whose failure to perform when properly used in accordance with instructions for use provided in the labeling, can be reasonably expected to result in a significant injury of the user.
- A critical component in any component of a life support device or system whose failure to perform can be reasonably expected to cause the failure of the life support device or system, or to affect its safety or effectiveness.

www.fairchildsemi.com

ON Semiconductor and in are trademarks of Semiconductor Components Industries, LLC dba ON Semiconductor or its subsidiaries in the United States and/or other countries. ON Semiconductor owns the rights to a number of patents, trademarks, copyrights, trade secrets, and other intellectual property. A listing of ON Semiconductor's product/patent coverage may be accessed at <a href="www.onsemi.com/site/pdt/Patent-Marking.pdf">www.onsemi.com/site/pdt/Patent-Marking.pdf</a>. ON Semiconductor reserves the right to make changes without further notice to any products herein. ON Semiconductor assume any liability arising out of the application or use of any product or circuit, and specifically disclaims any and all liability, including without limitation special, consequential or incidental damages. Buyer is responsible for its products and applications using ON Semiconductor products, including compliance with all laws, regulations and safety requirements or standards, regardless of any support or applications information provided by ON Semiconductor. "Typical" parameters which may be provided in ON Semiconductor data sheets and/or specifications can and do vary in different applications and actual performance may vary over time. All operating parameters, including "Typicals" must be validated for each customer application by customer's technical experts. ON Semiconductor does not convey any license under its patent rights nor the rights of others. ON Semiconductor products are not designed, intended, or authorized for use as a critical component in life support systems or any FDA Class 3 medical devices or medical devices with a same or similar classification in a foreign jurisdiction or any devices intended for implantation in the human body. Should Buyer purchase or use ON Semiconductor products for any such unintended or unauthorized application, Buyer shall indemnify and hold ON Semiconductor and its officers, employees, subsidiaries, affiliates, and distributors harmless against all claims, costs, damages, and exp

#### **PUBLICATION ORDERING INFORMATION**

#### LITERATURE FULFILLMENT:

Literature Distribution Center for ON Semiconductor 19521 E. 32nd Pkwy, Aurora, Colorado 80011 USA Phone: 303-675-2175 or 800-344-3860 Toll Free USA/Canada Fax: 303-675-2176 or 800-344-3867 Toll Free USA/Canada Email: orderlit@onsemi.com N. American Technical Support: 800-282-9855 Toll Free USA/Canada
Europe, Middle East and Africa Technical Support:
Phone: 421 33 790 2910
Japan Customer Focus Center
Phone: 81-3-5817-1050

ON Semiconductor Website: www.onsemi.com

Order Literature: http://www.onsemi.com/orderlit

For additional information, please contact your local Sales Representative

# **Mouser Electronics**

**Authorized Distributor** 

Click to View Pricing, Inventory, Delivery & Lifecycle Information:

ON Semiconductor:

LM393MX LM393N LM393M