Standard Card Edge: BTB

00-9159





The 9159 series of Board-to-Board interconnect system allows two PCB's to be mated end-to-end creating strips of LED lighting. Designed specifically for the unique Solid State Lighting (SSL) market requiring coplanar (horizontal-to-horizontal) PCB mating. The 1-Piece Card Edge connector was developed to provide a reliable, low cost and simple means of connecting multiple PCB's together. The single stamped contact has dual contact beams to guarantee a high contact force on standard 1.6mm PCB's. These connectors are available in 2 through 5 positions and are on 2.0mm pitch centers to provide a 3 amp continuous

APPLICATIONS

- Coplanar PCB mating in SSL products
- · LED linear lighting strips

FEATURES AND BENEFITS

- Dual contacts provide positive contact force for enhanced reliability
- Mates with standard 1.6 \pm 0.15mm PCB on 2.0mm pad pitch
- 3 amp current rating for high current applications
- Available in white: supports SSL market preferences

ELECTRICAL

- Current Rating: 3 Amps / Contact
- Voltage Rating: 300 VAC

ENVIRONMENTAL

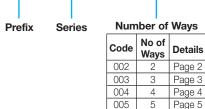
• Operating Temperature: -40°C to +125°C

MECHANICAL

- Insulator Material: Nylon 46: UL94HB
- Contact Material: Phosphor Bronze
- Plating: Tin over Nickel
- Durability: 5 Cycles

HOW TO ORDER 9159

00



00X









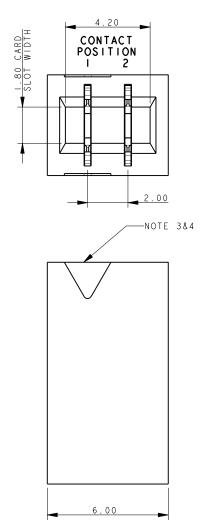


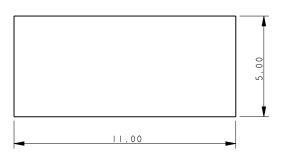


Certification: UL File #E90723



2 WAY SINGLE PART PCB STRIP CONNECTOR



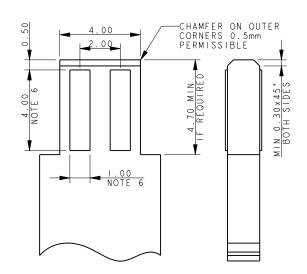


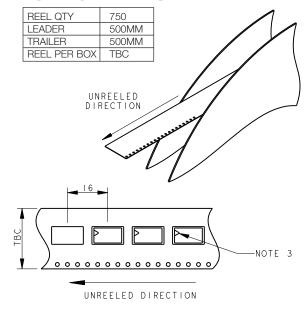
NOTES:

- 1. FOR MORE INFORMATION REFER TO PRODUCT SPEC 201-01-118.
- 2. DIMENSIONS ARE REFERENCE DIMENSIONS UNLESS TOLERANCED.
- 3. ARROW TO INDICATE CONTACT POSITION 1.
- 4. INSULATOR MATERIAL: NYLON 46, UL94 HB, COLOR SEE PAGE 1.
- 5. CONTACT MATERIAL: COPPER ALLOY, TIN PLATED ALL OVER, OR GOLD FLASH OVER TIN.
- 6. PCB PAD, TIN PLATED.

2 WAY PCB BOARD LAYOUT

THICKNESS 1.60 ± 0.15

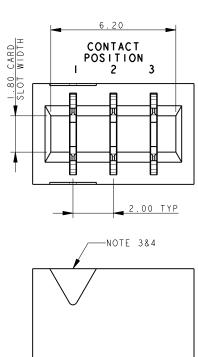


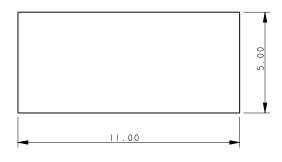






3 WAY SINGLE PART PCB STRIP CONNECTOR





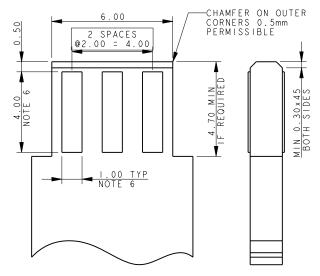
NOTES:

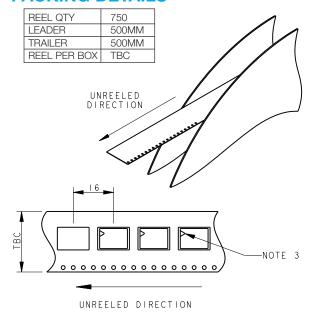
- 1. FOR MORE INFORMATION REFER TO PRODUCT SPEC 201-01-118.
- 2. DIMENSIONS ARE REFERENCE DIMENSIONS UNLESS TOLERANCED.
- 3. ARROW TO INDICATE CONTACT POSITION 1.
- 4. INSULATOR MATERIAL: NYLON 46, UL94 HB, COLOR SEE PAGE 1.
- 5. CONTACT MATERIAL: COPPER ALLOY, TIN PLATED ALL OVER, OR GOLD FLASH OVER TIN.
- 6. PCB PAD, TIN PLATED.

3 WAY PCB BOARD LAYOUT

8.00

THICKNESS 1.60 ± 0.15

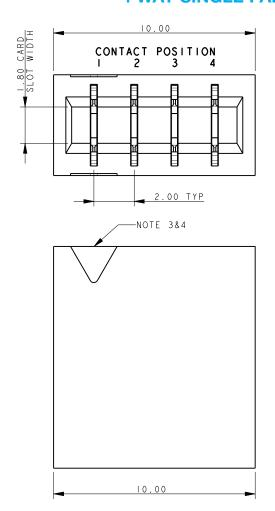


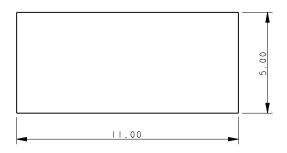






4 WAY SINGLE PART PCB STRIP CONNECTOR



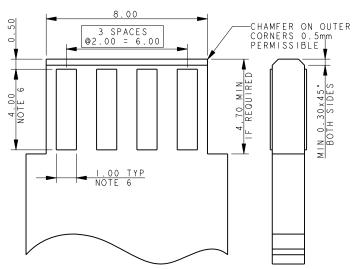


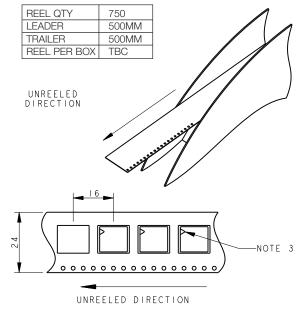
NOTES:

- 1. FOR MORE INFORMATION REFER TO PRODUCT SPEC 201-01-118.
- 2. DIMENSIONS ARE REFERENCE DIMENSIONS UNLESS TOLERANCED.
- 3. ARROW TO INDICATE CONTACT POSITION 1.
- 4. INSULATOR MATERIAL: NYLON 46, UL94 HB, COLOR SEE PAGE 1.
- 5. CONTACT MATERIAL: COPPER ALLOY, TIN PLATED ALL OVER, OR GOLD FLASH OVER TIN.
- 6. PCB PAD, TIN PLATED.

4 WAY PCB BOARD LAYOUT

THICKNESS 1.60 ± 0.15





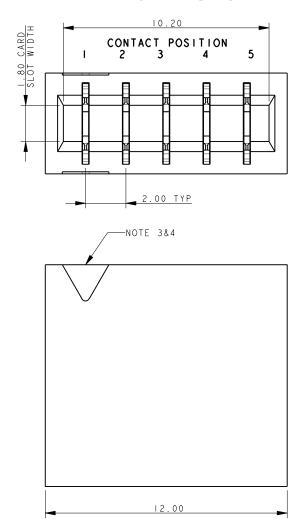


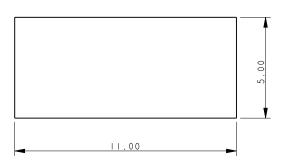
Standard Card Edge: BTB

00-9159



5 WAY SINGLE PART PCB STRIP CONNECTOR

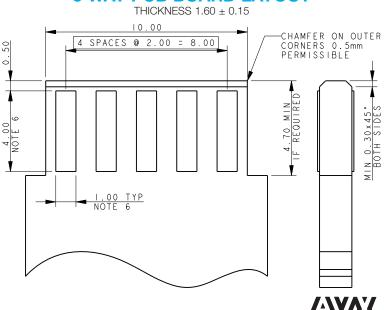


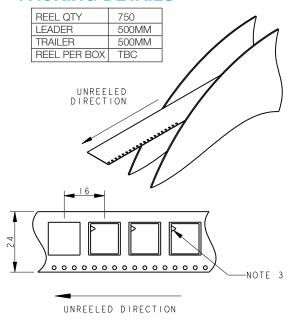


NOTES:

- 1. FOR MORE INFORMATION REFER TO PRODUCT SPEC 201-01-118.
- 2. DIMENSIONS ARE REFERENCE DIMENSIONS UNLESS TOLERANCED.
- 3. ARROW TO INDICATE CONTACT POSITION 1.
- 4. INSULATOR MATERIAL: NYLON 46, UL94 HB, COLOR SEE PAGE 1.
- 5. CONTACT MATERIAL: COPPER ALLOY, TIN PLATED ALL OVER, OR GOLD FLASH OVER TIN.
- 6. PCB PAD, TIN PLATED.

5 WAY PCB BOARD LAYOUT





Mouser Electronics

Authorized Distributor

Click to View Pricing, Inventory, Delivery & Lifecycle Information:

AVX:

<u>609159350609000</u> <u>609159350509000</u> <u>609159350209000</u> <u>609159350409000</u> <u>609159350309000</u> 009159004001916 009159003001916 009159005001916 009159002001916 009159005551906 009159002001911