



Vishay

# **SMD PTC - Nickel Thin Film Linear Thermistors**



## **FEATURES**

- · Alumina substrate base with nickel based PTC thin film element
- 0603, 0805, and 1206 sizes available
- Available in tape and reel packaging
- Standard  $R_{25}$  tolerances:  $\pm 0.5$  %,  $\pm 1$  %,  $\pm 5$  %
- Operation range -55 °C to +150 °C
- High stability over the entire temperature range
- cUL recognized component: File E148885
- AEC-Q200 qualified (grade 1)
- Material categorization: for definitions of compliance please see www.vishay.com/doc?99912

QUICK REFERENCE DATA				
PARAMETER		VALUE		UNIT
DESCRIPTION	TFPT0603	TFPT0805	TFPT1206	UNIT
Resistance value at 25 °C <sup>(2)</sup>	100 to 1K	100 to 5K	100 to 10K	Ω
Tolerance on $R_{25}$ -value <sup>(2)</sup>		± 0.5; ± 1; ± 5		%
TCR at 25 °C		4110		2222 //
Tolerance on TCR at 25 °C <sup>(1)</sup>		± 400		ppm/K
Operating temperature range:				
at rated power		-55 to +70		°C
at zero dissipation <sup>(4)</sup>		-55 to +150		C
Dissipation factor $\delta$ (for information only)	1.8	2.3	4	mW/K
Maximum rated power at 70 °C (P <sub>70</sub> )	75	100	125	mW
Maximum working voltage RCWV (3)	30	40	50	V
Climatic category (LCT/UCT/days)		55/150/56		-
Weight	2	5.5	10	mg

#### Notes

<sup>(1)</sup> Contact Vishay if closer TCR lot tolerance is desired.

<sup>(2)</sup> Other  $R_{25}$ -values and tolerances are available upon request.

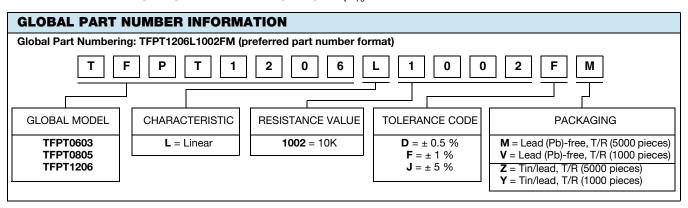
<sup>(3)</sup> Rated continuous working voltage is maximum working voltage or  $\sqrt{P_{70} \times R}$  whichever is less.

<sup>(4)</sup> Zero power or zero dissipation is considered as measuring power max. 1 % of rated power  $P_{70}$ .

STANDAR	RD RESISTA	NCE VALU	<b>ES</b> at 25 °C ir	<b>ו</b> Ω				
100	180	330	560	1.0K	1.8K	3.3K	5.0K	8.2K
120	220	390	680	1.2K	2.2K	3.9K	5.6K	10.0K
150	270	470	820	1.5K	2.7K	4.7K	6.8K	

#### Note

Rated continuous working voltage is maximum working voltage or  $\sqrt{P_{70} \times R}$  whichever is less.



Revision: 30-Aug-16

ARE SUBJECT TO SPECIFIC DISCLAIMERS, SET FORTH AT www.vishav.com/doc?91000



RoHS

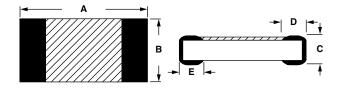
COMPLIANT

HALOGEN

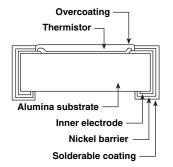
FREE

www.vishay.com

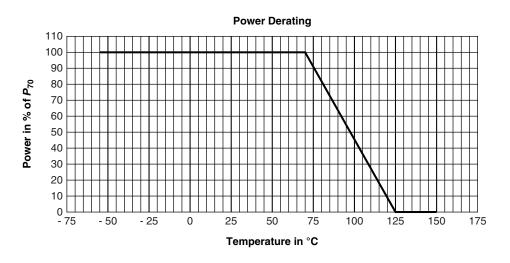
## **DIMENSIONS** in millimeters



PART NUMBER	Α	В	С	D	E
TFPT 0603	1.55	0.80	0.45	0.30	0.30
	± 0.10	± 0.10	± 0.10	± 0.20	± 0.20
TFPT 0805	2.00	1.25	0.45	0.40	0.40
	± 0.15	± 0.15	± 0.10	± 0.20	± 0.20
TFPT 1206	3.05	1.50	0.55	0.50	0.50
	± 0.15	± 0.15	± 0.10	± 0.25	± 0.25



CONSTRUCTION



#### Note

<sup>•</sup> Zero power is considered as measuring power max. 1 % of rated power P<sub>70</sub>.

TESTS AND REQUIREMENT	'S	
TEST	CONDITIONS <sup>(1)</sup>	REQUIREMENTS MAX  ∆R <sub>25</sub> /R <sub>25</sub>
High temperature exposure (storage)	AEC-Q200, 1000 h at 150 °C	0.25 %
Temperature cycling	AEC-Q200, 1000 cycles -55 °C / +125 °C	0.25 %
Discod humidity	1000 h, 1 mA biased at 85 °C / 85 % RH	0.25 %
Biased humidity	1000 h, 1 mA biased at 40 °C / 95 % RH	0.25 %
Operational life	1000 h, <i>P</i> <sub>70</sub> max biased at 85 °C	0.25 %
Mechanical shock and vibration	MIL-STD 202, method 213 - 204	0.50 %
Resistance to soldering heat	MIL-STD 202, method 210, solderbath dipping 10 s at 260°C	0.25 %
ESD <sup>(2)</sup>	AEC-Q200-002, HBM (CD) 0.5 kV (0603), 1.0 kV (0805), 1.0 kV (1206)	0.25 %
Board flex	AEC-Q200-005, 2 mm during 60 s	0.25 %
Terminal strength	AEC-Q200-006, shear test 17.7 N during 60 s	0.25 %

#### Notes

<sup>(1)</sup> Environmental performance specifications use test procedures as outlined in MIL-R23648D, MIL-STD 202 and AEC-Q200.

<sup>(2)</sup> TFPTs are ESD sensitive.

Revision: 30-Aug-16



Vishay

AVERA	GE RAT	IO R/R <sub>25</sub>	TFPT A	LL SIZES	S AND V	ALUES					
TEMP.	R/R <sub>25</sub>	TEMP.	R/R <sub>25</sub>	TEMP.	R/R <sub>25</sub>	TEMP.	R/R <sub>25</sub>	TEMP.	R/R <sub>25</sub>	TEMP.	R/R <sub>25</sub>
		-20	0.825	20	0.980	60	1.150	100	1.337	140	1.541
		-19	0.828	21	0.984	61	1.155	101	1.342	141	1.547
		-18	0.832	22	0.988	62	1.159	102	1.347	142	1.552
		-17	0.836	23	0.992	63	1.164	103	1.352	143	1.557
		-16	0.839	24	0.996	64	1.168	104	1.357	144	1.563
-55	0.702	-15	0.843	25	1.000	65	1.173	105	1.362	145	1.568
-54	0.705	-14	0.847	26	1.004	66	1.177	106	1.367	146	1.574
-53	0.708	-13	0.851	27	1.008	67	1.182	107	1.372	147	1.579
-52	0.712	-12	0.854	28	1.012	68	1.186	108	1.377	148	1.584
-51	0.715	-11	0.858	29	1.017	69	1.191	109	1.382	149	1.590
-50	0.719	-10	0.862	30	1.021	70	1.196	110	1.387	150	1.595
-49	0.722	-9	0.866	31	1.025	71	1.200	111	1.392		
-48	0.725	-8	0.869	32	1.029	72	1.205	112	1.397		
-47	0.729	-7	0.873	33	1.033	73	1.209	113	1.402		
-46	0.732	-6	0.877	34	1.037	74	1.214	114	1.407		
-45	0.736	-5	0.881	35	1.042	75	1.219	115	1.412		
-44	0.739	-4	0.885	36	1.046	76	1.223	116	1.417		
-43	0.743	-3	0.889	37	1.050	77	1.228	117	1.422		
-42	0.746	-2	0.892	38	1.054	78	1.232	118	1.427		
-41	0.749	-1	0.896	39	1.059	79	1.237	119	1.432		
-40	0.753	0	0.900	40	1.063	80	1.242	120	1.437		
-39	0.756	1	0.904	41	1.067	81	1.246	121	1.442		
-38	0.760	2	0.908	42	1.071	82	1.251	122	1.448		
-37	0.763	3	0.912	43	1.076	83	1.256	123	1.453		
-36	0.767	4	0.916	44	1.080	84	1.261	124	1.458		
-35	0.771	5	0.920	45	1.084	85	1.265	125	1.463		
-34	0.774	6	0.924	46	1.089	86	1.270	126	1.468		
-33	0.778	7	0.927	47	1.093	87	1.275	127	1.473		
-32	0.781	8	0.931	48	1.097	88	1.280	128	1.478		
-31	0.785	9	0.935	49	1.102	89	1.284	129	1.484		
-30	0.788	10	0.939	50	1.106	90	1.289	130	1.489		
-29	0.792	11	0.943	51	1.110	91	1.294	131	1.494		
-28	0.796	12	0.947	52	1.115	92	1.299	132	1.499		
-27	0.799	13	0.951	53	1.119	93	1.303	133	1.505		
-26	0.803	14	0.955	54	1.124	94	1.308	134	1.510		
-25	0.806	15	0.959	55	1.128	95	1.313	135	1.515		
-24	0.810	16	0.963	56	1.133	96	1.318	136	1.520		
-23	0.814	17	0.967	57	1.137	97	1.323	137	1.526		
-22	0.817	18	0.971	58	1.141	98	1.328	138	1.531		
-21	0.821	19	0.975	59	1.146	99	1.333	139	1.536		

### **RATIO FORMULA**

$$\begin{split} R_{\rm T} &= R_{25} \ge (9.0014 \ge 10^{-1} + 3.87235 \ge 10^{-3} \, (^{\circ}{\rm C})^{-1} \ge T + 4.86825 \ge 10^{-6} \, (^{\circ}{\rm C})^{-2} \ge T^2 + 1.37559 \ge 10^{-9} \, (^{\circ}{\rm C})^{-3} \ge T^3) \\ T_{(^{\circ}{\rm C})} &= 28.54 \ge (R_{\rm T}/R_{25})^3 - 158.5 \ge (R_{\rm T}/R_{25})^2 + 474.8 \ge (R_{\rm T}/R_{25}) - 319.85) \end{split}$$

RATIO TOLER	ANCES	
LOW TEMP.	HIGH TEMP.	TOL.
-55 °C	+150 °C	±4%
-40 °C	+125 °C	± 3 %
-20 °C	+85 °C	±2%
0 °C	+55 °C	±1%
+12 °C	+40 °C	± 0.5 %

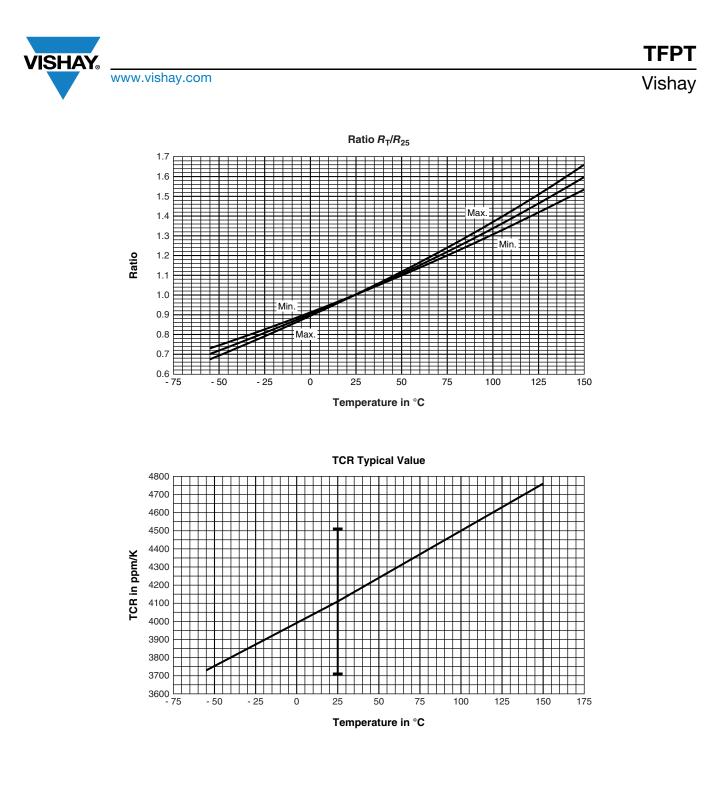
## **RATIO TOLERANCE EXAMPLES:**

At 40 °C, ratio =  $1.063 \pm 0.5 \%$  (0.005) so, ratio = 1.058 to 1.068At 125 °C, ratio =  $1.460 \pm 3 \%$  (0.044) so, ratio = 1.416 to 1.504

Revision: 30-Aug-16

3 For technical questions, contact: <u>nlr@vishay.com</u> Document Number: 33017

THIS DOCUMENT IS SUBJECT TO CHANGE WITHOUT NOTICE. THE PRODUCTS DESCRIBED HEREIN AND THIS DOCUMENT ARE SUBJECT TO SPECIFIC DISCLAIMERS, SET FORTH AT www.vishay.com/doc?91000





Vishay

# Disclaimer

ALL PRODUCT, PRODUCT SPECIFICATIONS AND DATA ARE SUBJECT TO CHANGE WITHOUT NOTICE TO IMPROVE RELIABILITY, FUNCTION OR DESIGN OR OTHERWISE.

Vishay Intertechnology, Inc., its affiliates, agents, and employees, and all persons acting on its or their behalf (collectively, "Vishay"), disclaim any and all liability for any errors, inaccuracies or incompleteness contained in any datasheet or in any other disclosure relating to any product.

Vishay makes no warranty, representation or guarantee regarding the suitability of the products for any particular purpose or the continuing production of any product. To the maximum extent permitted by applicable law, Vishay disclaims (i) any and all liability arising out of the application or use of any product, (ii) any and all liability, including without limitation special, consequential or incidental damages, and (iii) any and all implied warranties, including warranties of fitness for particular purpose, non-infringement and merchantability.

Statements regarding the suitability of products for certain types of applications are based on Vishay's knowledge of typical requirements that are often placed on Vishay products in generic applications. Such statements are not binding statements about the suitability of products for a particular application. It is the customer's responsibility to validate that a particular product with the properties described in the product specification is suitable for use in a particular application. Parameters provided in datasheets and / or specifications may vary in different applications and performance may vary over time. All operating parameters, including typical parameters, must be validated for each customer application by the customer's technical experts. Product specifications do not expand or otherwise modify Vishay's terms and conditions of purchase, including but not limited to the warranty expressed therein.

Except as expressly indicated in writing, Vishay products are not designed for use in medical, life-saving, or life-sustaining applications or for any other application in which the failure of the Vishay product could result in personal injury or death. Customers using or selling Vishay products not expressly indicated for use in such applications do so at their own risk. Please contact authorized Vishay personnel to obtain written terms and conditions regarding products designed for such applications.

No license, express or implied, by estoppel or otherwise, to any intellectual property rights is granted by this document or by any conduct of Vishay. Product names and markings noted herein may be trademarks of their respective owners.

# **Mouser Electronics**

Authorized Distributor

Click to View Pricing, Inventory, Delivery & Lifecycle Information:

# Vishay:

TFPT1206L5000FP TFPT0603L1001FV TFPT0805L3901FV TFPT0603L1002JV TFPT0603L1000FV   TFPT1206L4700FV TFPT0603L1501FV TFPT0805L8200FV TFPT1206L5000FV TFPT1206L1002JV   TFPT1206L1002FV TFPT0805L1001JV TFPT0805L1001FV TFPT0805L1501FV TFPT1206L5601FV   TFPT1206L1002JFV TFPT0805L1001JP TFPT0603L1000FP TFPT0805L1501FY TFPT1206L5601FV   TFPT1206L1002JP TFPT0805L3901FM TFPT0805L2201FM TFPT0805L4701FM TFPT0603 560 1% TFPT1206 100   1% TFPT1206 10K 1%TR TFPT1206 220 1% TFPT0805L1001JV TFPT0805L1001JV TFPT0805L1001JV   TFPT0603L2200FV TFPT0603L8200FV TFPT0805L1000JV TFPT0805L1001JV TFPT0805L1001JV   TFPT1206L6801FV TFPT0603L1200FV TFPT0603L1200FV TFPT0603L1200FV TFPT0603L1200FV   TFPT0805L1000FV TFPT0805L1001FM TFPT0805L3301FM TFPT0603L2200FM TFPT0603L4700FM   TFPT0805L1000FV TFPT0805L1001FM TFPT0805L3301FM TFPT0805L4700FM TFPT0805L6800FM
TFPT1206L1002FV TFPT0805L1001JV TFPT0805L1001FV TFPT1206L5601FV   TFPT0805L1001FY TFPT0805L1001JP TFPT0603L1000FP TFPT0805L1501FY TFPT1206L5601FY   TFPT1206L1002JP TFPT0805L3901FM TFPT0805L2201FM TFPT0805L4701FM TFPT0603 560 1% TFPT1206 100   1% TFPT1206 10K 1%TR TFPT1206 220 1% TFPT0805L5001FV TFPT0603L1001DV TFPT0603L1001JV   TFPT0603L2200FV TFPT0603L8200FV TFPT0805L1000JV TFPT0805L1801FV TFPT0805L5001JV   TFPT1206L6801FV TFPT0603L1200FV TFPT0603L1200FV TFPT0603L1200FV TFPT0603L1200FM
TFPT0805L1001FY   TFPT0805L1001JP   TFPT0603L1000FP   TFPT0805L1501FY   TFPT1206L5601FY     TFPT1206L1002JP   TFPT0805L3901FM   TFPT0805L2201FM   TFPT0805L4701FM   TFPT0603 560 1%   TFPT1206 100     1%   TFPT1206 10K 1%TR   TFPT1206 220 1%   TFPT0805L5001FV   TFPT0603L1001DV   TFPT0603L1001JV     TFPT0603L2200FV   TFPT0603L8200FV   TFPT0805L1000JV   TFPT0805L1801FV   TFPT0805L5001JV     TFPT1206L6801FV   TFPT0603L1200FV   TFPT0603L1500FM   TFPT0603L2200FM   TFPT0603L4700FM
TFPT1206L1002JP   TFPT0805L3901FM   TFPT0805L2201FM   TFPT0805L4701FM   TFPT0603 560 1%   TFPT1206 100     1%   TFPT1206 10K 1%TR   TFPT1206 220 1%   TFPT0805L5001FV   TFPT0603L1001DV   TFPT0603L1001JV     TFPT0603L2200FV   TFPT0603L8200FV   TFPT0805L1000JV   TFPT0805L1801FV   TFPT0805L5001JV     TFPT1206L6801FV   TFPT0603L1200FV   TFPT0603L1500FM   TFPT0603L2200FM   TFPT0603L4700FM
1% TFPT1206 10K 1%TR TFPT1206 220 1% TFPT0805L5001FV TFPT0603L1001DV TFPT0603L1001JV   TFPT0603L2200FV TFPT0603L8200FV TFPT0805L1000JV TFPT0805L1801FV TFPT0805L5001JV   TFPT1206L6801FV TFPT0603L1200FV TFPT0603L1500FM TFPT0603L2200FM TFPT0603L4700FM
TFPT0603L2200FV   TFPT0603L8200FV   TFPT0805L1000JV   TFPT0805L1801FV   TFPT0805L5001JV     TFPT1206L6801FV   TFPT0603L1200FV   TFPT0603L1500FM   TFPT0603L2200FM   TFPT0603L4700FM
TFPT1206L6801FV   TFPT0603L1200FV   TFPT0603L1500FM   TFPT0603L2200FM   TFPT0603L4700FM
TFPT0805L1000FV TFPT0805L1001FM TFPT0805L3301FM TFPT0805L4700FM TFPT0805L6800FM
TFPT1206L1001FM TFPT1206L1002FM TFPT1206L2200FM TFPT1206L4700FM TFPT1206L4701FM
TFPT1206L6801FM TFPT0805L1801FM TFPT0603L1000JM TFPT0603L3900JM TFPT0603L6800KV
TFPT0805L1201FM TFPT0805L1801JM TFPT0805L2201JM TFPT0805L2701FM TFPT0805L3301JM
TFPT0805L3901JM TFPT0805L4701JM TFPT0805L6800JM TFPT1206L1002JM TFPT1206L2201JM
TFPT1206L3901JM TFPT1206L5601JM TFPT0805L1001JM TFPT0805L1501FM TFPT0603L3300FM
TFPT0603L1001FM TFPT0603L8200FY TFPT1206L1000FZ TFPT0603L5600FZ TFPT1206L2200FZ
TFPT0603L1500FV TFPT0603L3300FV TFPT0805L2201FV TFPT0805L3301FV TFPT0805L4701FV
TFPT1206L2200FV TFPT0805L1200FV TFPT1206L1001FV TFPT1206L6800FV TFPT0603L3900FV
TFPT0805L1800FV TFPT1206L3900FV