Features

Unregulated

Converters

• Industry standard pinout

- 1kVDC/1s or 2kVDC/1s isolation option
- Efficiency up to 85%
- Optional continuous short circuit protection
- Fully encapsulated
- UL94V-0 package material

RECOM DC/DC Converter

RE

1 Watt SIP7 Single Output







UL60950-1 certified CAN/CSA-C22.2 No 60950-1 certified IEC/EN60950-1 certified EN55032 compliant CB report

Description

The RE DC/DC converters are typically used in general purpose power isolation and voltage matching applications, and feature a full industrial operating temperature range of -40° C to $+85^{\circ}$ C without derating.

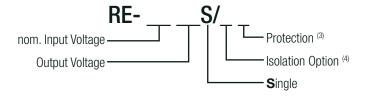
Selection Guide					
Part Number	nom. Input Voltage [VDC]	Output Voltage [VDC]	Output Current [mA]	Efficiency typ. ⁽¹⁾ [%]	max. Capacitive Load ⁽²⁾ [μF]
RE-xx3.3S (3,4)	3.3, 5, 12, 15, 24	3.3	303	75	2200
RE-xx05S (3,4)	3.3, 5, 12, 15, 24	5	200	78-80	2200
RE-xx09S (3,4)	3.3, 5, 12, 15, 24	9	111	78-80	1000
RE-xx12S (3,4)	3.3, 5, 12, 15, 24	12	83	80-84	470
RE-xx15S (3,4)	3.3, 5, 12, 15, 24	15	66	80-84	470
RE-xx24S (3,4)	3.3, 5, 12, 15, 24	24	42	78-85	220

Notes:

Note1: Efficiency is tested at nominal input and full load at +25°C ambient

Note2: Max Cap Load is tested at nominal input and full resistive load and is defined as the capacitive load that will allow start up in under 1s without damage to the converter

Model Numbering



Notes:

Note3: standard part is without Continuous Short Circuit Protection add suffix "/P" for Continuous Short Circuit Protection

Note4: add suffix "/H" for 2kVDC/1s Isolation

or add suffix "/HP" for 2kVDC/1s Isolation and Continuous Short Circuit Protection

Ordering Examples:

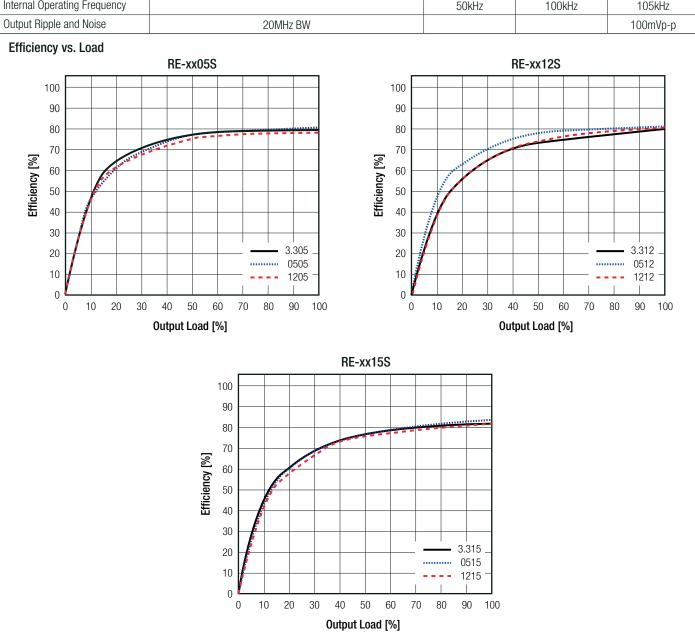
RE-123.3S/P: 12V Input Voltage, 3.3V Output Voltage, Single Output with continuous short circuit protection RE-0509S/HP: 5V Input Voltage, 9V Output Voltage, Single Output with 2kVDC/1s isolation and continuous short circuit protection



Series

Specifications (measured @ Ta= 25°C, nom. Vin, full load otherwise stated)

BASIC CHARACTERISTICS				
Parameter	Condition	Min.	Тур.	Max.
Internal Input Filter				capacitors
Input Voltage Range			±10%	
Minimum Load (5)		0%		
Internal Operating Frequency		50kHz	100kHz	105kHz
Output Ripple and Noise	20MHz BW			100mVp-p



Parameter	Condition	Value
Output Accuracy		±5.0% max.
Line Regulation	low line to high line	±1.2% of 1.0% Vin typ.



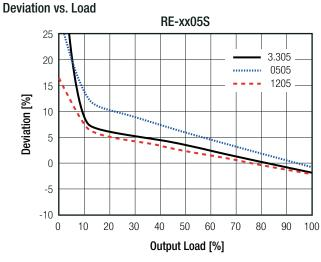
Series

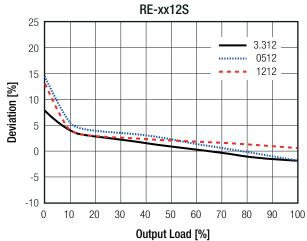
Specifications (measured @ Ta= 25°C, nom. Vin, full load otherwise stated)

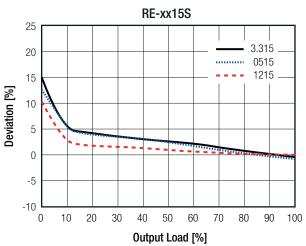
Parameter	Condition		Value
		3.3Vout	20.0% max.
Load Regulation (5)	10% to 100% load	5Vout	15.0% max.
		9, 12, 15, 24Vout	10.0% max.

Notes:

Note5: Operation below 10% load will not harm the converter, but specifications may not be met







PROTECTIONS				
Parameter		Туре	Value	
Short Circuit Protection (SCP)		without suffix with suffix "/P"		1 second continuous
Isolation Voltage (6)	I/P to O/P	without suffix	tested for 1 second rated for 1 minute	1kVDC 500VAC/60Hz
Isolation voltage	1/F to 0/F	with suffix "/H"	tested for 1 second rated for 1 minute	2kVDC 1kVAC/60Hz
Isolation Resistance				10G Ω min.
Isolation Capacitance				20pF min. / 75pF max.
Insulation Grade				basic (IEC/EN60950-1) functional (UL60950-1)

Notes:

Note6: For repeat Hi-Pot testing, reduce the time and/or the test voltage

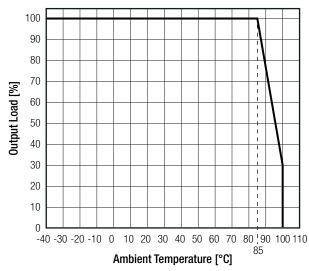
Note7: Refer to local safety regulations if input over-current protection is also required. Recommended fuse: slow blow type



Series

Specifications (measured @ Ta= 25°C, nom. Vin, full load otherwise stated)

ENVIRONMENTAL			
Parameter	Condition		Value
Operating Temperature Range	full load @ free air convection	(see graph)	-40°C to +85°C
Maximum Case Temperature			+105°C
Temperature Coefficient			±0.03%/K typ.
Operating Altitude			2000m
Operating Humidity	non-condensing		95% RH max.
Pollution Degree			PD2
MTBF	according to MIL-HDBK-217F, G.B.	+25°C +85°C	16400 x 10 ³ hours 8600 x 10 ³ hours
Derating Graph (@ free air convection)	100		



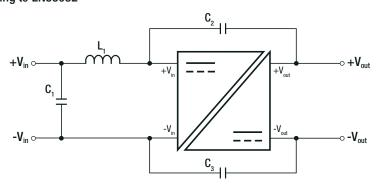
SAFETY AND CERTIFICATIONS				
Certificate Type (Safety)	Report / File Number	Standard		
Information Technology Equipment, General Requirements for Safety	SPCLVD1602031	IEC60950-1:2005, 2nd Edition + A2:2013 EN60950-1:2006 + A2:2013		
Information Technology Equipment, General Requirements for Safety	E358085-A4-UL	UL60950-1, 2nd Edition:2007 CAN/CSA C22.2 No. 60950-1-03, 2nd Edition:2007		
Information Technology Equipment, General Requirements for Safety (CB)	E322406-A4-CB-1	IEC60950-1:2005, 2nd Edition		
EAC	RU-AT.49.09571	TP TC 004/2011		
RoHS 2+		RoHS-2011/65/EU + AM-2015/863		
EMC Compliance	Condition	Standard / Criterion		
Electromagnetic compatibility of multimedia equipment -	with external filter	EN55032, Class A		
Emission requirements	(refer to "EMC Filter Suggestion" below)	EN55032, Class B		
continued on next page				



Series

Specifications (measured @ Ta= 25°C, nom. Vin, full load otherwise stated)

EMC Filter Suggestion according to EN55032



Component List Class A

MODEL	C1	L1	C2 (safety)	C3 (safety)
RE-0505S				N/A
RE-0512S	4.7µF	NI/A	NI/A	N/A
RE-2405S	50V MLCC	N/A	N/A	N/A
RE-2415S				2.2nF

Component List Class B

MODEL	C1	L1	C2 (safety)	C3 (safety)
RE-0505S				
RE-0512S	10μF	22µH choke	1005	22055
RE-2405S	100V MLCC	RLS-226	100pF	330pF
RE-2415S				

Notes:

Note8: Filter suggestions are valid for indicated part numbers only. For other part numbers, please contact RECOM tech support for advice

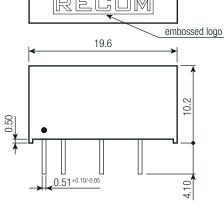
DIMENSION AND PHYSICAL CHARACTERISTICSParameterTypeValueMaterialcasenon-conductive black plastic, (UL94 V-0)Materialpottingepoxy, (UL94 V-0)PCBFR4, (UL94 V-0)Dimension (LxWxH)19.6 x 6.0 x 10.2mmWeight2.2g typ.

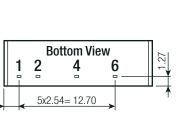
Dimension Drawing (mm)

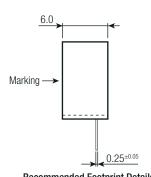
2.0

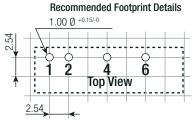












Pinning Information

Pin #	Single
1	+Vin
2	-Vin
4	-Vout
6	+Vout

Tolerance: $xx.x = \pm 0.5mm$ $xx.xx = \pm 0.25mm$



Series

Specifications (measured @ Ta= 25°C, nom. Vin, full load otherwise stated)

PACKAGING INFORMATION		
Parameter	Туре	Value
Packaging Dimension (LxWxH)	tube	520.0 x 16.0 x 9.0mm
Packaging Quantity	tube	25pcs
Storage Temperature Range		-55°C to +125°C
Storage Humidity		95% RH max.

The product information and specifications may be subject to changes even without prior written notice. The product has been designed for various applications; its suitability lies in the responsibility of each customer. The products are not authorized for use in safety-critical applications without RECOM's explicit written consent. A safety-critical application is an application where a failure may reasonably be expected to endanger or cause loss of life, inflict bodily harm or damage property. The applicant shall indemnify and hold harmless RECOM, its affiliated companies and its representatives against any damage claims in connection with the unauthorized use of RECOM products in such safety-critical applications.

www.recom-power.com REV.: 1/2019 EC0-6

Mouser Electronics

Authorized Distributor

Click to View Pricing, Inventory, Delivery & Lifecycle Information:

RECOM:

RE-0505S/H RE-0505S/HP RE-0505S/P RE-0509S RE-0509S/H RE-0509S/HP RE-0509S/P RE-0512S/H RE-0512S/H RE-0512S/HP RE-0512S/P RE-0512S/P RE-0515S/HP RE-0515S/HP RE-0515S/P RE-0524S/P RE-0524S/H RE-0512S/HP RE-0515S/HP RE-0515S/P RE-0524S/P RE-0524S/H RE-0524S/H RE-0524S/HP RE-0524S/P RE-053.3S/P RE-1205S/HP RE-1205S/HP RE-1205S/HP RE-1205S/P RE-1209S/P RE-1209S/P RE-1209S/P RE-1209S/P RE-1209S/P RE-1212S/H RE-1212S/HP RE-1212S/P RE-1215S/P RE-1215S/P RE-1215S/P RE-1215S/P RE-1215S/P RE-1224S/P RE-1224S/HP RE-1224S/P RE-123.3S/P RE-123.3S/P RE-1505S/P RE-1505S/H RE-1505S/P RE-1505S/P RE-1509S/P RE-1509S/P RE-1515S/P RE-1512S/P RE-1512S/P RE-1512S/P RE-1515S/P RE-1515S/P RE-1515S/P RE-1515S/P RE-1515S/P RE-1515S/P RE-1515S/P RE-1515S/P RE-1524S/P RE-1524S/P RE-153.3S/P RE-153.3S/P RE-2405S/P RE-2405S/P RE-2409S/P RE-2409S/P RE-2409S/P RE-2415S/P RE-2412S/P RE-2412S/P RE-2415S/P RE-243.3S/P RE-2415S/P RE-2415S/P RE-243.3S/P RE-243.3S/P RE-243.3S/P RE-243.3S/P RE-243.3S/P RE-243.3S/P RE-243.3S/P RE-243.3S/P RE-3.309S/P RE-3.309S/P