
3M[™] Connector for CFast[™] Card

7G24 Series



- Headers mate with both CFast[™] Type I and Type II cards
- Extended guide rails enable accurate and easy card insertion
- Single row surface mount solder tails facilitate auto placement and IR soldering
- Optional 2 mm board standoff enables board population
- Meets CFA standards for known compatibility and reliability
- Optional ejector and card retainer can be purchased pre-assembled or separately
- Integral side solder tab with card grounding feature and also prevent the card from 'flying' out of header during ejection
- See the Regulatory Information Appendix (RIA) in the "RoHS compliance" section of www.3Mconnector.com for compliance information (RIA E1 & C1 apply)

Date Modified: May 12, 2010

TS-2329-A Sheet 1 of 4

Physical

Insulation:

Material: High Temperature Thermoplastic

Flammability: UL 94V-0 Color: Beige

Contact:

Material: Copper Alloy

Terminal Plating:

Underplating: 80μ " [2.03 μ m] Min. Nickel

Wiping Area: 15μ " or 30μ " [0.38 – 0.76 μ m] Min. Gold

Solder Tail: 100μ " [2.54 μ m] Min. Matte Tin

Electrical

Current Rating: 1.5 A per pin

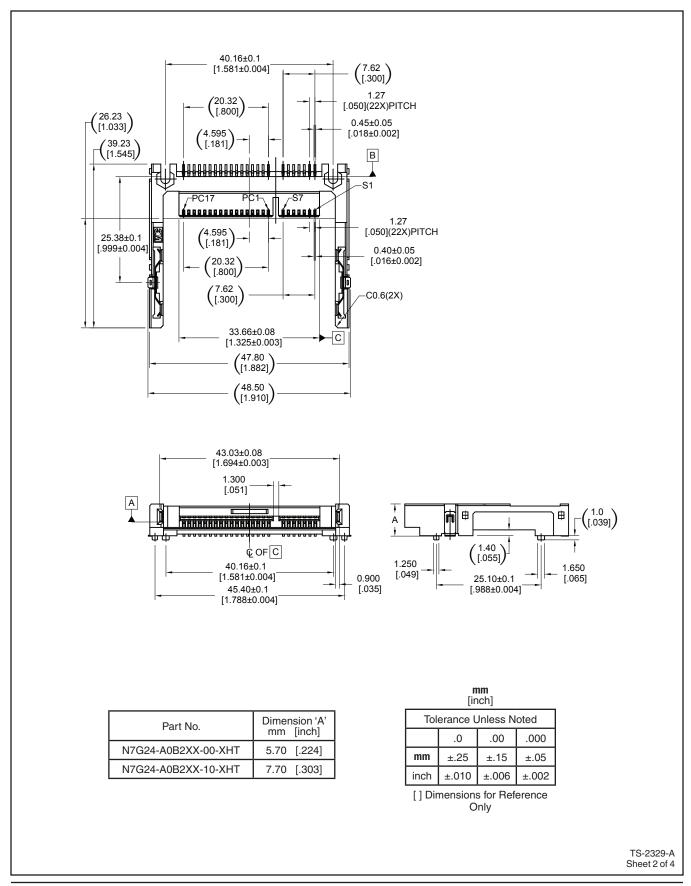
Insulation Resistance: $10^3 M\Omega$ at $500 V_{AC}$ **Withstanding Voltage:** $500 V_{AC}$ for 1 minute

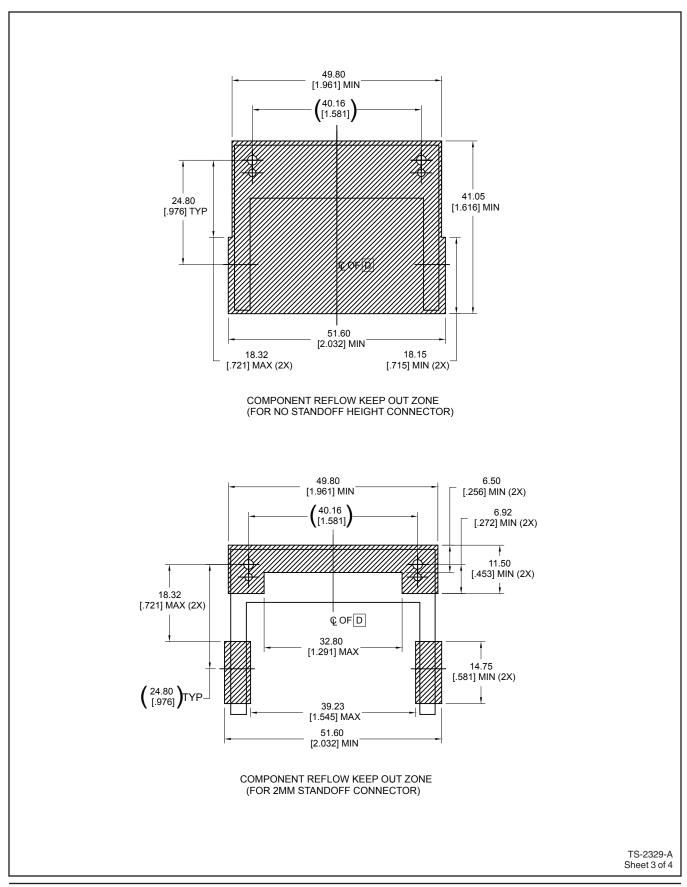
Environmental

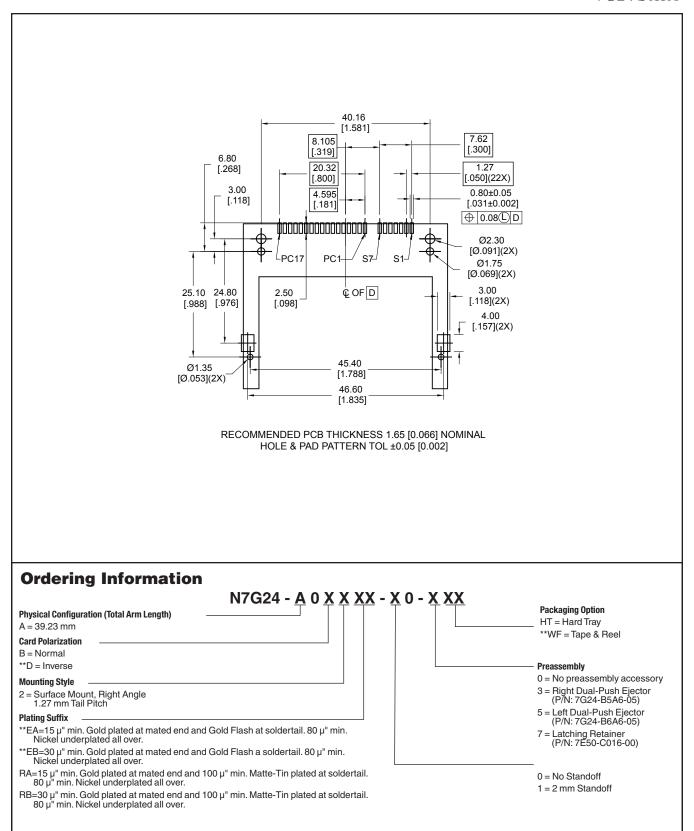
Temperature Rating: -40°C to 85°C

Process Temperature Rating: Max. 260°C (per J-STD-020C)

Moisture Sensitivity Level: 1 (per J-STD-020C)







TS-2329-A

Sheet 4 of 4

** are for future development

Important Notice All statements, technical information, and recommendations related to 3M's products are based on information believed to be reliable, but the accuracy or completeness is not guaranteed. Before using this product, you must evaluate it and determine if it is suitable for your intended application. You assume all risks and liability associated with such use. Any statements related to the product which are not contained in 3M's current publications, or any contrary statements contained on your purchase order shall have no force or effect unless expressly agreed upon, in writing, by an authorized officer of 3M. Warranty; Limited Remedy; Limited Liability. This product will be free from defects in material and manufacture for a period of one (1) year from the time of purchase. 3M MAKES NO OTHER WARRANTIES

INCLUDING, BUT NOT LIMITED TO, ANY IMPLIED WARRANTY OF MERCHANTABILITY OR FITNESS FOR A PARTICULAR PURPOSE. If this product is defective within the warranty period stated above, your exclusive remedy shall be, at 3M's option, to replace or repair the 3M product or refund the purchase price of the 3M product. Except where prohibited by law, 3M will not be liable for any indirect, special, incidental or consequential loss or damage arising from this 3M product, regardless of

3M is a trademark of 3M Company.

the legal theory asserted.

6801 River Place Blvd. Austin, TX 78726-9000

www.3Mconnector.com

U.S.A. 1-800-225-5373

3M Electronics Solutions Division

Mouser Electronics

Authorized Distributor

Click to View Pricing, Inventory, Delivery & Lifecycle Information:

3M:

N7G24-A0B2EB-10-0HT N7G24-A0B2RA-00-7HT N7G24-A0B2RB-00-0HT N7G24-A0B2RB-10-0HT N7G24-A0B2RB-00-5HT N7G24-A0B2RB-00-5HT N7G24-A0B2RB-00-5HT N7G24-A0B2RB-00-5HT N7G24-A0B2RB-10-3HT N7G24-A0B2RB-10-5HT N7G24-A0B2RB-10-7HT N7G24-A0B2RB-10-0HT-30U N7G24-A0B2RB-10-0WF