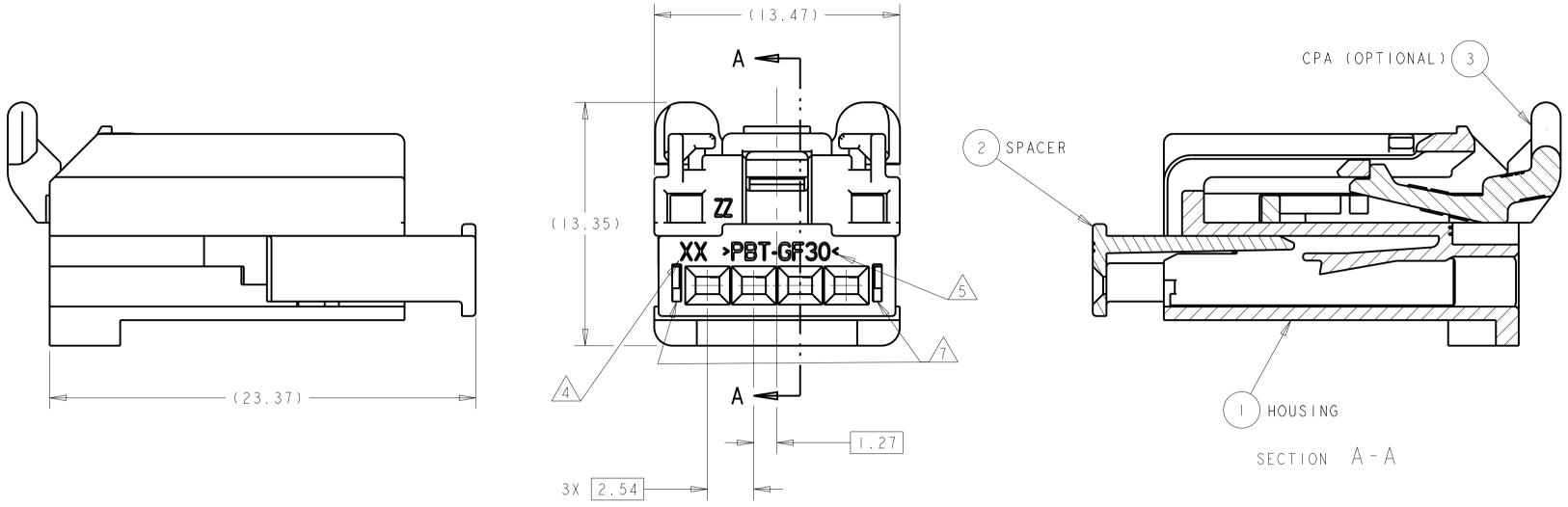
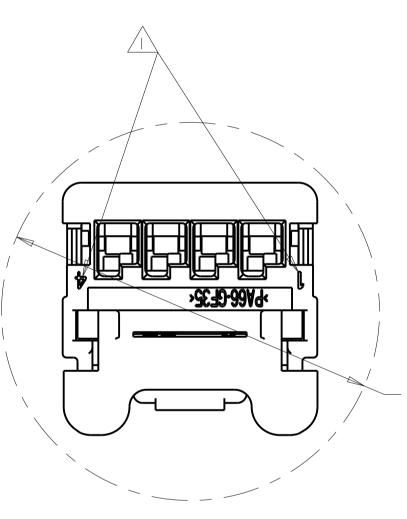


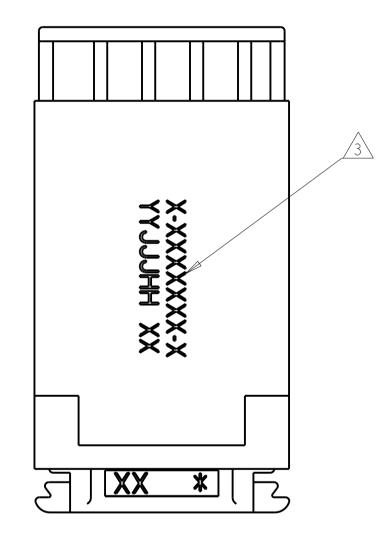
4805 (3/13)



4



WORST CASE THRU CONDITION



— (Ø20) MIN

456983-8	l 456983-7	1456983-6
	-	
		-
-	-	
-	-	-
-	-	_
		QTY

THIS	DRAWING	IS A
	DIMENSIONS	:
	mm	
	(
materia S	l EE TABLE -	-



5

3

2		

		REVISIONS			
Ρ	LTR	DESCRIPTION	DATE	DWN	APVD
	ΕI	REVISED PER ECO-12-009124	15MAY2012	DD	RL
	E 2	REVISED PER ECO-14-016022	230CT2014	DD	RL

 \triangle CIRCUIT IDENTIFICATION NUMBERS, LOCATED AS SHOWN.

2. SPACER AND CPA ARE SHIPPED IN PRE-ASSEMBLED POSITION.

 $\widehat{}$ Part number, date code and work center location .

👍 CAVITY ID.

▲ MATERIAL IDENTIFICATION.

6. PACKING: CONNECTOR ASSEMBLIES BULK PACKAGED IN CARDBOARD BOX.

 \triangle optional slots for mold construction.

▲ 45° LEAD IN ANGLE OPTIONAL TYPICAL FOR ALL KEYS.

- 9. SPACER IS SHIPPED IN PRE-LOADED POSITION. SOME SPACERS MAY BECOME FULLY SEATED DURING SHIPPING. USE TE INSTRUCTION SHEET 408-10104 TO REPOSITION SPACER BACK TO IT'S PRE-LOADED POSITION.
- IO. REFER TO TE INSTRUCTION SHEET 408-8599 FOR PROPER CONTACT ASSEMBLY/DISASSEMBLY AND CONNECTOR MATING/ UN-MATING PROCEDURE.

456983-5 456983-4 456983-3 456983-2 456983-1	< ASSEMBLY PN			
- - -	СРА	>PBT-GF20<	R E D	3
	SPACER	>PBT-GF30<	R E D	2
	HOUSING; KEY D	>PA66-GF35<	BLACK	
	HOUSING; KEY C	>PA66-GF35<	BLACK	
-	HOUSING; KEY B	>PA66-GF35<	BLACK	
	HOUSING; KEY A	>PA66-GF35<	BLACK	
' REQ'D PER ASSY	DESCRIPTION	MATERIAL	COLOR	I T E M N O
F	PARTS LIST			,
CONTROLLED DOCUMENT. TOLERANCES UNLESS OTHERWISE SPECIFIED: 0 PLC ±- 1 PLC ±- 2 PLC ±- 3 PLC ±- 4 PLC ±- FINISH - CUSTOMER D	SER 1 3DEC 2006 SER GET EC SIZE CAGE COD A 1 0 0 7 7	IX4 POSITI FEMALE CONNECT ASSEMBL e drawing no 9 C = 1456983	Y	ED TRICTED TO -

Mouser Electronics

Authorized Distributor

Click to View Pricing, Inventory, Delivery & Lifecycle Information:

TE Connectivity: <u>1456983-1</u>