

№ 833H



>>> Features

- ☐ Miniature PCB baby sugar cube relay.☐ General purpose application.
- ☐ 10A 277VAC, 15A 125VAC ratings.

4. C

V

S

5. \square

SPNO, SPNC, SPDT and sealed flux free & sealed

-- Flux tight

-- Sealed type

-- Sealed type washable

-- Coil voltage (please refer to the coil rating data for the availability)

☐ Comply with RoHS-Directive 2011/65/EU.

>>> Type List

Terminal	Contact	UL Insulation system approval	Designation (provided with)		
style	form		Flux tight	Sealed type	Sealed type washable
PCB terminal	1A (SPNO)		833H-1A-C	833H-1A-V	833H-1A-S
		F	833H-1A-F-C	833H-1A-F-V	833H-1A-F-S
	1C (SPDT)		833H-1C-C	833H-1C-V	833H-1C-S
		F	833H-1C-F-C	833H-1C-F-V	833H-1C-F-S

>>> Ordering Information

1.833H -- Basic series designation

2. 1A -- Single pole normally open

1B -- Single pole normally closed

1C -- Single pole double throw

3. Blank -- Standard type

F -- Class F

type washable are available.

>>> Contact Rating

Resistive load NO:10A 125VAC, 7A 250VAC, 7A 30VDC; NC:7A	\ 250VAC
--	----------

>>> Coil Rating (DC)

Rated	Rated current	Coil resistance	Max. continuous	Pick up	Drop out	Power consumption
voltage	±10 % at 23°C	±10 % at 23°C	voltage	voltage(Max.)	voltage(Min.)	at rated
(V)	(mA)	(Ω)	at 70°C	at 23°C	at 23°C	voltage
3	120	25				
4	91	44				
5	72	70				
6	60	100	150 % of	75 % of	10 % of	anney 0.26W
9	40	225	rated	rated	rated	approx. 0.36W
12	30	400	voltage	voltage	voltage	
24	15	1600				
36	10	3600				
48	9.4	5120				approx. 0.45W



>>> Specification

Contact material	AgSnO alloy		
Contact resistance (1)	100mΩ Max. (1A/6VI	DC by 4 pipes mΩ meter)	
Operate time (1)	10ms Max.		
Release time (1)	5ms Max.		
Insulation resistance (1)	100MΩ Min. (DC 500V)		
Dielectric strength (1)	Between open contact : AC 750V , 50/60Hz 1 min.		
Dielectric strength V	Between contact and coil : AC 1500V , 50/60Hz 1 min.		
Vibration resistance	Operating extremes	10∼50Hz , amplitude 1.5 mm	
Vibration resistance	Damage limits	10∼50Hz , amplitude 1.5 mm	
Shock resistance	Operating extremes	10G	
Shock resistance	Damage limits	100G	
	Mechanical	10,000,000 operations (frequency 18,000 operations/hr)	
Life expectancy	Electrical	100,000 operations (frequency 1,200 operations/hr)	
Operating ambient temperature		-40~+70°C (no freezing) ⁽²⁾	
Weight		Approx. 10 g	

Note: (1) initial value

(2) -40 $\sim +$ 85 °C is available.

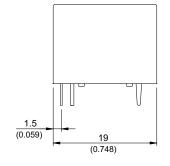
>>> Safety Approval

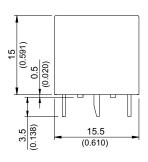
Certified	UL / CUL	TUV
File No.	E88991	R3-09754206

>>> Safety Approval Rating

UL/ CUL	TUV
15A 125VAC	12A 125VAC
10A 277VAC	7A 250VAC
7A 30VDC	7A 30VDC
1/4HP 125/250VAC (NC)	4A 250VAC cosφ0.3
1/3HP 125/250VAC (NO)	

>>> Outline Dimensions







833H

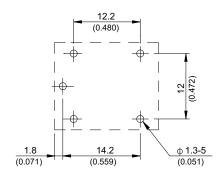
>>> Wiring Diagram BOTTOM VIEW



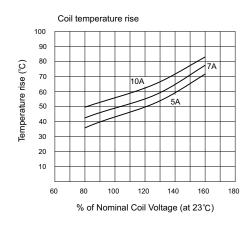


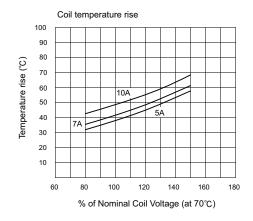


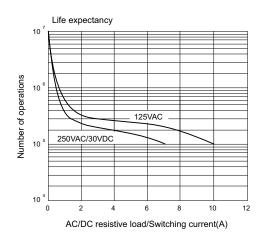
>>> PC Board Layout BOTTOM VIEW

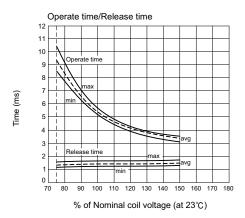


>>> Engineering Data









Mouser Electronics

Authorized Distributor

Click to View Pricing, Inventory, Delivery & Lifecycle Information:

Song Chuan:

 833H-1C-S-5VDC
 833H-1A-C-12VDC
 833H-1A-C-12VDC
 833H-1A-C-24VDC
 833H-1A-C-5VDC
 833H-1A-C-9VDC

 833H-1A-S-12VDC
 833H-1A-S-18VDC
 833H-1A-S-24VDC
 833H-1A-S-48VDC
 833H-1A-S-5VDC
 833H-1A-S-9VDC

 833H-1C-C-48VDC
 833H-1C-C-5VDC
 833H-1C-C-6VDC
 833H-1C-C-9VDC
 833H-1C-S-15VDC
 833H-1C-S-18VDC

 833H-1C-S-20VDC
 833H-1C-S-36VDC
 833H-1C-S-48VDC
 833H-1C-S-6VDC
 833H-1C-S-9VDC
 833H-1C-C-12VDC
 833H-1A-F-S-24VDC

 833H-1A-F-C-24VDC
 833H-1C-S-24VDC
 833H-1C-F-C-12VDC
 833H-1A-F-S-12VDC
 833H-1A-F-C-12 VDC
 833H-1C-F-S-12 VDC