

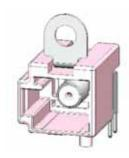


Compact Coaxial Connectors for Digital Radio

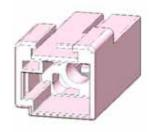
CE2 Series (50 Ω)

CONNECTOR MB-0258-1 April 2013

RoHS Compliant







Board Connector

Cable Connector

Relay Connector

JAE has developed the CE2 Series (50 Ω) connector for digital radio as an addition to the existing CE2 Series (75 Ω) coaxial connector for automotive antenna applications.

Digital radio popularity is primarily in Europe and the United States, but the CE2 Series (50 Ω) can also be used for terrestrial digital television broadcast applications.

The CE2 Series is now available in three developed pin count variations: coaxial 1 position, coaxial 2 position, and coaxial 1 position with terminal 1 position.

Having equivalent performance with the existing CE2 Series and enhanced terminal pulling endurance and noise resistance, this product was made to satisfy a wide range of requirements.

Features

- ■Applicable frequency range is up to 1.5 GHz.
- ■Compact type available in three developed pin count variations. Board type has brackets for screw fixing to panel. (Not available for coaxial 2 position type.)
- ■Noise resistance enhanced by an outer terminal structure that covers entire cable core area.
- Meets the performance requirements for an automotive connector.

General Specifications

■No. of Contacts: coaxial 1 pos., coaxial 2 pos., coaxial 1 pos.+ power terminal 1 pos.

■Applicable Frequency: DC to 1.5GHz

■Characteristic Impedance: 50 Ω

■VSWR: 1.8 max.

■Insertion Loss: 1.0 dB max.

■Dielectric Withstanding Voltage: AC1000Vr.m.s. (per minute)

■Insulation Resistance: 100M Ω min.

■Applicable Cable: 1.5DS-QEHV or 1.5D-2V equivalent coaxial wire

Ordering Information (Connector, Housing)

CE2

Series

Connector and Housing Shape

A: Cable Housing
G: Relay Housing
S: Board Connector

Coaxial Terminal

1: 1 Contact

2: 2 Contacts

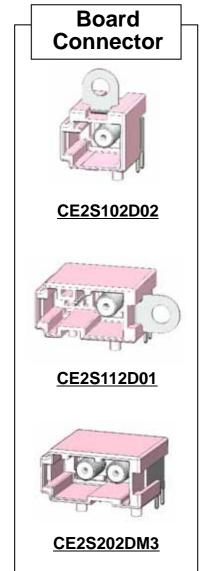
* * * * Modification Code $00 \sim$ C: 75Ω D: 50Ω Z: Other

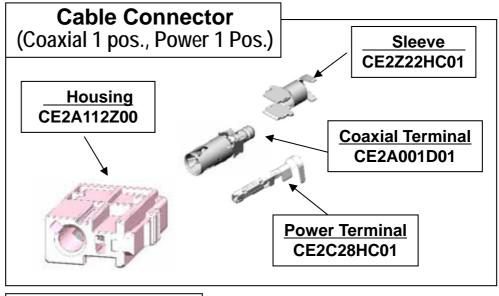
Mating Key Modification Code $1 \sim$ Terminal for Power

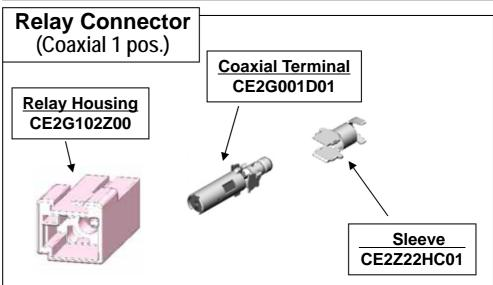
0: No

1: 1 Contact

Connector Configuration

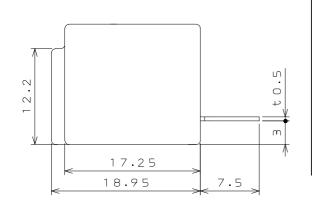




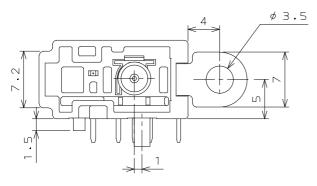


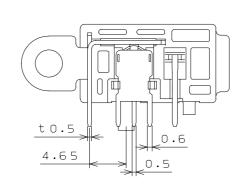
Board Connector

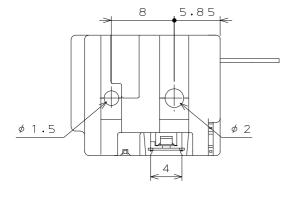
CE2S112D01 (Coaxial 1 pos., Power Terminal 1 pos., With Side Bracket)

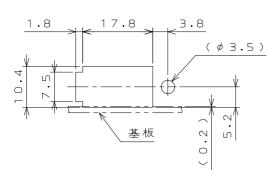


Component	Material / Finish	
Housing	30% GF PBT (Color: Light pink)	
Inner Terminal	Copper alloy /	
(Coaxial)	Contact area: Au plating over Ni	
	Solder area: Sn plating over Ni	
Outer Terminal	Copper alloy / Sn plating	
(Coaxial)		
Power Terminal	Copper alloy / Sn plating	
Bracket	Copper alloy / Sn plating	

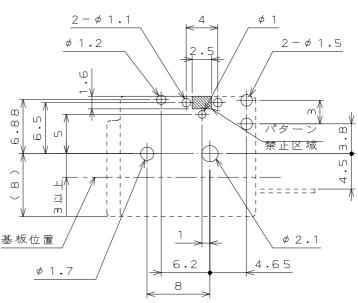








<u>PANEL HOLE PATTERNS(REF.</u>) パネル取付穴寸法(参考)

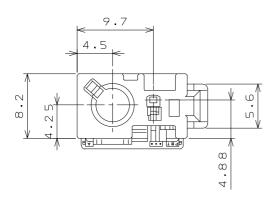


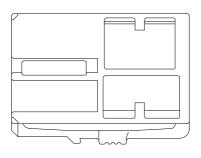
<u>P.C.B. LAYOUT・MOUNTING SIDE(REF.)</u> 基板取付穴寸法(参考・装着面)

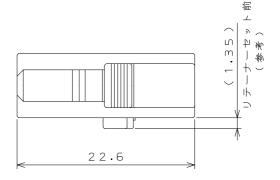
Housing

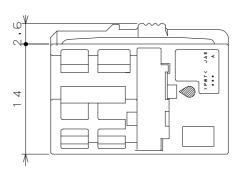
CE2A112Z00 (Coaxial 1 pos., Power Terminal 1pos.)

Component	Material / Finish
Housing	PBT (Color: Light pink)
Retainer	PBT (Color: Gray)





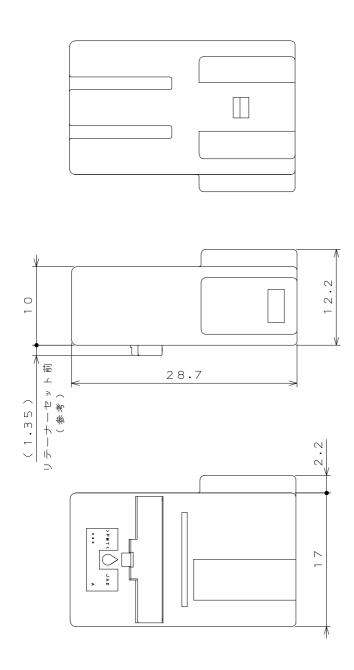


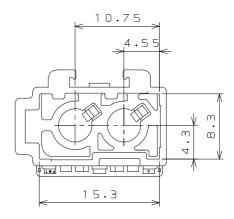


Relay Housing

CE2G202Z00 (Coaxial 2 pos.)

Component	Material / Finish
Housing	PBT (Color: Light pink)
Retainer	PBT (Color: Gray)

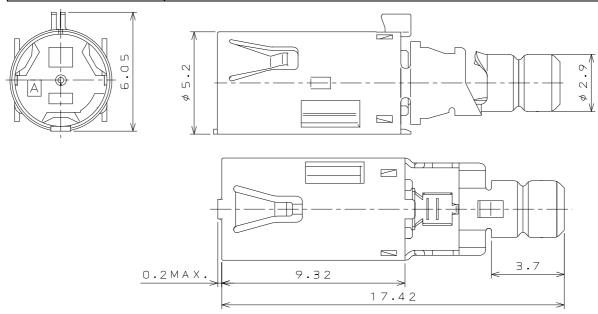




Terminal

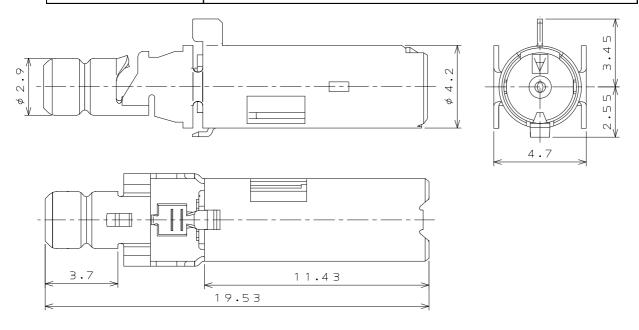
CE2A001D01 Coaxial Terminal (for Cable)

Component	Material / Finish
Inner Housing	30% GF SPS (Color: Light blue)
Inner Terminal	Copper alloy / Contact area: Au plating over Ni Terminal area: Reflow Sn plating over Ni
Outer Terminal	Copper alloy / Sn plating



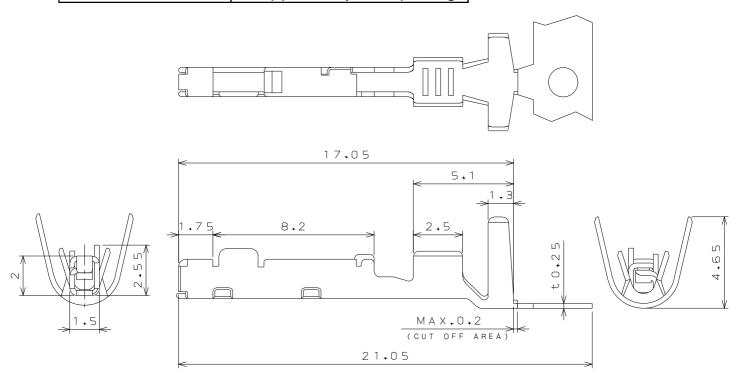
CE2G001D01 Coaxial Terminal (for Relay)

Component	Material / Finish
Inner Housing	30%GF SPS (Color: Light blue)
Inner Terminal	Copper alloy / Contact area: Au plating over Ni Terminal area: Reflow Sn plating over Ni
Outer Terminal	Copper alloy / Sn plating



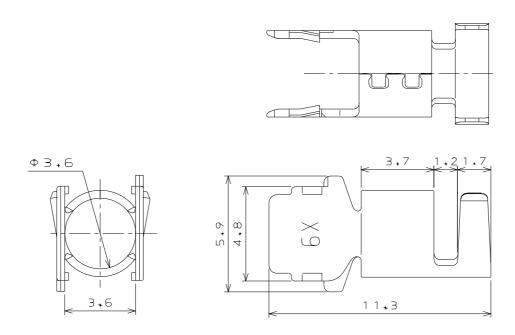
CE2C28HC01 Power Terminal (for Cable)

Component	Material / Finish
Power Terminal	Copper alloy / Sn plating



CE2Z22HC01 (Sleeve)

Component	Material / Finish
Sleeve	Copper alloy / Sn plating



Product Line-up

Configuration	Part Number	SJ Drawing	Features	
Deard	CE2S102D02	SJ111024	Coaxial 1 pos., Bracket (Upward)	
Board Connector	CE2S112D01	SJ111025	Coaxial 1 pos., Power 1 pos., Bracket (Sideway)	
Connector	CE2S202DM3	SJ112959	Coaxial 2 pos., Without bracket	
	CE2A102Z00	SJ111022	Coaxial 1 pos.	
Housing	CE2A112Z00	SJ111023	Coaxial 1 pos., Power 1 pos.	
	CE2A202Z00	SJ112958	Coaxial 2 pos.	
Relay	CE2G102Z00	SJ113866	Coaxial 1 pos.	
Housing	CE2G202Z00	SJ112960	Coaxial 2 pos.	
	CE2A001D01	SJ111021	Coaxial Terminal (for Cable)	
Terminal	CE2G001D01	SJ112285	Coaxial Terminal (for Relay)	
Terrillia	CE2Z22HC01		Sleeve (for Coaxial Terminal), 2200 pcs. / Reel	
	CE2C28HC01	SJ107335	Power Terminal (for Cable), 2800 pcs. / Reel	

Crimp Tool Line-up

Terminal P/N	Applicable Cable	Semi-Automatic Crimp Applicator	
CE2A001D01	1.5DS-QEHV	350-CE2F3-2C	
Coaxial Terminal (for Cable)	1.5DS-QE11V	350-CE2F3-2C	
CE2G001D01	1.5DS-QEHV	350-CE2M3-2C	
Coaxial Terminal (for Relay)	1.5DS-QE11V	350-CEZIVIS-2C	
CE2Z22HC01	1.5DS-QEHV	HC-CE2F-2C (for CE2A001D01)	
(Sleeve)	1.5DS-QE11V	HC-CE2M-2C (for CE2G001D01)	
CE2C28HC01	HAV 0.5sq	3502-CE2D-2	
Power Terminal (for Cable)	11AV 0.554	3302-GE2D - 2	

Others

Specification

JACS-20111

Handling Instruction

JAHL-20084-5

Notice:

1. The values specified in this brochure are only for reference. The products and their specifications are subject to change without notice.

Contact our sales staff for further information before considering or ordering any of our products. For purchase, a product specification must be agreed upon.

- 2. Please contact us if you are considering use involving a quality assurance program that you specify or that is peculiar to the industry. Also contact us regarding the details of use, usage, specification before considering or ordering any of our products.
- 3. Users are requested to provide protection circuits and redundancy circuits to ensure safety of the equipment, and sufficiently review the suitability of JAE's products to the equipment.

Japan Aviation Electronics Industry, Limited

^{*} The specifications in this brochure are subject to change without notice. Please contact JAE for information.