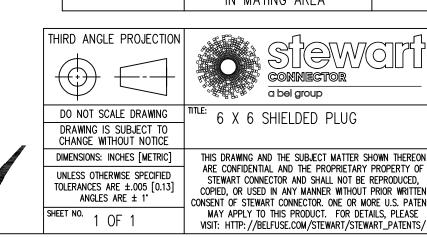
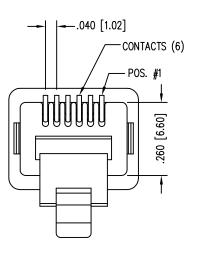
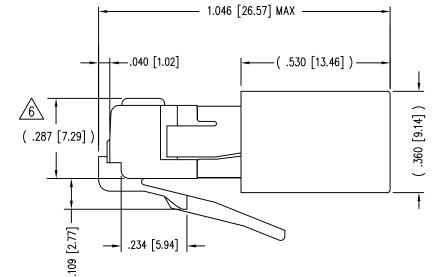


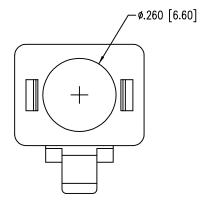
2

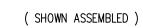


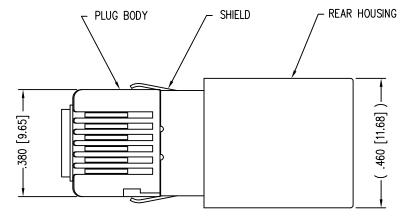
BULK











В

А

DATE	REV	ECN	APP'D. BY
1-7-15	B6	10172	TRM
3–16–16	B7	10620	TRM

В

NOTES: 1- PLUG KIT CONSISTS OF : PRE-INSERTED PLUG HOUSING & SHIELD LOAD BAR FERRULE 2- MATERIALS : FRONT HOUSING PLASTIC : CLEAR POLYCARBONATE, UL 94-VO LOAD BAR : CLEAR POLYCARBONATE, UL 94-VO SHIELD : TIN PLATED BRASS CONTACTS : PHOSPHOR BRONZE, SELECTIVE GOLD PLATING FERRULE : NICKEL OR TIN PLATED BRASS 3- CONTACTS TERMINATE STRANDED CONDUCTORS UP TO .037 [0.94] OUTSIDE DIAMETER OF INSULATION. 4- FOR PLUG SPECIFICATION SEE PR026-01. 5- DIMENSIONS & TOLERANCES COMPLY WITH TIA-1096 STANDARD 6 TERMINATED PLUG HEIGHT: .237 [6.02] ±.005 [0.13] ON CABLE 50 MICRO-INCHES [1.27um] 937-SP-360606-A151 CONTACT PLATING PART NUMBER А IN MATING AREA 11118 Susquehanna Trail South Siewari Glen Rock, PA 17327-9199 (717) 235-7512 CONNECTOR http://www.stewartconnector.com a bel group DATE 2-5-96 THIS DRAWING AND THE SUBJECT MATTER SHOWN THEREON ARE CONFIDENTIAL AND THE PROPRIETARY PROPERTY OF STEWART CONNECTOR AND SHALL NOT BE REPRODUCED, DRN BY: RS DATE 2-5-96 APPD BY: RJ COPIED, OR USED IN ANY MANNER WITHOUT PRIOR WRITTEN CONSENT OF STEWART CONNECTOR. ONE OR MORE U.S. PATENTS REV. B7 DWG NO. MAY APPLY TO THIS PRODUCT. FOR DETAILS, PLEASE CT360114

AutoCAD

Mouser Electronics

Authorized Distributor

Click to View Pricing, Inventory, Delivery & Lifecycle Information:

Bel: 937-SP-360606-A151