
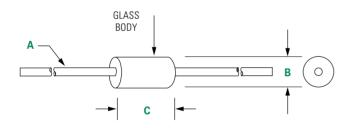


DO-41 Standard Series Glass Encapsulated Thermistors



Dimensions



Dimensions shown in inches.

А	В	С
0.0256"±0.003" Dia 22 AWG Tinned CCS 1.0" Long Min	0.110″ Max	0.170″ Max

Description

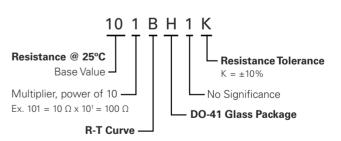
Littelfuse low cost glass encapsulated thermistors are manufactured using super stable NTC chips which are hermetically sealed in a glass (DO-41 diode style) package. The result is a device which exhibits excellent long term reliability and stability even when subjected to severe environmental or thermal conditions. Their uniform dimensions and axial lead configuration make them especially suitable for use with automatic insertion equipment.

Options

- Non-standard resistance values and tolerances
- Point matched at specified temperatures

Features

- High temperature capability to +300°C
- Hermetically sealed glass package
- Low cost
- . High voltage insulation
- **Part Numbering System**



Note: Not all combinations of Part Number codes are available. Contact Littelfuse for details.

. Tape and Reel

Packaging

- Excellent long-term stability
- Tinned CSS Lead
 Wires are Solderable
 or Weldable



DO-41 Standard Series Glass Encapsulated Thermistors

Specifications

Part Number	Resistance Ohms @25°C	*Resistance Tol. ± % @ 25°C	R-T Curve	Temperature Coefficient (% / °C) @ 25°C	Beta (K) 0-50°C	Dissipation Constant, Nominal (mW/°C)	Thermal Time Constant, Max Still Air (seconds)	Thermal Time Constant, Max Well Stirred Oil (seconds)	Temperature Rating (°C)
101BH1K	100	10	В	-3.31	2941	3	8	2	-55 to +220
501FH1K	500	10	F	-3.86	3419	3	8	2	-55 to +300
102FH1K	1000	10	F	-3.86	3419	3	8	2	-55 to +300
202JH1K	2000	10	J	-4.4	3892	3	8	2	-55 to +300
222JH1K	2252	10	J	-4.4	3892	3	8	2	-55 to +300
302JH1K	3000	10	J	-4.4	3892	3	8	2	-55 to +300
502JH1K	5000	10	J	-4.4	3890	3	8	2	-55 to +300
203RH1K	20000	10	R	-4.68	4140	3	8	2	-55 to +300
333RH1K	33000	10	R	-4.68	4140	3	8	2	-55 to +300

*Resistance tolerances of \pm 1%, 2%, and 5% are available upon request

Packaging

Packaging Option	Packaging Code	Standard Quantity	Standard	
Tape and Reel	-TR	5000	EIA-296	

Disclaimer Notice - Information furnished is believed to be accurate and reliable. However, users should independently evaluate the suitability of and test each product selected for their own applications. Littelfuse products are not designed for, and may not be used in, all applications. Read complete Disclaimer Notice at: www.littelfuse.com/disclaimer-electronics

Mouser Electronics

Authorized Distributor

Click to View Pricing, Inventory, Delivery & Lifecycle Information:

Littelfuse:

<u>302JH1K</u> <u>101BH1K</u> <u>203RH1K</u> <u>501FH1K</u> <u>202JH1K</u> <u>502JH1K</u> <u>333RH1K</u> <u>222JH1K</u> <u>102FH1K</u>