

459 Series PICO® Very Fast-Acting Surface Mount Fuse











Agency Approvals

AGENCY	AGENCY FILE NUMBER	AMPERE RANGE	
71 .	F1 E10480 0.062		
(29862	0.125 - 5A	
PS	NBK030205-E10480B	1A - 5A	

Electrical Characteristics for Series

% of Ampere Rating	Opening Time	
100%	4 hours, Minimum	
200%	1 second, Maximum	
300%	0.1 second, Maximum	

Description

The 459 Series Very Fast-Acting SMF Fuse is based on Littelfuse PICO® fuse technology, though offered in a surface mount package.

This series of devices meets the requirements of the RoHS directive.

Features

- Very Fast-Acting
- Wide current rating range: 62mA to 5A
- Wide operating temperature range
- Low temperature re-rating
- RoHS compliant

Applications

- Wireless basestation
- Network equipment
- Telecom equipment

Additional Information





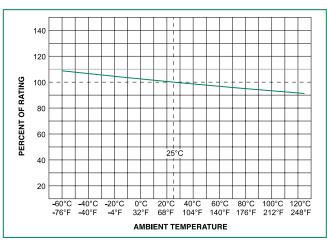


Electrical Specifications by Item

Ampere	mpere Max	N : 10 11	N INC.	Agency Approvals				
Rating (A)	Amp Code	Voltage Rating (V)	Interrupting Rating	Nominal Cold Resistance (Ohms)	Nominal Melting I ² t (A ² sec)	71	(PS E
0.062	.062	125		7.0000	0.000075	X		
0.125	.125	125		1.7000	0.00163	X	X	
0.250	.250	125	50 A @125 VAC	0.6650	0.0106	Х	Х	
0.375	.375	125		0.3950	0.0254	Х	Х	
0.500	.500	125		0.3020	0.0546	Х	Х	
0.750	.750	125		0.1750	0.155	Х	х	
1.00	001.	125		0.1280	0.281	Х	×	х
1.50	01.5	125	300 A @125 VDC	0.0816	0.650	Х	Х	Х
2.00	002.	125		0.0468	0.421	Х	Х	Х
2.50	02.5	125		0.0350	0.721	Х	×	х
3.00	003.	125		0.0290	1.23	Х	×	х
3.50	03.5	125		0.0233	1.65	Х	х	Х
4.00	004.	125		0.0197	2.35	Х	Х	х
5.00	005.	125		0.0151	3.90	Х	х	х



Temperature Re-rating Curve



Note:

 Re-rating depicted in this curve is in addition to the standard derating of 25% for continuous operation.

Soldering Parameters

Wave Soldering	260°C, 10 seconds max.	
Reflow Soldering	260°C, 30 seconds max.	

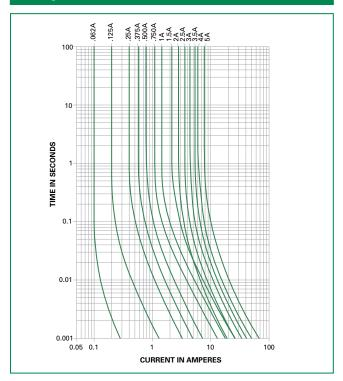
Product Characteristics

Materials	Body: Molded Thermoplastic Terminations: 100% Tin-plated Copper		
Solderability	MIL-STD-202, Method 208		
Product Marking	Body: Brand Logo, Current Rating, Voltage Rating, Series Code, Date Code, Agency Approved Logo		
Moisture Sensitivity	Level 1 J-STD - 020		
Operating Temp.	–55°C to 125°C (Consider re-rating)		
Shock	MIL-STD-202, Method 213, Test Condition I (100 G's peak for 6 msecs.)		
Vibration	MIL-STD-202, Method 201 (10–55 Hz, 0.06 inch total excursion)		
Salt Spray	MIL-STD-202, Method 101, Test Condition B (48 hours)		
Insulation Resistance (After Opening)	MIL-STD-202, Method 302, (10,000 ohms minimum at 100 volts)		
Thermal Shock	MIL-STD-202, Method 107, Test Condition B (–65 to 125°C)		
Moisture Resistance	MIL-STD-202, Method 106, High Humidity (90-98 RH), Heat (65°C)		

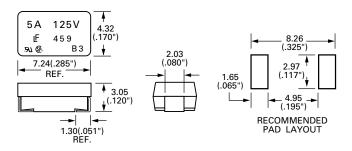
Packaging

Packaging Option	Packaging Specification	Quantity	Quantity & Packaging Code
12mm	EIA RS-481-1 (IEC 286, part 3)	500	UR
Tape and Reel		2500	ER

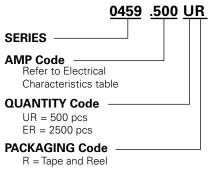
Average Time Current Curves



Dimensions



Part Numbering System



Example:

0.62 Amp product is 0459 <u>.062</u> UR (.5 Amp product shown above).