

# Metal Film Leaded Resistors, Industrial, ± 1 % Tolerance

### **FEATURES**

Dual power rating:
 P<sub>70</sub> = 0.25 W with 0.5 % stability
 P<sub>70</sub> = 0.50 W with 1.0 % stability

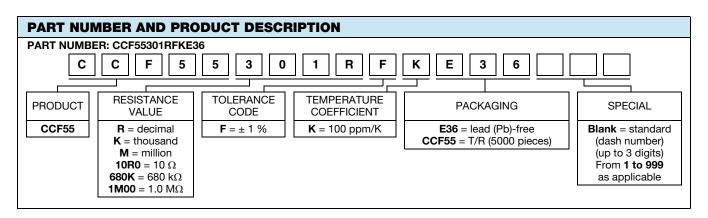


RoHS

- Temperature coefficient: ± 100 ppm/K
- Superior electrical performance
- Flame retardant epoxy conformal coating (red brown color)
- Standard 5 band color code marking for ease of identification after mounting
- Tape and reel packaging for automatic insertion (52.4 mm inside tape spacing per EIA-296-E)
- Lead (Pb)-free solder contacts
- Pure tin plating provides compatibility with lead (Pb)-free and lead containing soldering processes
- Material categorization: for definitions of compliance please see <a href="https://www.vishay.com/doc?99912"><u>www.vishay.com/doc?99912</u></a>

STANDAR	STANDARD ELECTRICAL SPECIFICATIONS						
PRODUCT	POWER RATING  P <sub>70</sub> W	LIMITING ELEMENT VOLTAGE MAX. V≅	TEMPERATURE COEFFICIENT ± ppm/K	TOLERANCE ± %	RESISTANCE RANGE $\Omega$	E-SERIES	
CCF55	0.25	250	100	1	10 to 3.01M	E96	
CCF55	0.5	250	100	1	10 to 3.01M	E96	

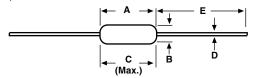
TECHNICAL SPECIFICATIONS			
PARAMETER	UNIT	CCF55	
Rated Dissipation, P <sub>70</sub>	W	0.25/0.5	
Maximum Working Voltage, U <sub>max.</sub>	V≅	≤ 250	
Insulation Voltage (1 min)	V <sub>eff</sub>	500	
Dielectric Strength	V <sub>AC</sub>	450	
Insulation Resistance	Ω	≥ 10 <sup>11</sup>	
Operating Temperature Range	°C	-65 to +165	
Terminal Strength (pull test)	lb	2	
Weight	g	0.35 max.	



Revision: 27-Apr-2021 1 Document Number: 31015



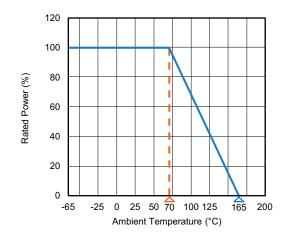
### **DIMENSIONS** in inches (millimeters)



PRODUCT	Α	В	C (Max.)	D	E
CCF55	0.245 ± 0.020	$0.090 \pm 0.008$	0.295	$0.022 \pm 0.002$	1.100 ± 0.040
	(6.22 ± 0.51)	(2.29 ± 0.20)	(7.5)	(0.58 ± 0.05)	(27.94 ± 1.02)

RESISTANCE VALUES					
Vishay CCF55 is available in the standard 96 resistance values per decade. Values are obtained from the following decade table by multiplying by powers of 10. As an example: 30.1 can represent 30.1 $\Omega$ , 301 $\Omega$ , 3.01 k $\Omega$ , 30.1 k $\Omega$ or 301 k $\Omega$ .					
10.0	14.7	21.5	31.6	46.4	68.1
10.2	15.0	22.1	32.4	47.5	69.8
10.5	15.4	22.6	33.2	48.7	71.5
10.7	15.8	23.2	34.0	49.9	73.2
11.0	16.2	23.7	34.8	51.1	75.0
11.3	16.5	24.3	35.7	52.3	76.8
11.5	16.9	24.9	36.5	53.6	78.7
11.8	17.4	25.5	37.4	54.9	80.6
12.1	17.8	26.1	38.3	56.2	82.5
12.4	18.2	26.7	39.2	57.6	84.5
12.7	18.7	27.4	40.2	59.0	86.6
13.0	19.1	28.0	41.2	60.4	88.7
13.3	19.6	28.7	42.2	61.9	90.9
13.7	20.0	29.4	43.2	63.4	93.1
14.0	20.5	30.1	44.2	64.9	95.3
14.3	21.0	30.9	45.3	66.5	97.6

#### **DERATING**



#### **MARKING**

The nominal resistance and tolerance are marked on the resistor using five colored bands in accordance with IEC 60062, marking codes for resistors and capacitors.

PERFORMANCE				
RATED DISSIPATION, P <sub>70</sub>				
CCF55	1/4 W	1/2 W		
TEST (1)	MAXIMUM ∆R	MAXIMUM ∆R		
Thermal Shock	± 0.5 %	-		
Short Time Overload	± 0.5 %	-		
Low Temperature Operation	± 0.5 %	-		
Moisture Resistance	± 1.5 %	-		
Resistance to Soldering Heat	± 0.5 %	-		
Shock/Bump	± 0.5 %	-		
Vibration	± 0.5 %	-		
Life	± 0.5 %	± 1.0 %		
Terminal Strength	± 0.2 %	-		
Dielectric Withstanding Voltage	± 0.5 %	-		

#### Note

<sup>(1)</sup> Test specifications as per IEC 60115-1

## **Legal Disclaimer Notice**



Vishay

### **Disclaimer**

ALL PRODUCT, PRODUCT SPECIFICATIONS AND DATA ARE SUBJECT TO CHANGE WITHOUT NOTICE TO IMPROVE RELIABILITY, FUNCTION OR DESIGN OR OTHERWISE.

Vishay Intertechnology, Inc., its affiliates, agents, and employees, and all persons acting on its or their behalf (collectively, "Vishay"), disclaim any and all liability for any errors, inaccuracies or incompleteness contained in any datasheet or in any other disclosure relating to any product.

Vishay makes no warranty, representation or guarantee regarding the suitability of the products for any particular purpose or the continuing production of any product. To the maximum extent permitted by applicable law, Vishay disclaims (i) any and all liability arising out of the application or use of any product, (ii) any and all liability, including without limitation special, consequential or incidental damages, and (iii) any and all implied warranties, including warranties of fitness for particular purpose, non-infringement and merchantability.

Statements regarding the suitability of products for certain types of applications are based on Vishay's knowledge of typical requirements that are often placed on Vishay products in generic applications. Such statements are not binding statements about the suitability of products for a particular application. It is the customer's responsibility to validate that a particular product with the properties described in the product specification is suitable for use in a particular application. Parameters provided in datasheets and / or specifications may vary in different applications and performance may vary over time. All operating parameters, including typical parameters, must be validated for each customer application by the customer's technical experts. Product specifications do not expand or otherwise modify Vishay's terms and conditions of purchase, including but not limited to the warranty expressed therein.

Hyperlinks included in this datasheet may direct users to third-party websites. These links are provided as a convenience and for informational purposes only. Inclusion of these hyperlinks does not constitute an endorsement or an approval by Vishay of any of the products, services or opinions of the corporation, organization or individual associated with the third-party website. Vishay disclaims any and all liability and bears no responsibility for the accuracy, legality or content of the third-party website or for that of subsequent links.

Except as expressly indicated in writing, Vishay products are not designed for use in medical, life-saving, or life-sustaining applications or for any other application in which the failure of the Vishay product could result in personal injury or death. Customers using or selling Vishay products not expressly indicated for use in such applications do so at their own risk. Please contact authorized Vishay personnel to obtain written terms and conditions regarding products designed for such applications.

No license, express or implied, by estoppel or otherwise, to any intellectual property rights is granted by this document or by any conduct of Vishay. Product names and markings noted herein may be trademarks of their respective owners.

© 2021 VISHAY INTERTECHNOLOGY, INC. ALL RIGHTS RESERVED