⊗TDK

Inductors for decoupling circuits Multilayer ferrite MLZ series



MLZ2012 type



FEATURES

- O The MLZ series include inductors for decoupling circuits that have top-class DC superimposition characteristics and low DC resistance.
- O They are compatible with wide frequency band noise, from low to high frequency.
- O H type products have a rated current that is equivalent to that of wound coils.
- O W type products are the new standard type products that have both large current and low resistance.
- L type products have a resistance up to 60% lower than W type products.
- Operating temperature range: -55 to +125°C (including self-temperature rise)

APPLICATION

Smart phones, tablet terminals, note PCs, various modules such as camera modules, DSCs, video games, portable memory audio devices, navigation systems, PNDs, WLANs, SSDs

PART NUMBER CONSTRUCTION

MLZ	2012	Μ	1R0	Н	Т	000
Series name	L×W×H dimensions 2.0×1.25×0.85 mm 2.0×1.25×1.25 mm	Product internal code	Inductance (μH)	Characteristic type	Packaging style	Internal code

CHARACTERISTICS SPECIFICATION TABLE

Туре	L		Thickness	L measurin	g conditions	DC resistance	Isat*1	Itemp*2	Part No.
			т	Frequency	Current				
	(µH)	Tolerance	(mm)	(MHz)	(mA)	(Ω)±30%	(mA)	(mA)	
	1.0	±20%	1.25	2	0.1	0.10	700	800	MLZ2012M1R0HT000
	1.5	±20%	1.25	2	0.1	0.14	550	700	MLZ2012M1R5HT000
	2.2	±20%	1.25	2	0.1	0.16	400	600	MLZ2012M2R2HT000
Ultra-large current	3.3	±20%	1.25	2	0.1	0.20	350	500	MLZ2012M3R3HT000
current	4.7	±20%	1.25	2	0.1	0.34	300	400	MLZ2012M4R7HT000
	6.8	±20%	1.25	2	0.1	0.40	220	350	MLZ2012M6R8HT000
	10	±20%	1.25	2	0.1	0.68	200	300	MLZ2012M100HT000
	0.10	±20%	0.85	25	1.0	0.07	1000	1150	MLZ2012DR10DT000
High	0.22	±20%	0.85	25	1.0	0.13	800	900	MLZ2012DR22DT000
frequency	0.47	±20%	1.25	25	1.0	0.18	550	700	MLZ2012DR47DT000


*1 Current assumed when inductance ratio has decreased by 50% max..

*2 Current assumed when temperature has risen to 20°C typ. (reference value). Operating temperature environment at this time: 105°C max.

Measurement equipment

Measurement item	Product No.	Manufacturer
L	4294A+16034G	Keysight Technologies
DC resistance	Type-7561	Yokogawa

* Equivalent measurement equipment may be used.



Please be sure to request delivery specifications that provide further details on the features and specifications of the products for proper and safe use.
(1/12)
Please note that the contents may change without any prior notice due to reasons such as upgrading.
20200219

CHARACTERISTICS SPECIFICATION TABLE

Туре	L		Thickness	L measuring	g conditions	DC resistance	Isat*1	Itemp*2	Part No.
			т	Frequency	Current				
	(µH)	Tolerance	(mm)	(MHz)	(mA)	(Ω)±30%	(mA)	(mA)	
	1.00	±20%	0.85	10	1.0	0.10	280	900	MLZ2012A1R0WT000
	1.50	±20%	0.85	10	1.0	0.13	250	750	MLZ2012A1R5WT000
	2.20	±20%	0.85	10	1.0	0.15	210	650	MLZ2012A2R2WT000
	3.30	±20%	0.85	10	1.0	0.34	200	450	MLZ2012A3R3WT000
	4.70	±20%	0.85	2	0.1	0.30	180	500	MLZ2012M4R7WT000
Large	6.80	±20%	1.25	2	0.1	0.40	160	400	MLZ2012M6R8WT000
current	10.0	±20%	1.25	2	0.1	0.47	150	350	MLZ2012M100WT000
	15.0	±20%	1.25	2	0.1	0.95	120	250	MLZ2012M150WT000
	22.0	±20%	1.25	2	0.1	1.25	100	220	MLZ2012P220WT000
	22.0	±20%	1.25	2	0.1	2.0	60	220	MLZ2012M220WT000
	33.0	±20%	1.25	2	0.1	2.60	55	190	MLZ2012M330WT000
	47.0	±20%	1.25	2	0.1	3.70	50	170	MLZ2012M470WT000
	1.00	±20%	0.85	2	0.1	0.06	220	1150	MLZ2012N1R0LT000
	1.50	±20%	0.85	2	0.1	0.10	190	900	MLZ2012N1R5LT000
	2.20	±20%	0.85	2	0.1	0.12	170	800	MLZ2012N2R2LT000
	3.30	±20%	0.85	2	0.1	0.15	130	750	MLZ2012N3R3LT000
Low	4.70	±20%	0.85	2	0.1	0.18	130	600	MLZ2012N4R7LT000
resistance	6.80	±20%	0.85	2	0.1	0.25	110	550	MLZ2012N6R8LT000
	10.0	±20%	1.25	2	0.1	0.30	110	500	MLZ2012N100LT000
	15.0	±20%	1.25	2	0.1	0.47	90	350	MLZ2012N150LT000
	22.0	±20%	1.25	2	0.1	0.67	70	300	MLZ2012N220LT000
	100.0	±20%	1.25	2	0.1	3.50	30	140	MLZ2012N101LT000

*1 Current assumed when inductance ratio has decreased by 50% max..

*2 Current assumed when temperature has risen to 20°C typ. (reference value). Operating temperature environment at this time: 105°C max.

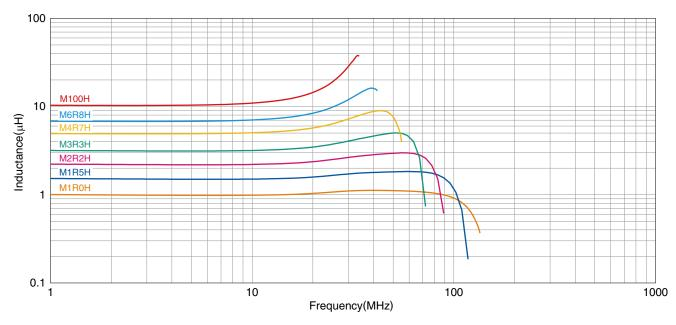
Measurement equipment

Measurement item	Product No.	Manufacturer
L	4294A+16034G	Keysight Technologies
DC resistance	Type-7561	Yokogawa

* Equivalent measurement equipment may be used.

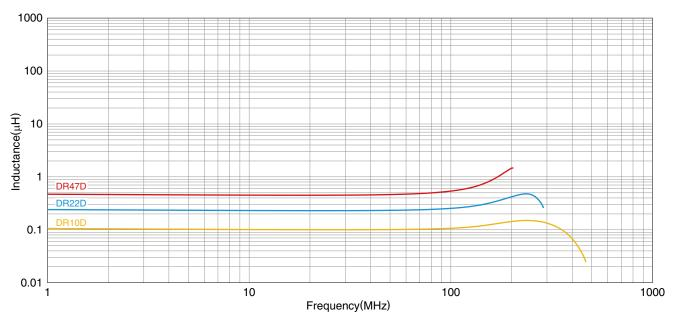
Please be sure to request delivery specifications that provide further details on the features and specifications of the products for proper and safe use.
 (2/12)
 Please note that the contents may change without any prior notice due to reasons such as upgrading.
 20200219

L FREQUENCY CHARACTERISTICS H CHARACTERISTIC PRODUCT



Measurement equipment		
Product No.	Manufacturer	
E4991A+16192A	Keysight Technologies	
* Equivalent measurement equipment may be used.		

L FREQUENCY CHARACTERISTICS D CHARACTERISTIC PRODUCT



Measurement equipment			
Product No.	Manufacturer		
E4991A+16192A	Keysight Technologies		
* Equivalant massurament equipment may be used			

* Equivalent measurement equipment may be used.

Please be sure to request delivery specifications that provide further details on the features and specifications of the products for proper and safe use.

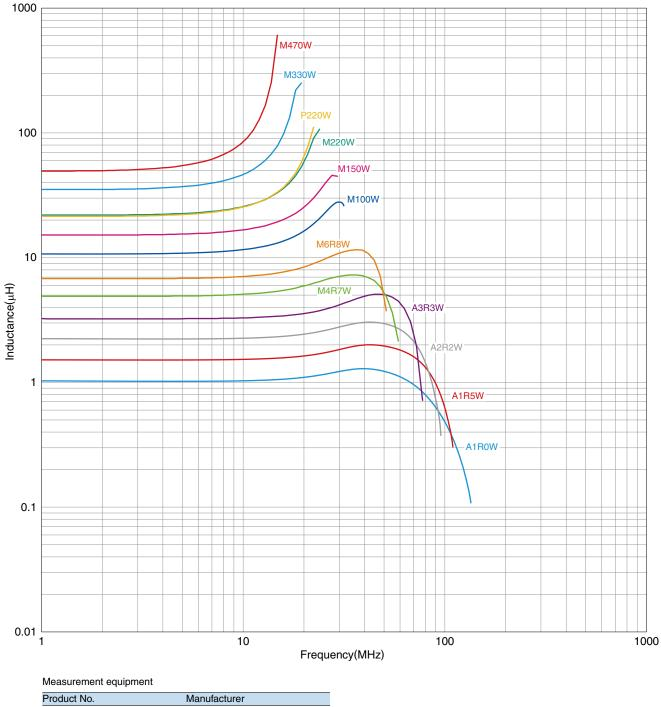
 (3/12)

 Please note that the contents may change without any prior notice due to reasons such as upgrading.

 20200219

Downloaded from Arrow.com.

L FREQUENCY CHARACTERISTICS W CHARACTERISTIC PRODUCT

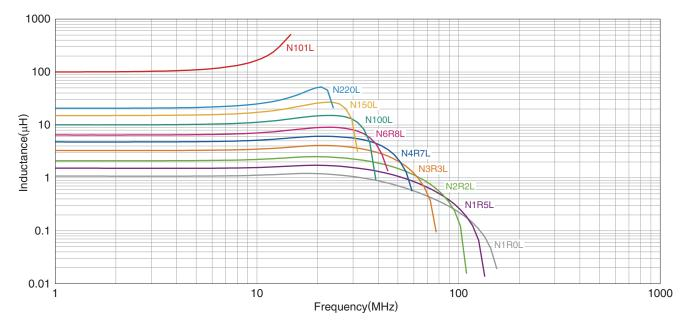


Product No.	Manufacturer	
4291B+16200A+16192A	Keysight Technologies	
de Enviène la set ser en enviène en de ser de ser entre en els ser en el		

* Equivalent measurement equipment may be used.

Please be sure to request delivery specifications that provide further details on the features and specifications of the products for proper and safe use.
 (4/12)
 Please note that the contents may change without any prior notice due to reasons such as upgrading.
 20200219

L FREQUENCY CHARACTERISTICS L CHARACTERISTIC PRODUCT



Measurement equipment

Product No.	Manufacturer	
E4991A+16192A	Keysight Technologies	
* Equivalent measurement equipment may be used.		

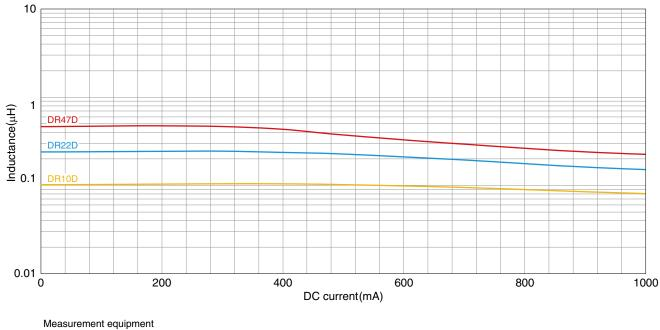
Please be sure to request delivery specifications that provide further details on the features and specifications of the products for proper and safe use.
 (5/12)
 Please note that the contents may change without any prior notice due to reasons such as upgrading.
 20200219

MLZ2012 type

■ INDUCTANCE VS. DC BIAS CHARACTERISTICS H CHARACTERISTIC PRODUCT 100 M100H 10 M6R8H Inductance(µH) МЗКЗН M2R2H M1R5H M1R0H 1 0.1 └ 0 200 400 600 800 1000 DC current(mA)

Measurement equipment			
Product No.	Manufacturer		
4291B+16200A+16192A	Keysight Technologies		
* Equivalent measurement equipment may be used.			

■ INDUCTANCE VS. DC BIAS CHARACTERISTICS D CHARACTERISTIC PRODUCT

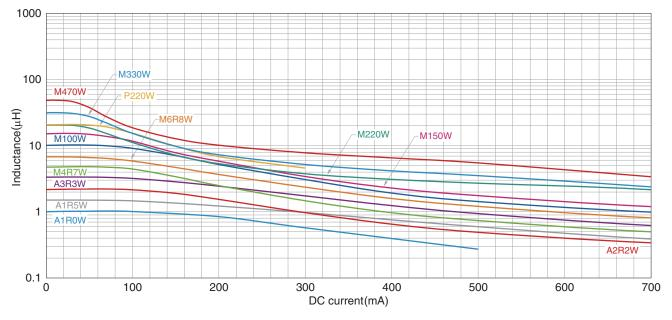


Product No.	Manufacturer		
4291B+16200A+16192A	Keysight Technologies		
* Equivalent measurement equipment may be used.			

Please be sure to request delivery specifications that provide further details on the features and specifications of the products for proper and safe use.
(6/12)
Please note that the contents may change without any prior notice due to reasons such as upgrading.
20200219

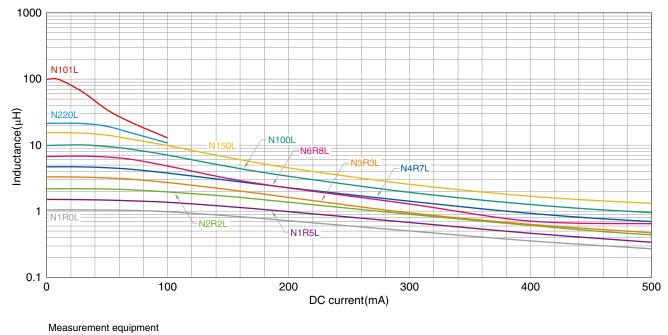
MLZ2012 type

■ INDUCTANCE VS. DC BIAS CHARACTERISTICS W CHARACTERISTIC PRODUCT



Measurement equipment			
Product No.	Manufacturer		
4291B+16200A+16192A	Keysight Technologies		
* Equivalent measurement equipment may be used.			

INDUCTANCE VS. DC BIAS CHARACTERISTICS L CHARACTERISTIC PRODUCT

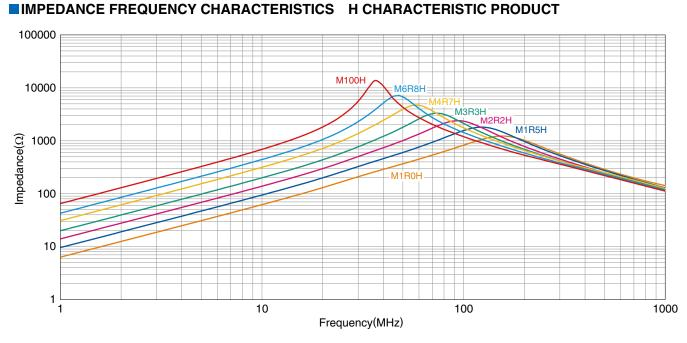


Product No.Manufacturer4291B+16200A+16192AKeysight Technologies

* Equivalent measurement equipment may be used.

Please be sure to request delivery specifications that provide further details on the features and specifications of the products for proper and safe use.
 (7/12)
 Please note that the contents may change without any prior notice due to reasons such as upgrading.
 20200219

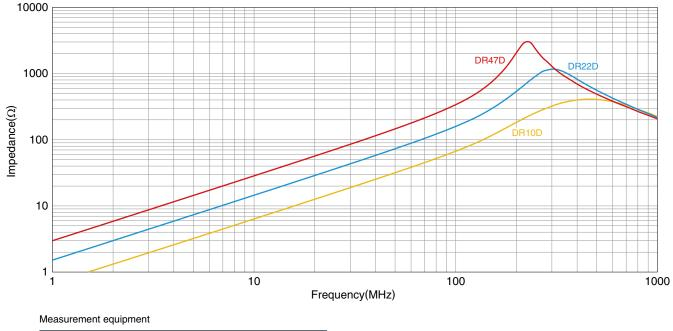
MLZ2012 type



Measurement equipment Product No. Ma

Product No.	Manufacturer	
E4991A+16192A	Keysight Technologies	
* Equivalent measurement equipment may be used.		

■ IMPEDANCE FREQUENCY CHARACTERISTICS D CHARACTERISTIC PRODUCT



 Product No.
 Manufacturer

 E4991A+16192A
 Keysight Technologies

 * Equivalent measurement equipment may be used.

Please be sure to request delivery specifications that provide further details on the features and specifications of the products for proper and safe use.
 (8/12)
 Please note that the contents may change without any prior notice due to reasons such as upgrading.
 20200219

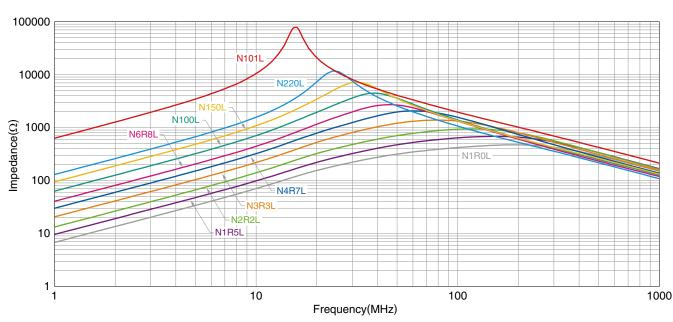
1000000 M330W 100000 M220W M470W M150W 10000 M6R8W M100W A3R3W Impedance(Ω) 1000 A1R0W A1R5W A2R2W ∽M4R7W 100 10 1 · 1 10 100 1000 Frequency(MHz) Measurement equipment Product No. Manufacturer E4991A+16192A Keysight Technologies

■ IMPEDANCE FREQUENCY CHARACTERISTICS W CHARACTERISTIC PRODUCT

A Please be sure to request delivery specifications that provide further details on the features and specifications of the products for proper and safe use. Please note that the contents may change without any prior notice due to reasons such as upgrading. 20200219

* Equivalent measurement equipment may be used.

(9/12)



■ IMPEDANCE FREQUENCY CHARACTERISTICS L CHARACTERISTIC PRODUCT

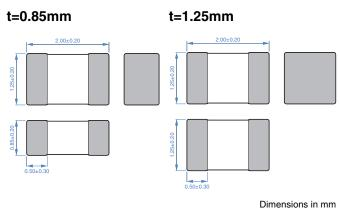
Measurement equipment

Product No.	Manufacturer	
E4991A+16192A	Keysight Technologies	
* Equivalant massurement equipment may be used		

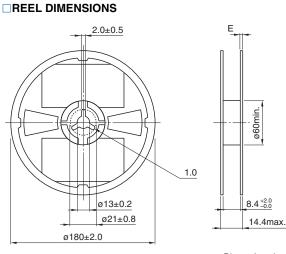
* Equivalent measurement equipment may be used.

Please be sure to request delivery specifications that provide further details on the features and specifications of the products for proper and safe use.
(10/12)
Please note that the contents may change without any prior notice due to reasons such as upgrading.
20200219

SHAPE & DIMENSIONS

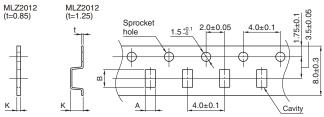


PACKAGING STYLE



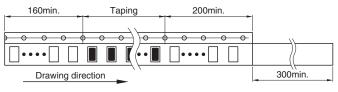
Dimensions in mm

TAPE DIMENSIONS



Dimensions in mm

Туре		А	В	К
MLZ2012	t=0.85	1.5±0.2	2.3±0.2	1.1 max.
IVILZ2012	t=1.25	1.5±0.2	2.3±0.2	1.5 max.



Dimensions in mm

PACKAGE QUANTITY

Package quantity	t=0.85mm	4000 pcs/reel
Fackage quantity	t=1.25mm	2000 pcs/reel

TEMPERATURE RANGE, INDIVIDUAL WEIGHT

Туре	Operating temperature range*	Storage temperature range**	Individual weight
t=0.85mm	–55 to +125 °C	–55 to +125 °C	10 mg
t=1.25mm	–55 to +125 °C	–55 to +125 °C	14 mg
* Operating temperature range includes self-temperature rise			

** The storage temperature range is for after the assembly.

RECOMMENDED LAND PATTERN

Dimensions in mm

Preheating Soldering Natural cooling Peak 250 to 260°C 230°C 150°C 60 to 120s Time

RECOMMENDED REFLOW PROFILE

Please be sure to request delivery specifications that provide further details on the features and specifications of the products for proper and safe use. (11/12)
Please note that the contents may change without any prior notice due to reasons such as upgrading.
20200219

REMINDERS FOR USING THESE PRODUCTS

Before using these products, be sure to request the delivery specifications.

SAFETY REMINDERS

Please pay sufficient attention to the warnings for safe designing when using this products.

 The storage period is within 12 months. Be sure to follow the storal less). If the storage period elapses, the soldering of the terminal electrod 		
\bigcirc Do not use or store in locations where there are conditions such as	s gas corrosion (salt, acid, alkali, etc.).	
 Before soldering, be sure to preheat components. The preheating temperature should be set so that the temperatur does not exceed 150°C. 	e difference between the solder temperature and chip temperature	
 Soldering corrections after mounting should be within the range of If overheated, a short circuit, performance deterioration, or lifespar 	-	
O When embedding a printed circuit board where a chip is mounted the overall distortion of the printed circuit board and partial distortion		
 Self heating (temperature increase) occurs when the power is tu design. 	rned ON, so the tolerance should be sufficient for the set thermal	
 Carefully lay out the coil for the circuit board design of the non-mag A malfunction may occur due to magnetic interference. 	gnetic shield type.	
\bigcirc Use a wrist band to discharge static electricity in your body through	n the grounding wire.	
\bigcirc Do not expose the products to magnets or magnetic fields.		
\bigcirc Do not use for a purpose outside of the contents regulated in the d	elivery specifications.	
ment, industrial robots) under a normal operation and use condition The products are not designed or warranted to meet the requireme ity require a more stringent level of safety or reliability, or whose fa person or property.	ment, personal equipment, office equipment, measurement equip-	
 (1) Aerospace/aviation equipment (2) Transportation equipment (cars, electric trains, ships, etc.) (3) Medical equipment (4) Power-generation control equipment (5) Atomic energy-related equipment (6) Seabed equipment (7) Transportation control equipment When designing your equipment even for general-purpose application tection circuit/device or providing backup circuits in your equipment. 	 (8) Public information-processing equipment (9) Military equipment (10) Electric heating apparatus, burning equipment (11) Disaster prevention/crime prevention equipment (12) Safety equipment (13) Other applications that are not considered general-purpose applications 	

A Please be sure to request delivery specifications that provide further details on the features and specifications of the products for proper and safe use. (12/12) Please note that the contents may change without any prior notice due to reasons such as upgrading.