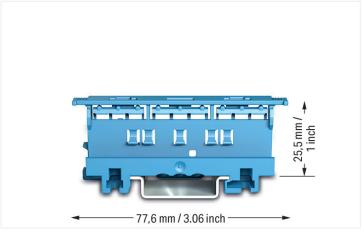
Data Sheet | Item Number: 221-500/000-006


Mounting carrier; 221 Series - 4 mm²; for DIN-35 rail mounting/screw mounting;

blue

https://www.wago.com/221-500/000-006







Color: ■ blue

Physical data	Р	hy:	sic	al (da	ıta
---------------	---	-----	-----	------	----	-----

 Width
 17.5 mm / 0.689 inches

 Height
 77.6 mm / 3.055 inches

 Depth from upper-edge of DIN-rail
 25.5 mm / 1.004 inches

Mechanical data

Mounting type DIN-35 rail Screw mount

Suitable for 2-, 3- and 5-conductor 221 Series Splicing Connectors (4 mm²)

Material data

Note (material data)

Information on material specifications can be found here

Color

Material group

Insulation material

Polyamide (PA66)

Flammability class per UL94 V0
Fire load 0 MJ
Weight 9.6 g

Commercial data

 ETIM 8.0
 EC002848

 ETIM 7.0
 EC002848

 PU (SPU)
 50 (10) pcs

 Packaging type
 Box

 Country of origin
 CN

 GTIN
 4055143833547

 Customs tariff number
 39269097900

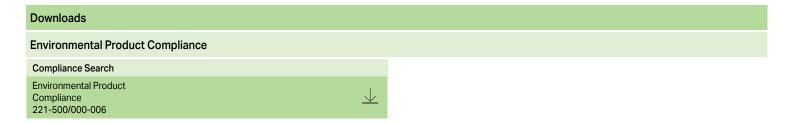
Data Sheet | Item Number: 221-500/000-006


https://www.wago.com/221-500/000-006



Environmental Product Compliance

RoHS Compliance Status Compliant,No Exemption





CAD/CAE-Data	
CAD data	CAE data
2D/3D Models 221-500/000-006	ZUKEN Portal 221-500/000-006

1.1 Optional Accessories 1.1.1 Marking 1.1.1.1 Marking strip Item No.: 210-833 Marking strips; 25 m on roll; 6 mm wide; plain; Self-adhesive; white

1.1.2 Mounting adapter



1.1.2.1 Mounting accessories





Item No.: 222-510

Angled DIN-rail adapter; in combination with mounting carrier; 221-500 or 222-500; for DIN-35 rail mounting; gray

Item No.: 222-505

Strain relief plate; for mounting carrier; 221 or 222 Series, can be snapped

Installation Notes

Conductor termination



CAGE CLAMP® connection: Conductor termination with connectors fitted in a mounting carrier



Removing a conductor.



Inserting a connector into the mounting carrier.



Inserting a connector into the mounting carrier.



Removing a connector from the mounting carrier.



Securing a strain relief plate (222-505) to the mounting carrier.



Snapping the angled DIN-rail adapter (222-510) onto the mounting carrier.



Horizontal mounting on DIN-35 rail using an angled DIN-rail adapter



Horizontal mounting on DIN-35 rail using an angled DIN-rail adapter



Horizontal screw mounting with strain relief plate on a flat surface



Vertical mounting with strain relief plate on DIN-35 rail



Strain relief via cable ties on the mounting carrier (transverse to the connectors' wiring direction) – clamping units labeled via marking strips (210-334)



Vertical screw mounting with strain relief plate on a flat surface



Mounting carrier on a DIN-35 rail

Data Sheet | Item Number: 221-500/000-006

https://www.wago.com/221-500/000-006



Testing



Testing connectors via test slots on top of the carrier.

Ex application



Carriers with a blue insulated housing are suitable for Ex i applications. Both clearances and creepage distances for the protection type "intrinsic safety Ex i" must be observed.

Subject to changes. Please also observe the further product documentation!