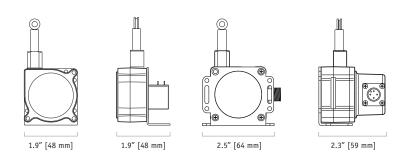
s p e c l a l t l e s™

SP1

Compact String Pot • Voltage Divider Output

Linear Position to 50 inches (1270 mm) Rugged Polycarbonate Enclosure • IP67 Optional Mounting Bracket & Optional Sensor Cover w/Connector IN STOCK for Quick Delivery!



COMPLETE SPECIFICATIONS

Full Stroke Range Options	0-4.75, 0-12.5, 0-25, 0-50 inches
Output Signal	voltage divider (potentiometer)
Accuracy	± 0.25 to $\pm 1.00\%$ (see ordering info)
Repeatability	\pm 0.05% full stroke
Resolution	essentially infinite
Measuring Cable	0.019-in. dia. nylon-coated stainless steel
Measuring Cable Tension	see ordering information
Maximum Cable Acceleration	see ordering information
Enclosure Material	polycarbonate
Sensor	plastic-hybrid precision potentiometer
Weight, max. (includes bracket)	.4 lbs (.19 kg)

ELECTRICAL

Input Resistance	10K ohms, ±10%
Power Rating, Watts	2.0 at 70°F derated to 0 at 250°
Recommended Maximum Input Voltage	30 V (AC/DC)
Output Signal Change Over Full Stroke Ran	nge 94% ±4% of input voltage
Electrical Connection, SP1-xx	solder terminals
Electrical Connection, SP1-xx-3	4-pin, M12 connector

ENVIRONMENTAL

Enclosure	IP 50 (SP1-xx), IP67 (SP1-xx-3)
Operating Temperature, SP1-xx	0° to 160°F (-18° to 70°C)
Operating Temperature, SP1-xx-3	-40° to 160°F (-40° to 70°C)
Vibration	up to 10 g to 2000 Hz maximum

20630 Plummer Street • Chatsworth, CA 91311 tel: 800.423.5483 • +1.818.701.2750 • fax: +1.818.701.2799 meas-spec.com



This compact stringpot with "voltage divider" output, provides ease-of-use and flexibility for measurement ranges up to 50 inches. Made of rugged polycarbonate, the SP1 fits in small spaces, doesn't need perfect alignment and ships with a stainless steel mounting bracket to let the user easily orient this sensor in just about any direction imaginable.

The SP1 is available with a connector, mating plug and sensor cover to protect against IP67 (wet) environments and a lower cost, "open" sensor version priced for both the budget conscious single piece user and the OEM alike.

<u>M</u>	ORDERIN	IG INFO	RMATION		
include	es sensor & mount	ting bracket.			
Part Number	full stroke range	accuracy	max. o acceleration	measuring cable tensior (± 25%)	o cycle life
SP1-4	4.75 in (120 mm)	1.00%	15 g	7oz. (1,9 N)	2.5M
SP1-12	12.5 in (317 mm)	.25%	15 g	7oz. (1,9 N)	500K
SP1-25	25 in (635 mm)	.25%	15 g	7oz. (1,9 N)	500K
SP1-50	50 in (1270 mm)	.25%	15 g	7oz. (1,9 N)	250K

Part Number	includes sensor, & mating conne full stroke range			measuring able tensior (± 25%)	ı cycle life
SP1-4-3	4.75 in (120 mm)	1.00%	11 g	11.5 oz. (3,2 N)	2.5M
SP1-12-3	12.5 in (317 mm)	.25%	11 g	13.9 oz. (3,7 N)	500K
SP1-25-3	25 in (635 mm)	.25%	11 g	11.5 oz. (3,2 N)	500K
SP1-50-3	50 in (1270 mm)	.25%	11 g	11.5 oz. (3,2 N)	250K

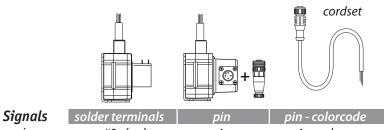
4-pin M12 connector 13 ft (4 m) 22 AWG (.34mm²) Part No.

22 AWG (.3

Ē

9036810-0040 for all SP1-xx-3 versions, an optional 13-ft. cordset with 4-pin M12 connector

Electrical Connection:



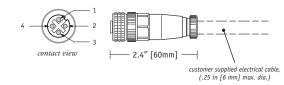
+in	#3 (cw)	1	1 - brown
common	#1 (ccw)	2	2 - white
+out	#2 (s)	3	3 - blue
n/c		4	4 - black

Terminal/Pin Location (SP1-xx):

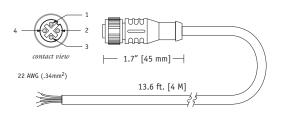


Connector/ Cordset (SP1-xx-3):

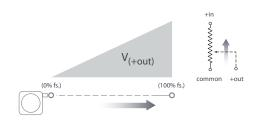
field installable connector (included)



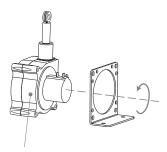
cordset, part no. 9036810-0040 (optional)

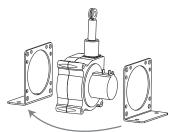


Output Signal:



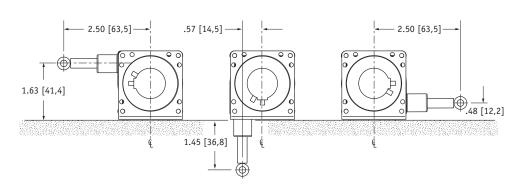
Mounting Options for SP1-xx:



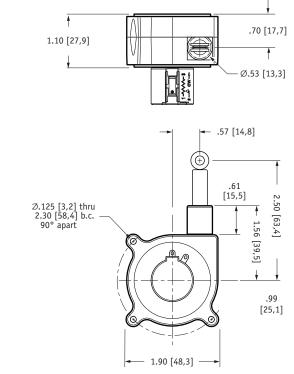


For added flexibilty, mounting bracket can easily be switched to the opposite side.

To change measuring cable direction simply remove the 3 bracket attaching screws and rotate sensor body to desired direction.



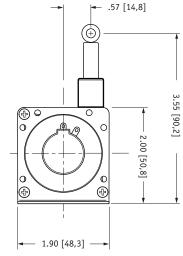
SP1-xx w/o Mounting Bracket:



IENSIONS ARE IN INCHES [MM] rances are 0.04 IN. [1,0 MM] unless otherwise noted.

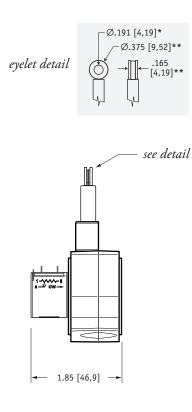
SP1-xx w/ Mounting Bracket:

+ .70 [17,7] 4 .78 [19,9] + \oplus \oplus .38 [9,7] Ø.14 [3,7] thru †. (2 plc.) → 1.40 [35,6] -



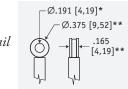
DIMENSIONS ARE IN INCHES [MM] tolerances are 0.04 IN. [1,0 MM] unless otherwise noted.

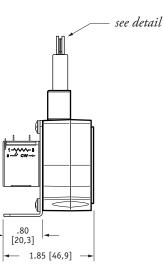
tel: 800.423.5483 • +1.818.701.2750 • fax: +1.818.701.2799



* tolerance = +.005 -.001 [+0,1 -0,0] ** tolerance = +.005 -.005 [+0,1 -0,1]

eyelet detail



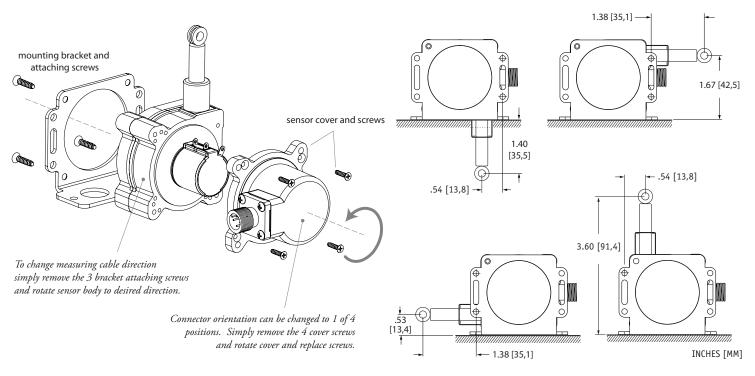


* tolerance = +.005 -.001 [+0,1 -0,0] ** tolerance = +.005 -.005 [+0,1 -0,1]

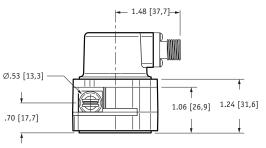
SPECIALTIE

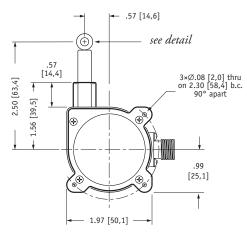
measurement

Mounting Options for SP1-xx-3:



SP1-xx-3 w/o Mounting Bracket:



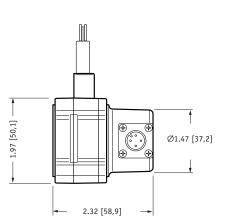


DIMENSIONS ARE IN INCHES [MM] tolerances are 0.04 IN. [1,0 MM] unless otherwise noted.

measurement CIALTIES

-Ø.191 [4,19]* Ø.375 [9,52]** eyelet detail

mating plug (included)



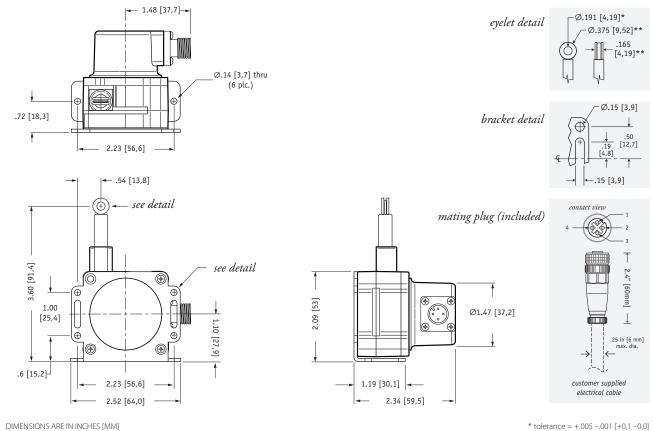


.165 [4,19]**

* tolerance = +.005 -.001 [+0,1 -0,0] ** tolerance = +.005 -.005 [+0,1 -0,1]

tel: 800.423.5483 • +1.818.701.2750 • fax: +1.818.701.2799

SP1-xx-3 w/ Mounting Bracket:



tolerances are 0.04 IN. [1,0 MM] unless otherwise noted.

* tolerance = +.005 -.001 [+0,1 -0,0] ** tolerance = +.005 -.005 [+0,1 -0,1]

version: 12.0 last updated: June 16, 2014

measurement