


Filter

3-Pole Filter for PCN RX

B69813N1847K475

Preliminary Datasheet



Features

- SMD filter consisting of coupled resonators with stepped impedances
- (NdBa)TiO₃ ($\varepsilon_r = 88 / TC_f = 0 \pm 10 \text{ ppm/K}$) with a coating of copper (10 μ m) and tin (>5 μ m)
- Excellent reflow solderability, no migration effect due to copper/tin metallization

Index

- Page 2 Component drawing
 - Recommended footprint
- Page 3 Characteristics
 - · Maximum ratings
 - Typical passband characteristic
- Page 4 Processing information
 - Soldering requirements
 - Delivery mode

1								
	ISSUE DATE	27.05.03	ISSUE	P8	PUBLISHER	SAW MWC PD F	PAGE	1/4
				_				



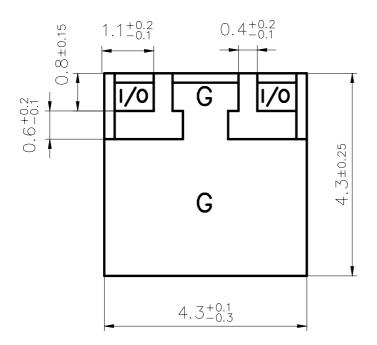
Filter

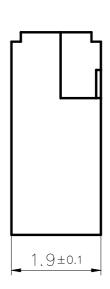
3-Pole Filter for PCN RX

B69813N1847K475

Preliminary Datasheet

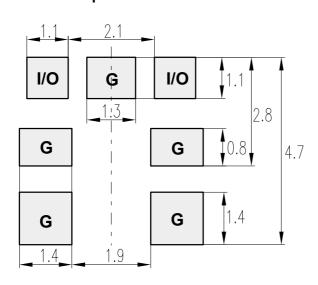
Component drawing



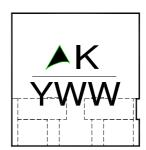


View from below onto the solder terminals and view from beside

Recommended footprint







FPS3P21X.DOC

ISSUE DATE 27.05.03 ISSUE	P8 PUBLISHE	R SAW MWC PD F PAGE	2/4
---------------------------	-------------	---------------------	-----



Filter

3-Pole Filter for PCN RX

B69813N1847K475

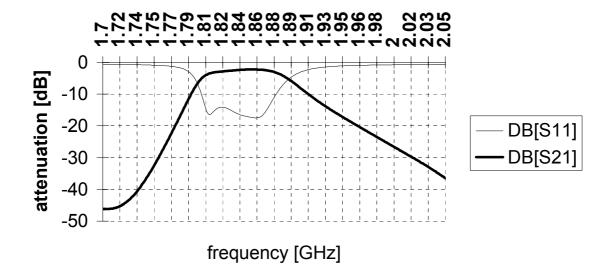
Preliminary Datasheet

Characteristics (items marked with * must still be correlated to customer print, top surface may have additional contact to ground)

		min.	typ.	max.	
Center frequency	f_{C}	-	1842.5	1-	MHz
Insertion loss	α_{IL}		3.5	3.7	dB
Passband	В	75			MHz
Amplitude ripple (peak - peak)	$\Delta \alpha$		1.5	2.0	dB
Standing wave ratio	SWR		1.5	2.2	
Impedance	Z		50		Ω
Attenuation	α				
at DC to 1430 MHz		38	45		dB
at 1430 to 1705 MHz		32	45		dB
at 1705 to 1785 MHz		13	14		dB
at 1920 to 1980 MHz		12	13		dB
at 1980 to 2400 MHz		20	28		dB
at 3975 to 4200 MHz		10	12		dB

IEC climatic category (IEC 68-1)	- 40/+ 90/56	
Operating temperature	T _{op} - 20 / + 80	°C

Typical Passband Characteristics



ISSUE DATE	27.05.03 ISSUE	P8 PUE	BLISHER SAW MWC PD F	PAGE	3/4	
------------	----------------	--------	----------------------	------	-----	--



Filter

3-Pole Filter for PCN RX

B69813N1847K475

Preliminary Datasheet

Processing information

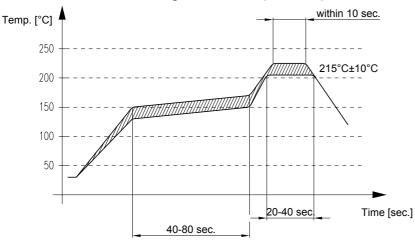
ZNr.: 551 (FILT95_2)

Wettability to IEC 68-2-58: ≥ 75% (after aging)

Soldering requirements

Soldering type	reflow	
	235 (max. 2 sec.) 225 (max. 10 sec.)	°C °C

Recommended soldering conditions (infrared):



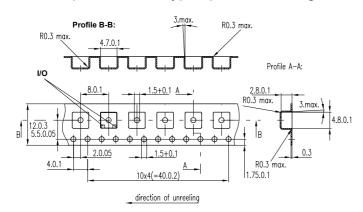
LOETPROF.DOC

Marking

K475+Delivery Week

Delivery mode

- Blister tape acc. to IEC 286-3, polyester, grey
- Pieces/tape: 3000
- All components with type specific marking and Date Code (Year- Week of Year: 'YWW')



© EPCOS AG 2001. All Rights Reserved. Reproduction, publication and dissemination of this data sheet, enclosures hereto and the information contained therein without EPCOS' prior express consent is prohibited.

The information contained in this data sheet describes the type of component and shall not be considered as guaranteed characteristics. Purchase orders are subject to the General Conditions for the Supply of Products and Services of the Electrical and Electronics Industry recommended by the ZVEI (German Electrical and Electronic Manufacturers' Association), unless otherwise agreed.

ISSUE DATE
