

Factory Installed Panel Mount

BOURNS

TRIMPOT® POTENTIOMETER PANEL MOUNTING OPTIONS AND HARDWARE

Many Trimpot® Potentiometers are available for panel mount application.

This product option provides for maximum design flexibility.

To order Trimpot® Potentiometers with panel mount hardware attached by the factory, simply add an "M" or "Z" suffix to the Bourns part number per Table I.

Example:

3006P-1-100Z

To order military Trimpot® Potentiometers with panel mount hardware attached by the factory, order the military part number and add "with panel mount attached."

Example:

RT12C2PRC, with panel mount attached.

To order panel mounting accessories for customer installation, simply use the part number per Table II.

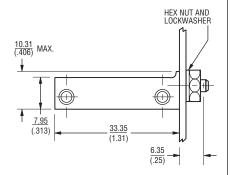
Example:

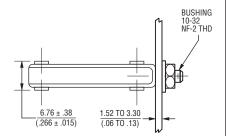
H83P

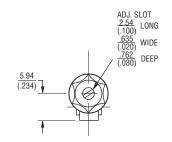
NOTE: For complete product specifications, see data sheet for the trimmer model.

Torque - Apply maximum 8 in. lbs. on mounting nut when mounted on panel.

Models RT12/RJ12, 3057/3059



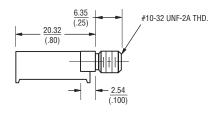


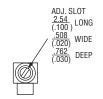


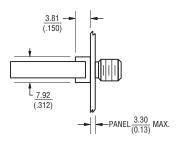
Notes

- Provided with lockwasher and mounting nut.
- 2. Recommended panel holes. #10 drill $\frac{4.93}{(.194)}$

Models 3005/3006/3009







Notes:

- 1. Provided with lockwasher and mounting nut.
- 2. Recommended panel holes. #7 drill 5.08 (.200)





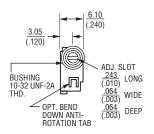


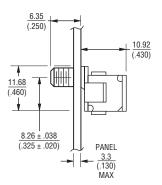
Factory Installed Panel Mount

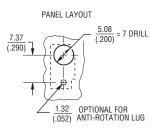
BOURNS®

3292

X, L and W Styles



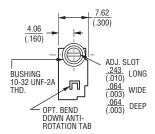


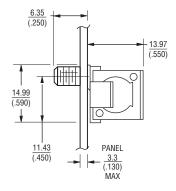


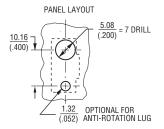
Notes:

1. Provided with lockwasher and mounting nut.

RT22/RTR22/RJ22 3250/3252





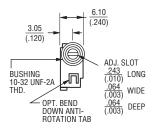


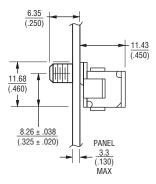
Notes:

Provided with lockwasher and mounting nut.

RT24/RTR24/3290

H and W Styles - 3290 X & W Styles-RT24/RTR24






7.37 (.290) 5.08 (.200) = 7 DRILL (.200) = 7 DRILL 1.32 OPTIONAL FOR (.052) ANTI-ROTATION LUG

PANEL LAYOUT

Notes:

1. Provided with lockwasher and mounting nut.







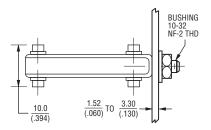
Customer Installed Panel Mount - Unsealed

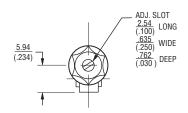
BOURNS

SEE TABLE II FOR PANEL MOUNT PART NUMBER

H-58P Panel Mount

1-1/4 Inch Rectangular Multiturn Modules HEX NUT AND LOCKWASHER 10.31 (.406) MAX. 7.95 (.313) 33.35 (.250)



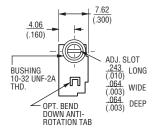


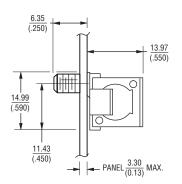
Notes:

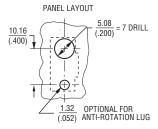
- Provided with lockwasher and mounting nut.
- 2. Recommended panel holes. #10 drill 4.93 (.194)
- *Specify H82 if panel seal is required.

H-65P Panel Mount

1/2 Inch Square Multiturn Models







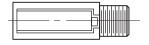
Notes:

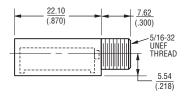
- Provided with lockwasher and mounting nut.
- 2. Drawings shown with trimmer. Order part separately.

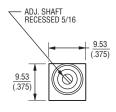
H-83P Panel Mount

Adapter for Models 3005 and 3006

The H-83P Adapter is used with Models 3005 and 3006. Order separately and simply snap fit the trimmer in the plastic case. The H-83P with lockwasher and mounting nut is available in 50-piece lots.








Notes:

1. Drawings shown with trimmer. Order part separately.

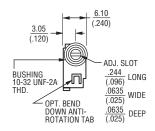


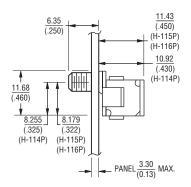
Customer Installed Panel Mount

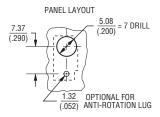
BOURNS

H-114P/115P/116P Panel Mount

3/8 Inch Square Multiturn Models





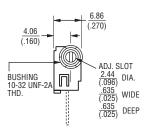


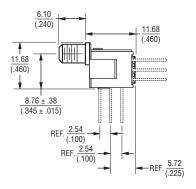
Notes:

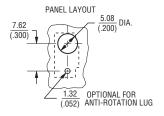
- 1. Provided with lockwasher and mounting nut.
- Drawings shown with trimmer. Order part separately.

H-117P Panel Mount

3/8 Inch Square Multiturn Models







Notos:

- 1. Provided with lockwasher and mounting nut.
- 2. Drawings shown with trimmer. Order part separately.


TABLE I FACTORY INSTALLED PANEL MOUNTS

	P/N WITH	
STANDARD P/N	PANEL MOUNT	
3005P-1-(RC)	3005P-1-(RC) Z	
3006P,Y, or W-1-(RC)	3006P,Y, or W-1-(RC) Z	
3009P or Y-1-(RC)	3009P or Y-1-(RC) Z	
3057L,J,P, or Y-1-(RC)	3057L,J,P, or Y-1-(RC) M	
3059L,J,P, or Y-1-(RC)	3059L,J,P, or Y-1-(RC) M	
3250L or W-1-(RC)	3250L or W-1-(RC) M	
3252L or W-1-(RC)	3252L or W-1-(RC) M	
3290 H or W-1-(RC)	3290H or W-1-(RC) M	
3292L,W, or X-1-(RC)	3292L,W, or X-1-(RC) M	
3296W or X-1-(RC)	3296W or X-1-(RC) M	

TABLE II RETRO-FIT PANEL MOUNTS FOR INSTALLATION BY CUSTOMER

	ORDER PANEL MOUNT	
STANDARD P/N	P/N	
3005P-1-(RC)	H-83P	
3006P,Y, or W-1-(RC)	H-83P	
3057L,J,P, or Y-1-(RC)	H-58P* SCREW ASSY.	
3059L,J,P, or Y-1-(RC)	H-58P* SCREW ASSY.	
3250L, W, X-(RC)	H-65P-1*	
3252L or W-1-(RC)	H-65P-3*	
3252X-1-(RC)	H-65P-5*	
3290 H or W-1-(RC)	H-114P*	
3292L-1-(RC)	H-115P*	
3292W OR X-1-(RC)	H-116P*	
RT12P,Y,L	H-58P* SCREW ASSY.	
RJ12P,Y	H-58P* SCREW ASSY.	
RT22L,W, X,		
RTR22L,W, X	H-65P-1*	
RJ22L,W	H-65P-3*	
RJ22X	H-65P-5*	
RT24W /		
RTR24W OR X	H-114P*	
RJR24W OR X	H-117P*	

*Specify H-82 if panel seal is required.



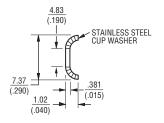


Hardware For Special Mounting Applications

BOURNS

H-82 Panel Seal

For all panel mounts with size 10-32 bushings.





To be used with the following to provide panel seal:

H-58P

H-65P-1

H-65P-3

H-65P-5

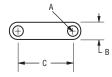
H-114P

H-115P H-116P

H-117P

H-25/H-28 Stacking Straps

Models 3250, 3252 (H-25) and 3292 (H-28).



DIMENSIONS	H-25	H-28
А	.236 (.093)	.178 (.070)
В	.363 (.143)	<u>.318</u> (.125)
С	1.321 (.520)	1.064 (.419)
THICKNESS	<u>.51</u> (.02)	

REV. 05/20

Legal Disclaimer Notice



This legal disclaimer applies to purchasers and users of Bourns® products manufactured by or on behalf of Bourns, Inc. and its affiliates (collectively, "Bourns").

Unless otherwise expressly indicated in writing, Bourns® products and data sheets relating thereto are subject to change without notice. Users should check for and obtain the latest relevant information and verify that such information is current and complete before placing orders for Bourns® products.

The characteristics and parameters of a Bourns® product set forth in its data sheet are based on laboratory conditions, and statements regarding the suitability of products for certain types of applications are based on Bourns' knowledge of typical requirements in generic applications. The characteristics and parameters of a Bourns® product in a user application may vary from the data sheet characteristics and parameters due to (i) the combination of the Bourns® product with other components in the user's application, or (ii) the environment of the user application itself. The characteristics and parameters of a Bourns® product also can and do vary in different applications and actual performance may vary over time. Users should always verify the actual performance of the Bourns® product in their specific devices and applications, and make their own independent judgments regarding the amount of additional test margin to design into their device or application to compensate for differences between laboratory and real world conditions.

Unless Bourns has explicitly designated an individual Bourns® product as meeting the requirements of a particular industry standard (e.g., ISO/TS 16949) or a particular qualification (e.g., UL listed or recognized), Bourns is not responsible for any failure of an individual Bourns® product to meet the requirements of such industry standard or particular qualification. Users of Bourns® products are responsible for ensuring compliance with safety-related requirements and standards applicable to their devices or applications.

Bourns® products are not recommended, authorized or intended for use in nuclear, lifesaving, life-critical or life-sustaining applications, nor in any other applications where failure or malfunction may result in personal injury, death, or severe property or environmental damage. Unless expressly and specifically approved in writing by two authorized Bourns representatives on a case-by-case basis, use of any Bourns® products in such unauthorized applications might not be safe and thus is at the user's sole risk. Life-critical applications include devices identified by the U.S. Food and Drug Administration as Class III devices and generally equivalent classifications outside of the United States.

Bourns expressly identifies those Bourns® standard products that are suitable for use in automotive applications on such products' data sheets in the section entitled "Applications." Unless expressly and specifically approved in writing by two authorized Bourns representatives on a case-by-case basis, use of any other Bourns® standard products in an automotive application might not be safe and thus is not recommended, authorized or intended and is at the user's sole risk. If Bourns expressly identifies a sub-category of automotive application in the data sheet for its standard products (such as infotainment or lighting), such identification means that Bourns has reviewed its standard product and has determined that if such Bourns® standard product is considered for potential use in automotive applications, it should only be used in such sub-category of automotive applications. Any reference to Bourns® standard product in the data sheet as compliant with the AEC-Q standard or "automotive grade" does not by itself mean that Bourns has approved such product for use in an automotive application.

Bourns® standard products are not tested to comply with United States Federal Aviation Administration standards generally or any other generally equivalent governmental organization standard applicable to products designed or manufactured for use in aircraft or space applications. Bourns expressly identifies Bourns® standard products that are suitable for use in aircraft or space applications on such products' data sheets in the section entitled "Applications." Unless expressly and specifically approved in writing by two authorized Bourns representatives on a case-by-case basis, use of any other Bourns® standard product in an aircraft or space application might not be safe and thus is not recommended, authorized or intended and is at the user's sole risk.

The use and level of testing applicable to Bourns® custom products shall be negotiated on a case-by-case basis by Bourns and the user for which such Bourns® custom products are specially designed. Absent a written agreement between Bourns and the user regarding the use and level of such testing, the above provisions applicable to Bourns® standard products shall also apply to such Bourns® custom products.

Users shall not sell, transfer, export or re-export any Bourns® products or technology for use in activities which involve the design, development, production, use or stockpiling of nuclear, chemical or biological weapons or missiles, nor shall they use Bourns® products or technology in any facility which engages in activities relating to such devices. The foregoing restrictions apply to all uses and applications that violate national or international prohibitions, including embargos or international regulations. Further, Bourns® products and Bourns technology and technical data may not under any circumstance be exported or re-exported to countries subject to international sanctions or embargoes. Bourns® products may not, without prior authorization from Bourns and/or the U.S. Government, be resold, transferred, or re-exported to any party not eligible to receive U.S. commodities, software, and technical data.

To the maximum extent permitted by applicable law, Bourns disclaims (i) any and all liability for special, punitive, consequential, incidental or indirect damages or lost revenues or lost profits, and (ii) any and all implied warranties, including implied warranties of fitness for particular purpose, non-infringement and merchantability.

For your convenience, copies of this Legal Disclaimer Notice with German, Spanish, Japanese, Traditional Chinese and Simplified Chinese bilingual versions are available at:

Web Page: http://www.bourns.com/legal/disclaimers-terms-and-policies

PDF: http://www.bourns.com/docs/Legal/disclaimer.pdf

Mouser Electronics

Authorized Distributor

Click to View Pricing, Inventory, Delivery & Lifecycle Information:

Bourns:

<u>H-117P H-116P H-65P-1 H-137-000 H-83P H-836 H-25 H-37-7 H-856 H-851 H-854 H-830 H-831 H-832-3</u> H-58P H-115P H-65P-4 H-65P-5 H-114P