

VLCF4028T-4R7N1R5-2



Applications	Commercial Grade	
Feature	Shield Magnetic Shield Wire Wound Wire Wound Ferrite Core	
Series Type	VLCF	
Status	Production	- *
Brand	TDK	

	Size
Length(L)	4.00mm ±0.10mm
Width(W)	4.00mm ±0.10mm
Thickness Height	2.80mm Max.
Recommended Land Pattern (A)	1.60mm Nom.
Recommended Land Pattern (B)	1.30mm Nom.
Recommended Land Pattern (C)	2.50mm Nom.
Recommended Land Pattern (D)	3.90mm Nom.

Electrical Characteristics			
Inductance	4.7µH ±30% at 100kHz		
Rated Current (L Change) [Typ.]			
Rated Current (L Change) [Max.]	1.57A (30% Down)		
Rated Current (Temperature Rise) [Typ.]	2.18A (40°C Rise)		
Rated Current (Temperature Rise) [Max.]			
DC Resistance [Typ.]	54mΩ		
DC Resistance [Max.]	62mΩ		
Self Resonant Frequency [Min.]			
Self Resonant Frequency [Typ.]			
Q [Min.]			
Q [Typ.]			

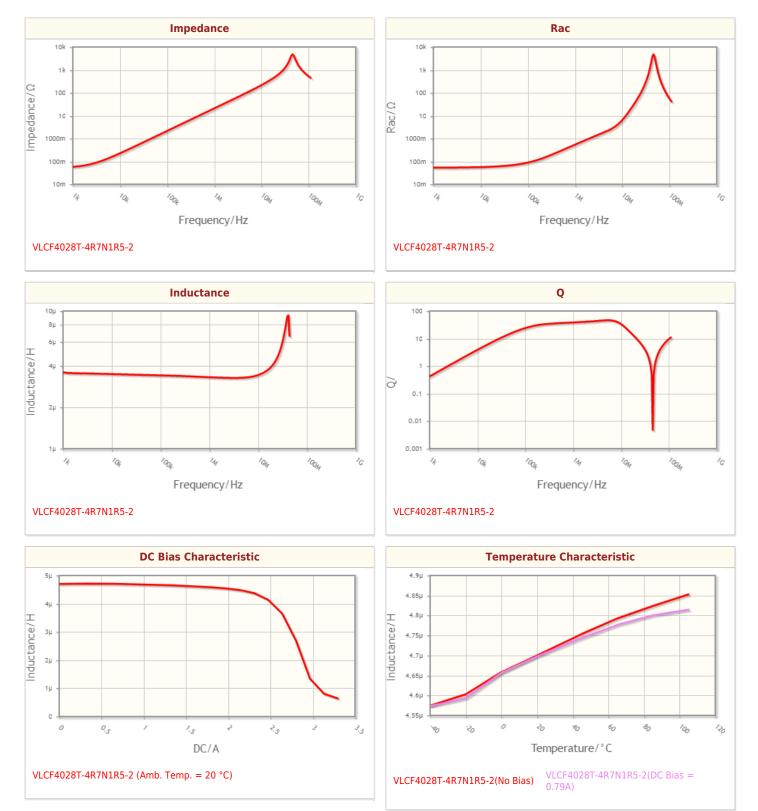
Other			
Operating Temp. Range (Including Self-Temp. Rise)	-40 to 105°C		
Soldering Method	Reflow		
AEC-Q200	No		
Packing	Blister (Plastic)Taping [180mm Reel]		
Package Quantity	500pcs		
Weight	0.159g		

Inliges the for reference only and show exempting produces.
This PDF document was created based on the data listed on the TDK Corporation website.
All specifications are subject to change without notice.



VLCF4028T-4R7N1R5-2





Characteristic Graphs(This is reference data, and does not guarantee the products characteristics.)

! Images are for reference only and show exemplary products.

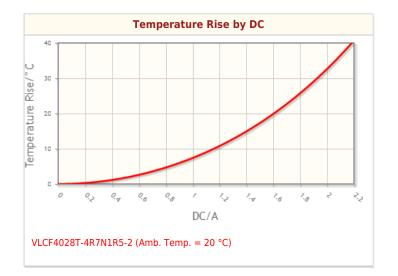
! This PDF document was created based on the data listed on the TDK Corporation website.

! All specifications are subject to change without notice.



VLCF4028T-4R7N1R5-2





Characteristic Graphs(This is reference data, and does not guarantee the products characteristics.)

! Images are for reference only and show exemplary products.

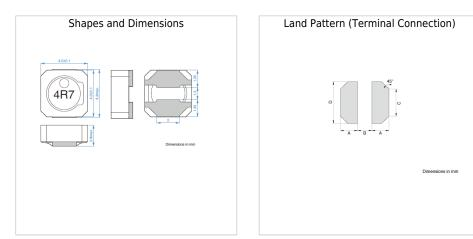
! This PDF document was created based on the data listed on the TDK Corporation website.

! All specifications are subject to change without notice.





Associated Images



! Images are for reference only and show exemplary products. ! This PDF document was created based on the data listed on the TDK Corporation website.

! All specifications are subject to change without notice.