

VLCF4028T-100M1R0-2

Applications	Commercial Grade
Feature	Wire Wound Wire Wound
	Shield Magnetic Shield
	Ferrite Core Ferrite Core
Series	VLCF Series / VLCF4028-2 Type
Status	Production



Size	
Length(L)	4.00mm +/-0.10mm
Width(W)	4.00mm +/-0.10mm
Thickness(T)	2.80mm Max.
Recommended Land Pattern (A)	1.60mm Nom.
Recommended Land Pattern (B)	1.30mm Nom.
Recommended Land Pattern (C)	2.50mm Nom.
Recommended Land Pattern (D)	3.90mm Nom.

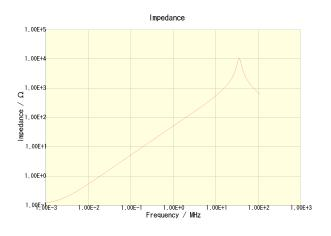
Electrical Characteristics			
Inductance	10uH +/-20% at 100kHz		
Rated Current (L Change) [Max.]	1.06A (30% Down)		
Rated Current (Temperature Rise) [Typ.]	1.45A (40degC Rise)		
DC Resistance [Nom.]	120mΩ		
DC Resistance [Max.]	140mΩ		

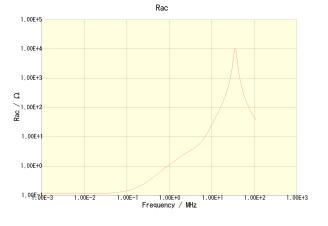
Other			
Operating Temp. Range (Including Self-Temp. Rise)	-40 to 105degC		
Soldering Method	Reflow		
AEC Q200	No		
Packing	Blister (Plastic)Taping [180mm Reel]		
Package Quantity	500Pcs Min.		
Weight	0.159g		

•This PDF document was created based on the data listed on the TDK Corporation website. •All specifications are subject to change without notice. **⊗TDK** Inductors(Coils)

VLCF4028T-100M1R0-2

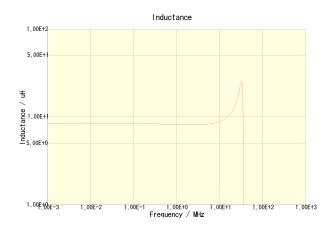
Characteristic Graphs (This is reference data, and does not guarantee the product's characteristics.)

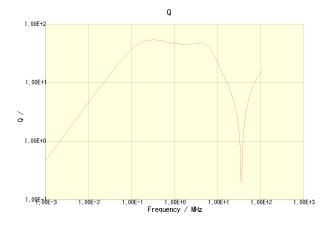




VLCF4028T-100M1R0-2







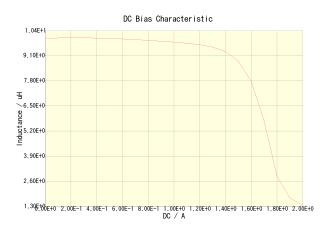
VLCF4028T-100M1R0-2

VLCF4028T-100M1R0-2

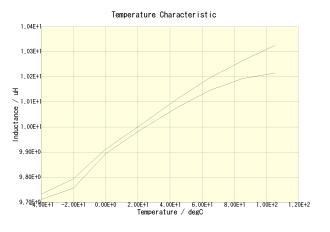
•This PDF document was created based on the data listed on the TDK Corporation website. •All specifications are subject to change without notice. **⊗TDK** Inductors(Coils)

VLCF4028T-100M1R0-2

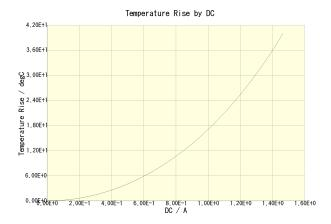
Characteristic Graphs (This is reference data, and does not guarantee the product's characteristics.)



VLCF4028T-100M1R0-2(Amb. Temp. = 20degc)



VLCF4028T-100M1R0-2(DC = 0A) VLCF4028T-100M1R0-2(DC = 0.53A)



VLCF4028T-100M1R0-2(Amb. Temp. = 20degc)

This PDF document was created based on the data listed on the TDK Corporation website.All specifications are subject to change without notice.