

Is Now Part of



# **ON Semiconductor**®

# To learn more about ON Semiconductor, please visit our website at <u>www.onsemi.com</u>

Please note: As part of the Fairchild Semiconductor integration, some of the Fairchild orderable part numbers will need to change in order to meet ON Semiconductor's system requirements. Since the ON Semiconductor product management systems do not have the ability to manage part nomenclature that utilizes an underscore (\_), the underscore (\_) in the Fairchild part numbers will be changed to a dash (-). This document may contain device numbers with an underscore (\_). Please check the ON Semiconductor website to verify the updated device numbers. The most current and up-to-date ordering information can be found at <a href="https://www.onsemi.com">www.onsemi.com</a>. Please email any questions regarding the system integration to <a href="https://www.onsemi.com">Fairchild\_questions@onsemi.com</a>.

ON Semiconductor and the ON Semiconductor logo are trademarks of Semiconductor Components Industries, LLC dba ON Semiconductor or its subsidiaries in the United States and/or other countries. ON Semiconductor owns the rights to a number of patents, trademarks, copyrights, trade secrets, and other intellectual property. A listing of ON Semiconductor's product/patent coverage may be accessed at www.onsemi.com/site/pdf/Patent-Marking.pdf. ON Semiconductor reserves the right to make changes without further notice to any products herein. ON Semiconductor makes no warranty, representation or guarantee regarding the suitability of its products for any particular purpose, nor does ON Semiconductor assume any liability arising out of the application or use of any product or circuit, and specifically disclaims any and all liability, including without limitation special, consequential or incidental damages. Buyer is responsible for its products and applications using ON Semiconductor data sheets and/or specifications can and do vary in different applications and actual performance may vary over time. All operating parameters, including "Typicals" must be validated for each customer application by customer's technical experts. ON Semiconductor does not convey any license under its patent rights of others. ON Semiconductor products are not designed, intended, or authorized for use as a critical component in life support systems or any FDA Class 3 medical devices or medical devices with a same or similar classification in a foreign jurisdiction or any devices intended for implantation in the human body. Should Buyer purchase or use ON Semiconductor products for any such unintended or unauthorized applications, and expenses, and reasonable attorney fees arising out of, directly or indirectly, any claim of personal injury or death associated with such unintended or unauthorized use, even if such claim alleges that ON Semiconductor was negligent regarding the design or manufacture of the part. ON Semiconductor is an equif prese



December 2014

# FCH041N60E N-Channel SuperFET<sup>®</sup> II Easy-Drive MOSFET 600 V, 77 A, 41 mΩ

Features


- 650 V @ T<sub>.I</sub> = 150°C
- Typ. R<sub>DS(on)</sub> = 36 mΩ
- Ultra Low Gate Charge (Typ. Q<sub>q</sub> = 285 nC)
- Low Effective Output Capacitance (Typ. Coss(eff.) = 735 pF)
- 100% Avalanche Tested
- An Integrated Gate Resistor
- RoHS Compliant

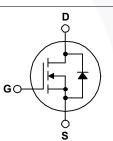
### Applications

- LCD / LED / PDP TV Lighting
- Solar Inverter
- AC-DC Power Supply

## Description

SuperFET<sup>®</sup> II MOSFET is Fairchild Semiconductor's brand-new high voltage super-junction (SJ) MOSFET family that is utilizing charge balance technology for outstanding low on-resistance and lower gate charge performance. This technology is tailored to minimize conduction loss, provide superior switching performance, dv/dt rate and higher avalanche energy. Consequently, SuperFET II MOSFET easy-drive series offers slightly slower rise and fall times compared to the SuperFET II MOSFET series. Noted by the "E" part number suffix, this family helps manage EMI issues and allows for easier design implementation. For faster switching in applications where switching losses must be at an absolute minimum, please consider the Super-FET II MOSFET series.





### Absolute Maximum Ratings T<sub>C</sub> = 25°C unless otherwise noted.

Symbol			FCH041N60E	Unit		
V <sub>DSS</sub>	Drain to Source Voltage		600	V		
V	Cata ta Cauraa Maltaga	- DC		±20	V	
V <sub>GSS</sub>	Gate to Source Voltage	- AC	(f > 1 Hz)	±30	v	
ID	Droin Current	- Continuous (T <sub>C</sub> = 25 <sup>o</sup> C)		77		
	Drain Current	- Continuous (T <sub>C</sub> = 100 <sup>o</sup> C)		48.7	Α	
I <sub>DM</sub>	Drain Current	- Pulsed	231	А		
E <sub>AS</sub>	Single Pulsed Avalanche En	(Note 2)	2025	mJ		
I <sub>AR</sub>	Avalanche Current (No		(Note 1)	15	А	
E <sub>AR</sub>	Repetitive Avalanche Energy (Note			5.92	mJ	
MOSFET dv/dt				100	V/ns	
dv/dt	Peak Diode Recovery dv/dt		20	V/IIS		
P <sub>D</sub>	Dower Dissinction	(T <sub>C</sub> = 25 <sup>o</sup> C)		592	W	
	Power Dissipation	- Derate Above 25°C		4.74	W/ºC	
T <sub>J</sub> , T <sub>STG</sub>	Operating and Storage Temperature Range			-55 to +150	°C	
ΤL	Maximum Lead Temperature for Soldering, 1/8" from Case for 5 Seconds			300	°C	

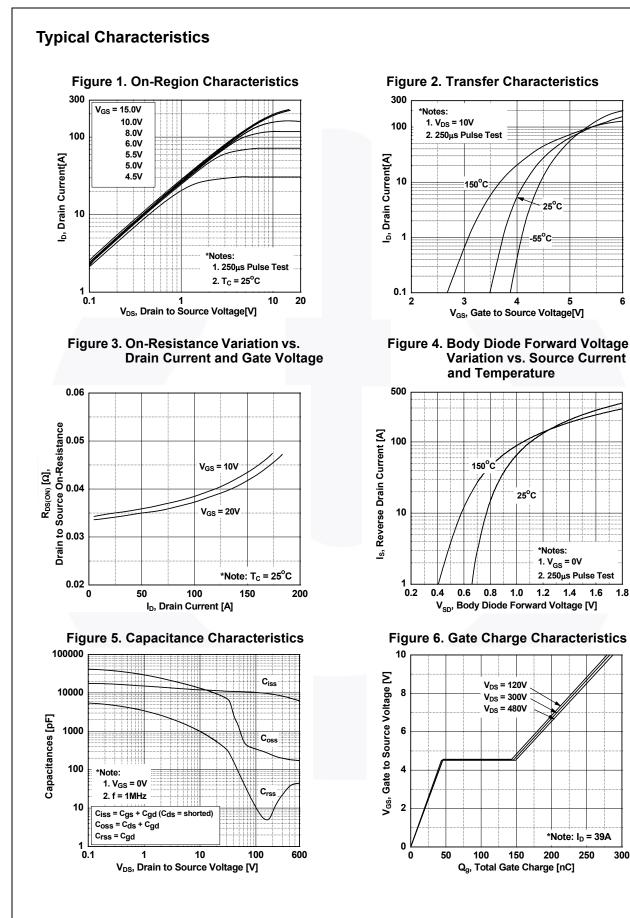
### Thermal Characteristics

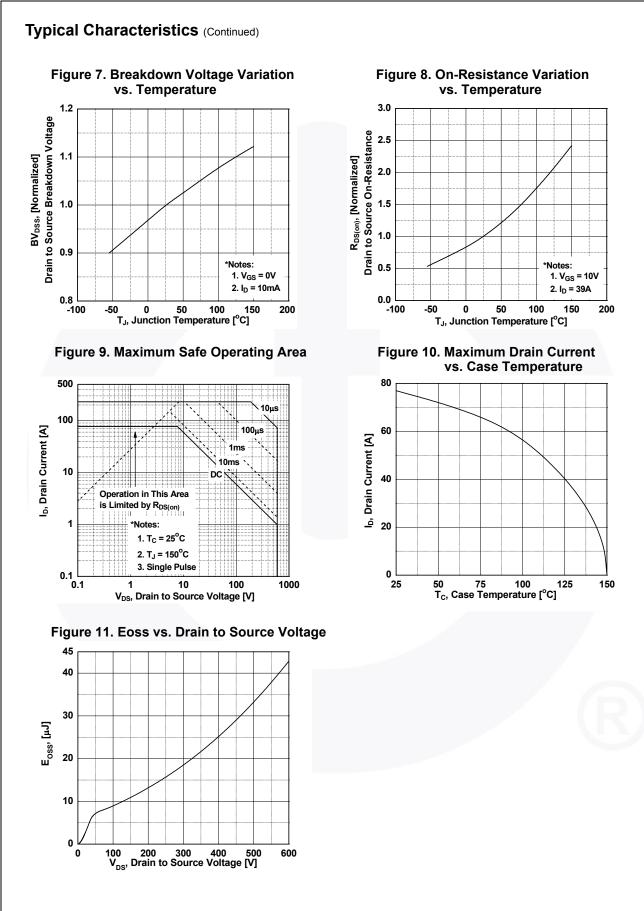
Symbol	Parameter	FCH041N60E	Unit
$R_{ ext{ heta}JC}$	Thermal Resistance, Junction to Case, Max.	0.21	°C/W
$R_{ ext{ heta}JA}$	Thermal Resistance, Junction to Ambient, Max. 40		0/00

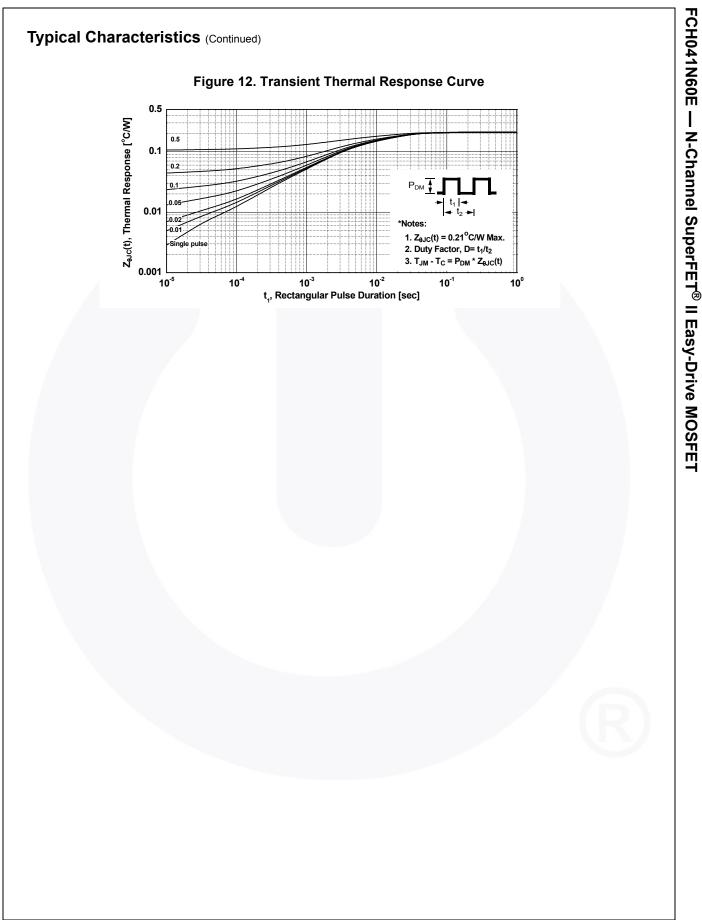
ECUDAA	mber	Top Mark	Packag	ge Packing	Method	Reel Siz	е .	Tape Widt	h Q	uantity
FCH041	N60E	FCH041N60E	TO-24	7 Tu	be	N/A		N/A	3	0 units
Electrica	l Chara	acteristics T <sub>C</sub> = 25°	C unless	otherwise note	d					
Symbol		Parameter			onditions		Min.	Тур.	Max.	Unit
- Off Charac	cteristics	6	1			1			I	
	Drain to	Source Brookdown Velter	I <sub>D</sub>	= 10 mA, V <sub>GS</sub>	= 0 V, T <sub>C</sub> =	25°C	600	-	-	v
BV <sub>DSS</sub>	Drain to Source Breakdown Voltage		ID	$I_D = 10 \text{ mA}, V_{GS} = 0 \text{ V}, T_C = 150^{\circ}\text{C}$			650	-	-	v
ΔBV <sub>DSS</sub> / ΔT <sub>J</sub>	Breakdown Voltage Temperature Coefficient			$I_D = 10$ mA, Referenced to $25^{\circ}C$			-	0.67	-	V/ºC
I <sub>DSS</sub> Zero Gate Voltage Drain Current			V <sub>DS</sub> = 600 V, V <sub>GS</sub> = 0 V			-	-	1	μA	
				$_{\rm DS} = 480 \text{ V}, \text{ V}_{\rm GS}$		= 125°C	-	9.7	-	
GSS	Gate to E	Body Leakage Current	V	<sub>GS</sub> = ±20 V, V <sub>DS</sub>	; = 0 V	- /	-	-	±100	nA
On Charac								1		1
V <sub>GS(th)</sub>		reshold Voltage		$_{\rm GS}$ = V <sub>DS</sub> , I <sub>D</sub> = 2			2.5	-	3.5	V
R <sub>DS(on)</sub>		ain to Source On Resistar		<sub>GS</sub> = 10 V, I <sub>D</sub> = 3			-	36	41	mΩ
9 <sub>FS</sub>	Forward Transconductance		V	<sub>DS</sub> = 20 V, I <sub>D</sub> = 3	39 A		-	71	-	S
Oynamic C	Characte	ristics								
C <sub>iss</sub>	Input Ca	pacitance	V	V <sub>DS</sub> = 100 V, V <sub>GS</sub> = 0 V, f = 1 MHz		-	10300	13700	pF	
C <sub>oss</sub>	Output C	apacitance				-	355	475	pF	
C <sub>rss</sub>	Reverse Transfer Capacitance					-	4	6	pF	
C <sub>oss</sub>	Output Capacitance			V <sub>DS</sub> = 380 V, V <sub>GS</sub> = 0 V, f = 1 MHz			-	187	-	pF
C <sub>oss</sub> eff.	Effective Output Capacitance			$V_{DS}$ = 0 V to 480 V, $V_{GS}$ = 0 V			-	735	-	pF
ס <sub>g(tot)</sub>		e Charge at 10V		$V_{\rm DS} = 380 \text{ V}, \text{ I}_{\rm D} = 39 \text{ A},$		_	-	285	380	nC
ସୁ <sub>gs</sub>		Source Gate Charge	V <sub>GS</sub> = 10 V		_	-	45	-	nC	
ସୁ <sub>gd</sub>		Sate to Drain "Miller" Charge		(Note 4)			-	105	-	nC
ESR	Equivale	nt Series Resistance	f =	= 1 MHz			-	1.2	-	Ω
Switching	Charact	eristics								
d(on)		Delay Time					-	50	110	ns
r	Turn-On Rise Time			$V_{DD} = 380 \text{ V}, \text{ I}_{D} = 39 \text{ A},$			-	50	110	ns
d(off)	Turn-Off	Delay Time	vc	V <sub>GS</sub> = 10 V, R <sub>G</sub> = 4.7 Ω		_	-	320	650	ns
f	Turn-Off Fall Time		(No	(Note 4)			-	85	180	ns
Drain-Sou	rce Diod	e Characteristics								
s	Maximum	n Continuous Drain to Sou	irce Diod	Diode Forward Current		-	-	77	Α	
SM	Maximum	n Pulsed Drain to Source I	Diode Fo	e Forward Current			-	-	231	Α
/ <sub>SD</sub>	Drain to Source Diode Forward Voltage		ltage \	V <sub>GS</sub> = 0 V, I <sub>SD</sub> = 39 A			-	-	1.2	V
	Reverse Recovery Time			V <sub>GS</sub> = 0 V, I <sub>SD</sub> = 39 A,			-	590		ns
rr	Reverse	Recovery Charge	c	dI <sub>F</sub> /dt = 100 A/μ	6		-	18	-	μC

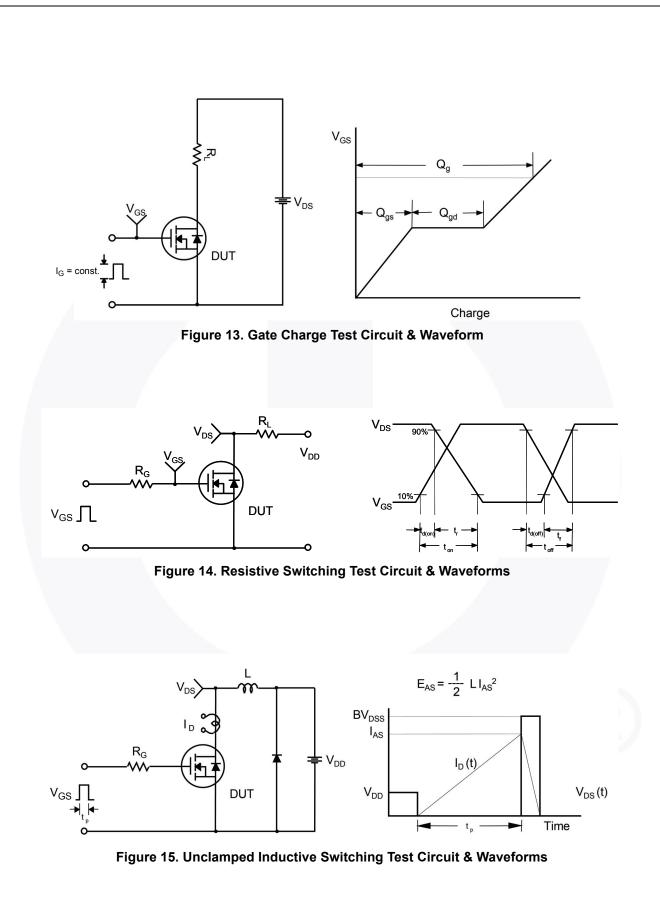
FCH041N60E — N-Channel SuperFET<sup>®</sup> II Easy-Drive MOSFET



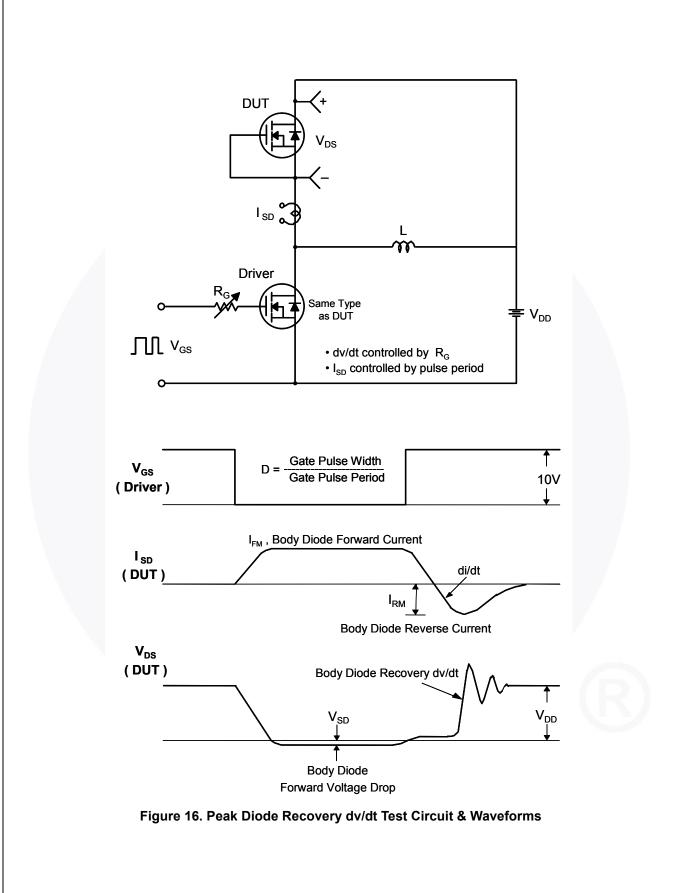




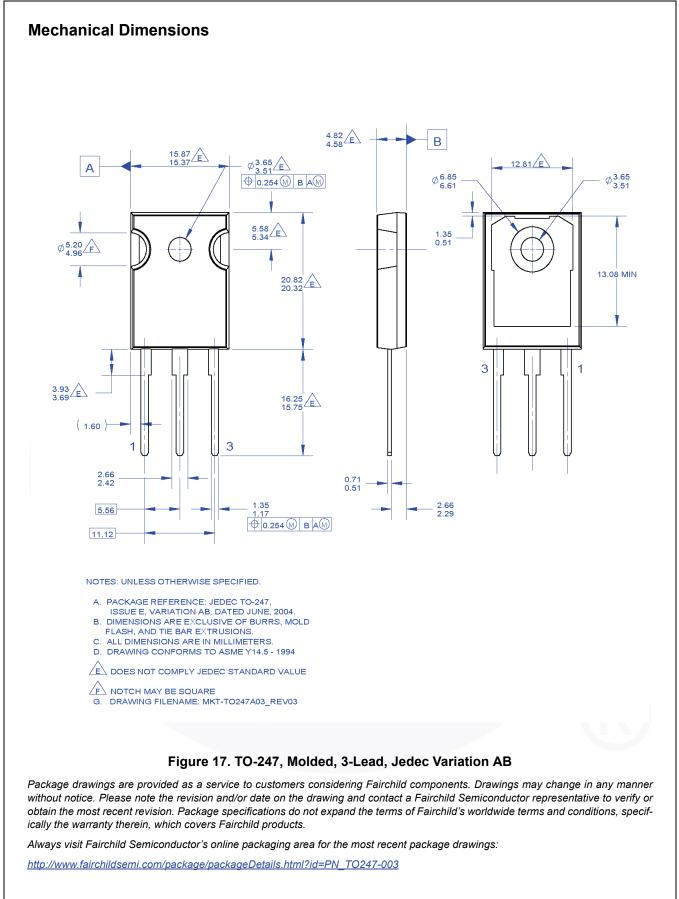




FCH041N60E — N-Channel SuperFET<sup>®</sup> II Easy-Drive MOSFET



FCH041N60E — N-Channel SuperFET<sup>®</sup> II Easy-Drive MOSFET





#### TRADEMARKS

The following includes registered and unregistered trademarks and service marks, owned by Fairchild Semiconductor and/or its global subsidiaries, and is not intended to be an exhaustive list of all such trademarks.

AccuPower <sup>TM</sup> AttitudeEngine <sup>TM</sup> Awinda <sup>®</sup> AX-CAP <sup>®</sup> * BitSiC <sup>TM</sup> Build it Now <sup>TM</sup> CorePLUS <sup>TM</sup> CorePOWER <sup>TM</sup> CroePOWER <sup>TM</sup> CROSSVOL7 <sup>TM</sup> CTL <sup>TM</sup> Current Transfer Logic <sup>TM</sup> DEUXPEED <sup>®</sup> Dual Cool <sup>TM</sup> EcoSPARK <sup>®</sup> EfficentMax <sup>TM</sup> ESBC <sup>TM</sup> <b>F</b> airchild <sup>®</sup> Fairchild <sup>®</sup> Fairchild <sup>®</sup> Fairchild <sup>®</sup> Fairchild Semiconductor <sup>®</sup> FACT Quiet Series <sup>TM</sup> FACT <sup>®</sup> FastvCore <sup>TM</sup> FETBench <sup>TM</sup> FPS <sup>TM</sup>	OPTOPLANAR <sup>®</sup> → PowerTrench <sup>®</sup> PowerXS <sup>™</sup> Programmable Active Droop <sup>™</sup> QFET <sup>®</sup> QS <sup>™</sup> Quiet Series <sup>™</sup> RapidConfigure <sup>™</sup> Outiet Series <sup>™</sup> RapidConfigure <sup>™</sup> Saving our world, 1mW/W/kW at a time <sup>™</sup> SignalWise <sup>™</sup> SmartMax <sup>™</sup> SMART START <sup>™</sup> Solutions for Your Success <sup>™</sup> SPM <sup>®</sup> STEALTH <sup>™</sup> SuperFET <sup>®</sup> SuperSOT <sup>™</sup> -3 SuperSOT <sup>™</sup> -6 SuperSOT <sup>™</sup> -8 SupreMOS <sup>®</sup> SyncFET <sup>™</sup> Sync-Lock <sup>™</sup>	ESYSTEM ®* GENERAL TinyBoost <sup>®</sup> TinyCalc <sup>TM</sup> TinyCalc <sup>TM</sup> TinyCoper <sup>TM</sup> TinyPower <sup>TM</sup>
		PowerTrench <sup>®</sup> PowerXS <sup>™</sup> Programmable Active Droop <sup>™</sup> QFET <sup>®</sup> QS <sup>™</sup> Quiet Series <sup>™</sup> RapidConfigure <sup>™</sup> <b>o</b> T <sup>™</sup> Saving our world, 1mW/W/kW at a time <sup>™</sup> SignalWise <sup>™</sup> SmartMax <sup>™</sup> SMART START <sup>™</sup> Solutions for Your Success <sup>™</sup> SPM <sup>®</sup> STEALTH <sup>™</sup> SuperFET <sup>®</sup> SuperSOT <sup>™</sup> -6 SuperMOS <sup>®</sup> SyncFET <sup>™</sup>

\*Trademarks of System General Corporation, used under license by Fairchild Semiconductor.

#### DISCLAIMER

FAIRCHILD SEMICONDUCTOR RESERVES THE RIGHT TO MAKE CHANGES WITHOUT FURTHER NOTICE TO ANY PRODUCTS HEREIN TO IMPROVE RELIABILITY, FUNCTION, OR DESIGN. TO OBTAIN THE LATEST, MOST UP-TO-DATE DATASHEET AND PRODUCT INFORMATION, VISIT OUR WEBSITE AT <u>http://www.fairchildsemi.com</u>. Fairchild does not assume any liability arising out of the application or use of ANY PRODUCT OR CIRCUIT DESCRIBED HEREIN; NEITHER DOES IT CONVEY ANY LICENSE UNDER ITS PATENT RIGHTS, NOR THE RIGHTS OF OTHERS. THESE SPECIFICATIONS DO NOT EXPAND THE TERMS OF FAIRCHILD'S WORLDWIDE TERMS AND CONDITIONS, SPECIFICALLY THE WARRANTY THEREIN, WHICH COVERS THESE PRODUCTS

#### LIFE SUPPORT POLICY

FAIRCHILD'S PRODUCTS ARE NOT AUTHORIZED FOR USE AS CRITICAL COMPONENTS IN LIFE SUPPORT DEVICES OR SYSTEMS WITHOUT THE EXPRESS WRITTEN APPROVAL OF FAIRCHILD SEMICONDUCTOR CORPORATION.

#### As used here in:

- Life support devices or systems are devices or systems which, (a) are intended for surgical implant into the body or (b) support or sustain life, and (c) whose failure to perform when properly used in accordance with instructions for use provided in the labeling, can be reasonably expected to result in a significant injury of the user.
- A critical component in any component of a life support, device, or 2. system whose failure to perform can be reasonably expected to cause the failure of the life support device or system, or to affect its safety or effectiveness.

#### ANTI-COUNTERFEITING POLICY

Fairchild Semiconductor Corporation's Anti-Counterfeiting Policy. Fairchild's Anti-Counterfeiting Policy is also stated on our external website, www.Fairchildsemi.com, under Sales Support.

Counterfeiting of semiconductor parts is a growing problem in the industry. All manufactures of semiconductor products are experiencing counterfeiting of their parts. Customers who inadvertently purchase counterfeit parts experience many problems such as loss of brand reputation, substandard performance, failed application, and increased cost of production and manufacturing delays. Fairchild is taking strong measures to protect ourselves and our customers from the proliferation of counterfeit parts. Fairchild strongly encourages customers to purchase Fairchild parts either directly from Fairchild or from Authorized Fairchild Distributors who are listed by country on our web page cited above. Products customers buy either from Fairchild directly or from Authorized Fairchild Distributors are genuine parts, have full traceability, meet Fairchild's quality standards for handing and storage and provide access to Fairchild's full range of up-to-date technical and product information. Fairchild and our Authorized Distributors will stand behind all warranties and will appropriately address and warranty issues that may arise. Fairchild will not provide any warranty coverage or other assistance for parts bought from Unauthorized Sources. Fairchild is committed to combat this global problem and encourage our customers to do their part in stopping this practice by buying direct or from authorized distributors.

#### **PRODUCT STATUS DEFINITIONS**

#### **Definition of Terms**

Datasheet Identification Product Status		Definition			
		Datasheet contains the design specifications for product development. Specification may change in any manner without notice.			
Preliminary	First Production	Datasheet contains preliminary data; supplementary data will be published at a later date. Fairchild Semiconductor reserves the right to make changes at any time without notice to improve design.			
No Identification Needed Full Production		Datasheet contains final specifications. Fairchild Semiconductor reserves the right to make changes at any time without notice to improve the design.			
Obsolete Not In Production		Datasheet contains specifications on a product that is discontinued by Fairchild Semiconductor. The datasheet is for reference information only.			

ON Semiconductor and are trademarks of Semiconductor Components Industries, LLC dba ON Semiconductor or its subsidiaries in the United States and/or other countries. ON Semiconductor owns the rights to a number of patents, trademarks, copyrights, trade secrets, and other intellectual property. A listing of ON Semiconductor's product/patent coverage may be accessed at <u>www.onsemi.com/site/pdf/Patent-Marking.pdf</u>. ON Semiconductor reserves the right to make changes without further notice to any products herein. ON Semiconductor makes no warranty, representation or guarantee regarding the suitability of its products for any particular purpose, nor does ON Semiconductor assume any liability arising out of the application or use of any product or circuit, and specifically disclaims any and all liability, including without limitation special, consequential or incidental damages. Buyer is responsible for its products and applications using ON Semiconductor products, including compliance with all laws, regulations and safety requirements or standards, regardless of any support or applications information provided by ON Semiconductor. "Typical" parameters which may be provided in ON Semiconductor data sheets and/or specifications can and do vary in different applications and actual performance may vary over time. All operating parameters, including "Typicals" must be validated for each customer application by customer's technical experts. ON Semiconductor does not convey any license under its patent rights of others. ON Semiconductor products are not designed, intended, or authorized for use as a critical component in life support systems or any FDA Class 3 medical devices or medical devices with a same or similar classification in a foreign jurisdiction or any devices intended for implantation in the human body. Should Buyer purchase or use ON Semiconductor haves against all claims, costs, damages, and expenses, and reasonable attorney fees arising out of, directly ori indirectly, any claim of personal injury or death

#### PUBLICATION ORDERING INFORMATION

#### LITERATURE FULFILLMENT:

Literature Distribution Center for ON Semiconductor 19521 E. 32nd Pkwy, Aurora, Colorado 80011 USA Phone: 303-675-2175 or 800-344-3860 Toll Free USA/Canada Fax: 303-675-2176 or 800-344-3867 Toll Free USA/Canada Email: orderlit@onsemi.com N. American Technical Support: 800–282–9855 Toll Free USA/Canada Europe, Middle East and Africa Technical Support: Phone: 421 33 790 2910

Japan Customer Focus Center Phone: 81-3-5817-1050 ON Semiconductor Website: www.onsemi.com

Order Literature: http://www.onsemi.com/orderlit

For additional information, please contact your local Sales Representative

© Semiconductor Components Industries, LLC

# **Mouser Electronics**

Authorized Distributor

Click to View Pricing, Inventory, Delivery & Lifecycle Information:

ON Semiconductor: FCH041N60E