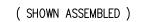
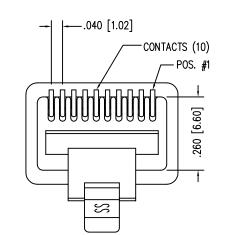


460 [11.68]-



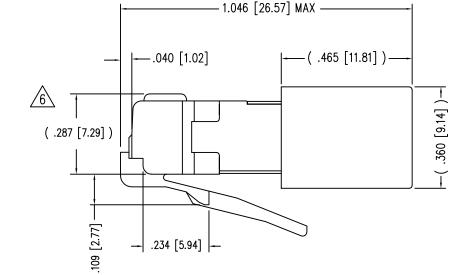
.540 [13.72])

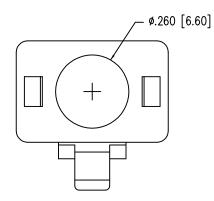
 \sim

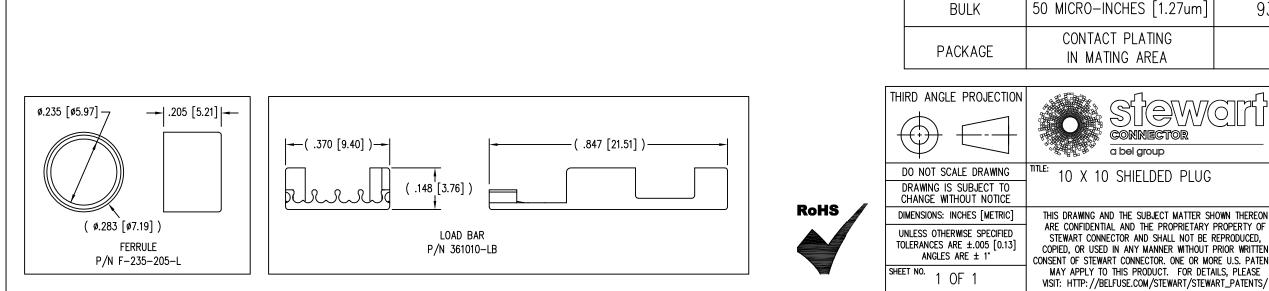


В

А







2

1

DATE	REV	ECN	APP'D. BY
1-7-15	A5	10172	TRM
3–16–16	A6	10619	TRM

В

А

NOTES: 1- PLUG KIT CONSISTS OF : PRE-INSERTED PLUG HOUSING & SHIELD LOAD BAR FERRULE 2- MATERIALS : FRONT HOUSING PLASTIC : CLEAR POLYCARBONATE, UL 94-VO LOAD BAR : CLEAR POLYCARBONATE, UL 94-VO SHIELD : TIN PLATED BRASS CONTACTS : PHOSPHOR BRONZE, SELECTIVE GOLD PLATING FERRULE : NICKEL OR TIN PLATED BRASS 3- CONTACTS TERMINATE STRANDED CONDUCTORS UP TO .037 [0.94] OUTSIDE DIAMETER OF INSULATION. 4- FOR PLUG SPECIFICATION SEE PR026-01. 5- DIMENSIONS & TOLERANCES COMPLY WITH TIA-1096 STANDARD. TERMINATED PLUG HEIGHT: .237 [6.02] ±.005 [0.13] ON CABLE 50 MICRO-INCHES [1.27um] 937-SP-361010-A108 PART NUMBER 11118 Susquehanna Trail South Siewari Glen Rock, PA 17327-9199 (717) 235-7512 CONNECTOR http://www.stewartconnector.com a bel group 10 X 10 SHIELDED PLUG DATE 1-17-94 THIS DRAWING AND THE SUBJECT MATTER SHOWN THEREON ARE CONFIDENTIAL AND THE PROPRIETARY PROPERTY OF STEWART CONNECTOR AND SHALL NOT BE REPRODUCED, DRN BY: RS DATE 1-17-94 APPD BY: COPIED, OR USED IN ANY MANNER WITHOUT PRIOR WRITTEN JW CONSENT OF STEWART CONNECTOR. ONE OR MORE U.S. PATENTS DWG NO. REV. MAY APPLY TO THIS PRODUCT. FOR DETAILS, PLEASE A6 CT360037

AutoCAD

Mouser Electronics

Authorized Distributor

Click to View Pricing, Inventory, Delivery & Lifecycle Information:

Bel: 937-SP-361010-A108