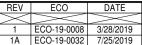
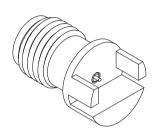
PART NUMBER	ITEM 1 BODY	ITEM 2 CONTACT	ITEM ③ INSULATOR		
145-0701-851	BRASS GOLD PL .00003 MIN OVER NICKEL PL.00005 MIN OVER COPPER	BERYLLIUM COPPER GOLD PL .00005 MIN OVER NICKEL PL.00005 MIN OVER COPPER	TEFLON		







ELECTRICAL:

IMPEDANCE: 50 OHMS FREQUENCY RANGE: 0-40 GHz

VSWR: 1.5 MAX

INSERTION LOSS: 0.05 √F dB MAX (F IN GHz)

WORKING VOLTAGE: 250 VRMS MAX AT SEA LEVEL

DIELECTRIC WITHSTANDING VOLTAGE: 1000VRMS MIN AT SEA LEVEL

INSULATION RESISTANCE: 5000 MEGOHM MIN

CONTACT RESISTANCE:

CENTER CONTACT - INITIAL 3 MILLIOHM MAX, AFTER

ENVIRONMENTAL NOT APPLICABLE

OUTER CONDUCTOR - INITIAL 2 MILLIOHM MAX, AFTER

ENVIRONMENTAL NOT APPLICABLE

RF LEAKAGE: -90dB TYPICAL AT 2.5GHz

MECHANICAL:

ENGAGEMENT/DISENGAGEMENT FORCE: 2 INCH-POUNDS MAX

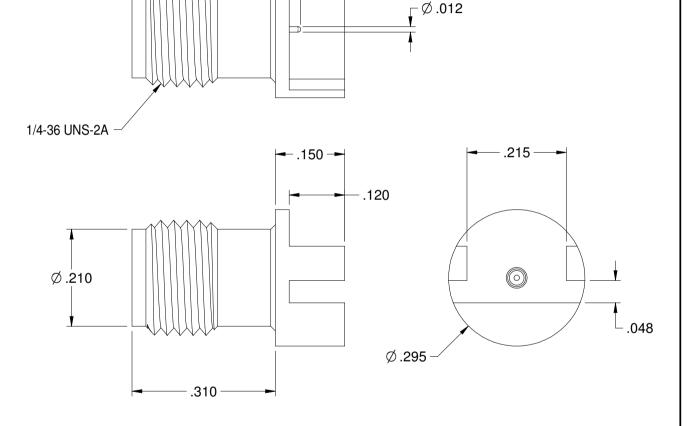
MATING TORQUE: 7 TO 10 INCH-POUNDS

DURABILITY: 500 CYCLES MIN

ENVIRONMENTAL:

OPERATING TEMPERATUR: -40 TO 85 ℃

THERMAL SHOCK: MIL-STD-202, METHOD 107, CONDITION B CORROSION: MIL-STD-202, METHOD 101, CONDITION B SHOCK: MIL-STD-202, METHOD 213, CONDITION I VIBRATION: MIL-STD-202, METHOD 204, CONDITION D MOISTURE RESISTANCE: MIL-STD-202, MEHTOD 106



.095

.460

a cinch		Model No. 145-0701-851			JOHNSON				
o bel group		RoHS2 ☑		Cage Code	Title:	2.92mm END	LAUNCH JA	CK FOR .0)42"
This PROPRIETARY Document is properly of Cinch Connectivity		2011/65/EU		ANGLE PROJECTION	BOARD				
	Finish:	UNLESS OTHERWISE SPECIFIED UNITS: NICH	_		Drawii				Rev.
understanding that it is not traced or copied without permission and is returnable	SEE NOTE Workmanship Std:	.XXX ±.003	Drawn	R.SHEN	145-0701-851			1A	
INTERPRET DRAWING IN ACCORDANCE WITH ASME Y14.5-2009.		.XXXX ±.0010 ANGLES ±1*00*	Date:	3/20/2019	Size	DO NOT SCALE		Sheet 1	of 1