

Specification

Part No.	:	OMB.5900.B10F21	
Product Name	:	Barracuda 5.9GHz C-V2X 10dBi	
		Omnidirectional Outdoor Antenna	
Features	:	Omnidirectional Radiation	
		Collinear Dipole Antenna	
		10dBi Peak Gain	
		Robust design for all weather operation	
		IP65 Waterproof	
		Length:550 mm; Ø24mm	
		Weight:245g	
		Connector: N-type Female	
		Wall/Pole Mount Bracket Included	
		RoHS & REACH compliant	



1.Introduction

The OMB.5900.B10F21 is a C-V2X (Cellular Vehicle to X) Antenna. It is a fiberglass omnidirectional outdoor antenna designed to operate in the 5.9 GHz band. This antenna's collinear dipole design allows it to radiate uniformly in the azimuth with a high gain (10dBi peak gain), providing coverage over long distances and minimizing the number of cells or nodes needed in a network.

The OMB.5900 is designed for C-V2X, the communications medium of choice for active safety V2V systems and also covers DSRC (Dedicated Short Range Communications) and supports high speed, low latency, and short-range V2V/V2X wireless communications.

The UV-resistant fiberglass housing makes the OMB.5900 more robust and safer than the traditional whip antenna and allows it to operate in a variety of harsh environments. It is also designed to withstand high wind load. The integrated aluminum mounting bracket is perfect for directly mounting the antenna onto a pole or a wall. The connector is an industry-standard N-type female. The connector can be customized subject to MOQ. Other frequencies and gains are available.

C-V2X is the communications medium of choice for active safety V2V/V2X (Vehicleto-Vehicle and Vehicle-to-Other) systems. Primarily allocated for vehicle safety applications, C-V2X supports high-speed, low-latency, short-range, V2V/V2X wireless communications.

For further optimization to customer-specific device environments and for support to integrate and test this antennas performance in your device, contact your regional Taoglas Customer Services Team.



2. Specification

	ELECTRICAL*				
Standard	C-V2X				
Band	5850~5925 MHz				
Antenna Type	Collinear Dipole Array				
Efficiency	63.97%				
Peak Gain	10.2 dBi				
Average Gain	-1.96 dBi				
Polarization	Vertical				
Impedance	50 ohms				
Max Input Power	50 watts				
Return Loss	<-15				
Radiation	Omni-Directional				
Vertical Beam-width	14 Deg				
Horizontal Beam-width	360 Deg				
Antenna Design	Dipole Array				
Internal Material	Copper				
Connector	N Type Female				
	MECHANICAL				
Length	550mm				
Mounting Frame	80*100mm				
Antenna Weight	245g				
Accessory Weight	Mounting Frame: 250g U Bolt: 70g/pcs				
Waterproof	IP65				
Application	Indoor/Outdoor				
Material	White Fiberglass				
Mounting Frame Material	A3 Steel Plate				
Mount Style	Pole Mount/Wall Mount				
Pole Diameter	Φ 40 ~ 50 mm				
ENVIRONMENTAL					
Storage and Operating Temperature	-40°C to +85°C				
Operating Humidity	lity 10%~80% non-condensing				
Storage Humidity 5%~80% non-condensing					

*Measurements taken in free space

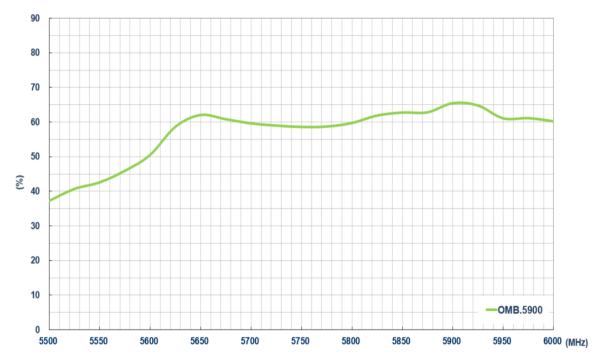


3.Antenna Characteristics



3.1 Return Loss

3.2 Efficiency

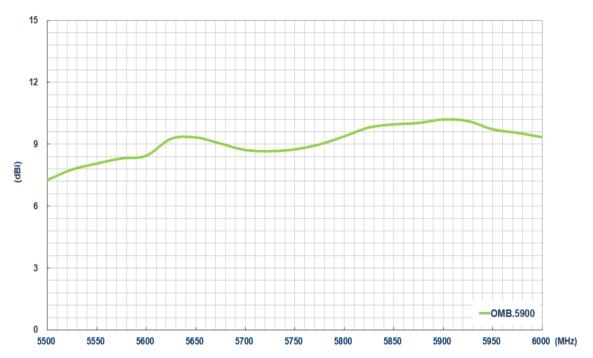




3.3 Average Gain




3.4 Peak Gain





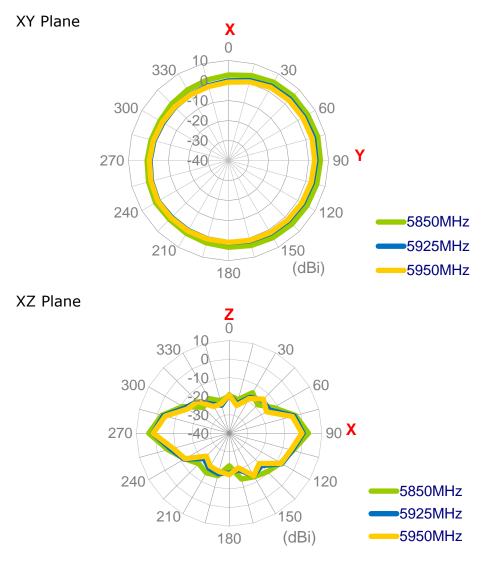
4. Antenna Radiation Pattern

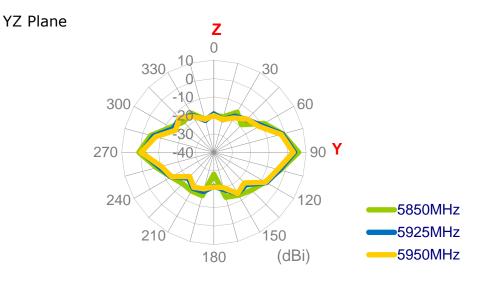
4.1. Antenna Test Set Up





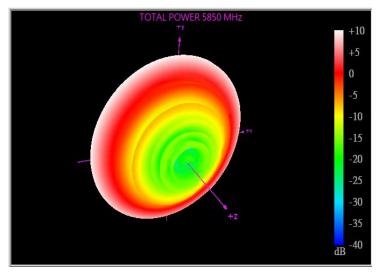
4.2. 2D Radiation Pattern



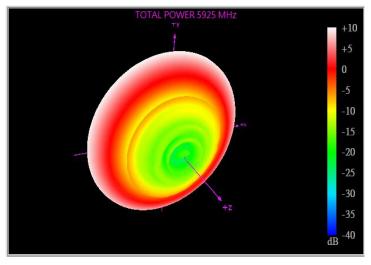




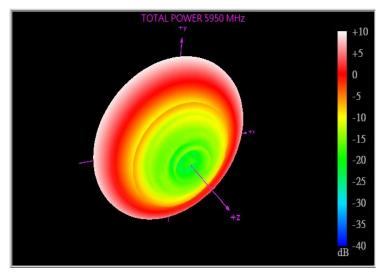
4.3. 3D Radiation Pattern



5850 MHz



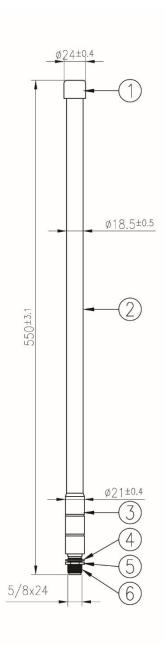
5925 MHz



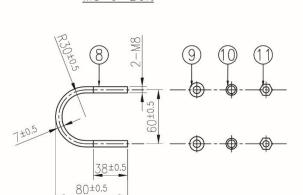
5950 MHz



5. Mechanical Drawing (Unit:mm)



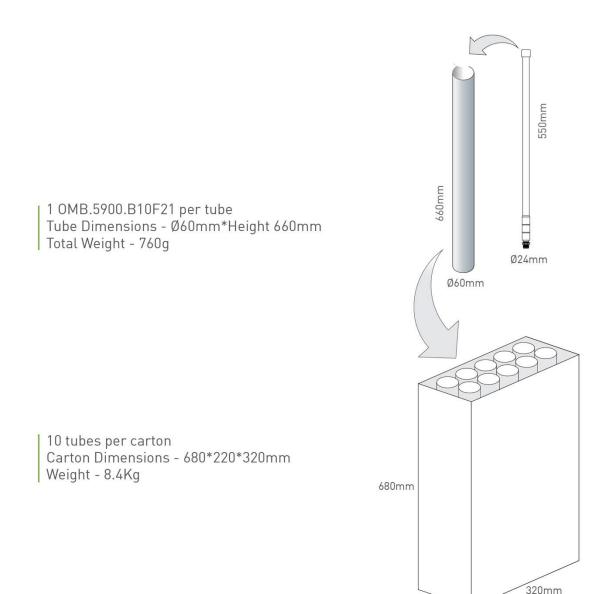
Mounting Frame 50±0.5 Ø16.5±0.5 50±0.5 20±0.5 100±0.5 Ð 4-ø9±0.5 0 50±0.3 80±0.5 7 φ Q 60±0.3 M8 U-Bolt



	Name	Material	Finish	QTY
1	Antenna Top	ABS	White	1
2	Antenna	Fiberglass	White	1
3	Joint Sleeve	Brass	Ni Plated	1
4	Nut	Brass	Ni Plated	1
5	Washer	Brass	Ni Plated	1
6	N Type (F)	Brass	Ni Plated	1
7	Mounting Frame	A3 Steel Plate	Gray	1
8	M8 U Bolt	A3 Steel Bar	Sliver	2
9	M8 Washer	Steel	Sliver	4
10	M8 Spring Washer	Steel	Sliver	4
11	M8 Nut	Steel	Sliver	4



6. Packaging



220mm



Taoglas makes no warranties based on the accuracy or completeness of the contents of this document and reserves the right to make changes to specifications and product descriptions at any time without notice. Taoglas reserves all rights to this document and the information contained herein. Reproduction, use or disclosure to third parties without express permission is strictly prohibited.

© Taoglas