
9155-000





The standard battery connector is specifically designed for mobile equipment.

The connectors are available in 3, 4 and 5 contact positions all on a 2.50mm pitch. The insulator height provides a 3mm spacing, with various contact nose heights from 1.20mm to 2.60mm, to provide spacing options to the end user.

All contacts are stamped and are rated to 3A, with Gold plating. Parts are supplied in tape and reel for automatic pick and place. Optional retaining brackets are available to provide greater strength when connected to the

Whatever your requirements, the 9155 series Battery Connector can also be customized to suit your applications.

APPLICATIONS

- Mobile Phones
- PDA
- Medical
- PMR
- Industrial

FEATURES AND BENEFITS

- Suitable for 5000 mechanical cycles.
- · Variety of contact heights offered to suit different mechanical designs.
- Connectors can be end to end stackable.
- RoHS Compliant available.

ELECTRICAL

- Current Rating: 3 Amp / Contact
- Voltage Rating: 125 VAC

ENVIRONMENTAL

• Operating Temperature: -40°C to +125°C

MECHANICAL

- Insulator Material: Glass-Filled Nylon 46; **UL94 V-O**
- Contact Material: Beryllium Copper
- · Plating: Gold over Nickel
- Durability: 5000 Cycles

HOW TO ORDER STANDARD



00

9155 **Series**

3 = 0034 = 0045 = 005

00X 00 Standard Battery No of Ways Connector

00 = Standard Force

X **Contact Height**

1 = 1.20 (0.047) / 1.65 (0.064)2 = 1.80 (0.071) / 2.10 (0.083)3 = 2.30(0.091) / 2.60(0.102)

01 **Bracket**

01 = With Bracket

X **Plating Option** 6 = 0.4µm Selective Gold, Standard

RoHS

8 = 0.8µm Selective Gold, Special Order

REDUCED NOSE

00 **Prefix** 00 = Standard 58 = Special

9155 **Series**

00X No of Ways 3 = 003

4 = 004

5 = 005

05 Standard Battery Connector 05 = Reduced Nose

X **Contact Height**

1 = 1.20 (0.047) / 1.50 (0.059)2 = 1.80 (0.071) / 2.10 (0.083) 3 = 2.30 (0.091) / 2.60 (0.102)

01 **Bracket**

01 = With Bracket

Plating Option

6 = 0.4µm Selective Gold, Standard

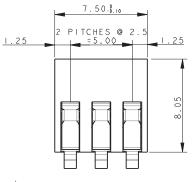
8 = 0.8 µm Selective Gold, Special Order



9155-000



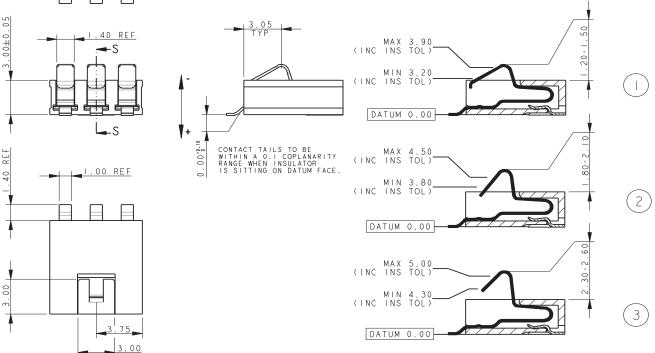
3 WAY BATTERY CONNECTOR



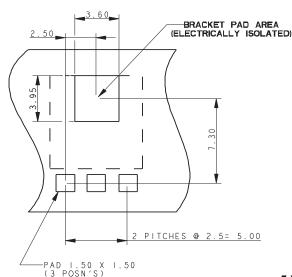
NOTES:

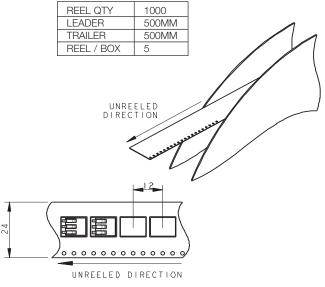
- 1. FOR MORE INFORMATION REFER TO PRODUCT SPEC 201-01-050.
- 2. GENERAL TOLERANCE ±0.20 UNLESS OTHERWISE STATED.
- 3. FOR MATING PAD DETAILS REFER TO PAGE 5.
- 4. INSULATOR MATERIAL: 30% GLASS FILLED NYLON 46, UL94 V-O. COLOR BLACK.
- 5. CONTACT MATERIAL: BERYLLIUM COPPER.
- 6. CONTACT PLATING: SELECTIVE GOLD OVER NICKEL. PURE TIN ON TAILS.
- 7. BRACKET MATERIAL: PHOSPHOR BRONZE.
- 8. BRACKET PLATING: PURE TIN OVER NICKEL.

MATING CONDITIONS



PCB BOARD LAYOUT



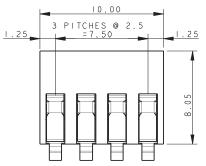




9155-000

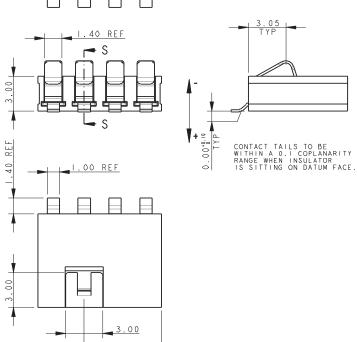


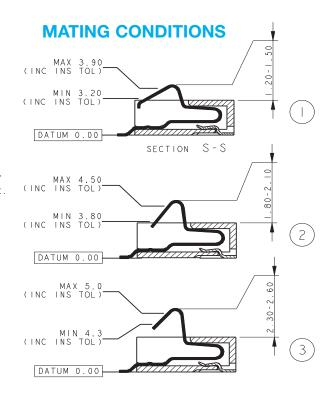
4 WAY BATTERY CONNECTOR



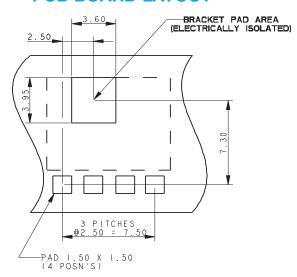
NOTES:

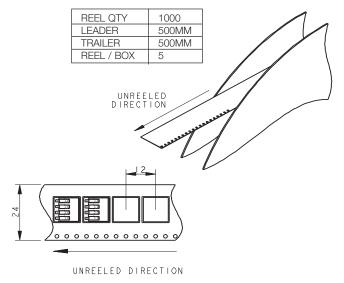
- 1. FOR MORE INFORMATION REFER TO PRODUCT SPEC 201-01-050.
- 2. GENERAL TOLERANCE ±0.20 UNLESS OTHERWISE STATED.
- 3. FOR MATING PAD DETAILS REFER TO PAGE 5.
- 4. INSULATOR MATERIAL: 30% GLASS FILLED NYLON 46, UL94 V-O. COLOR BLACK.
- 5. CONTACT MATERIAL: BERYLLIUM COPPER.
- 6. CONTACT PLATING: SELECTIVE GOLD OVER NICKEL. PURE TIN ON TAILS.
- 7. BRACKET MATERIAL: PHOSPHOR BRONZE.
- 8. BRACKET PLATING: PURE TIN OVER NICKEL.





PCB BOARD LAYOUT



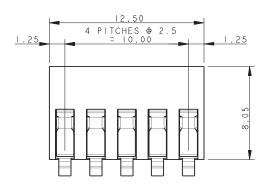




9155-000



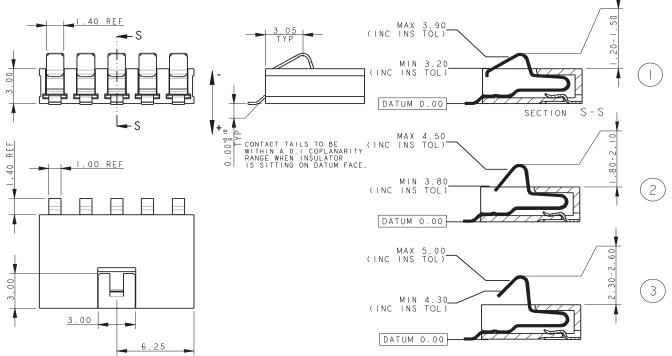
5 WAY BATTERY CONNECTOR



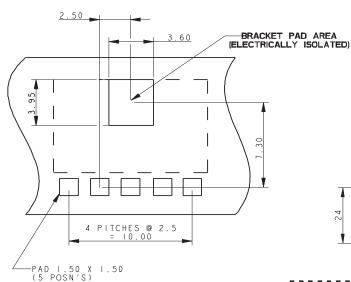
NOTES:

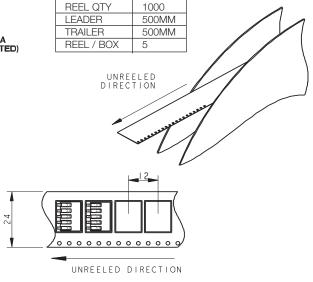
- 1. FOR MORE INFORMATION REFER TO PRODUCT SPEC 201-01-050.
- 2. GENERAL TOLERANCE ±0.20 UNLESS OTHERWISE STATED.
- 3. FOR MATING PAD DETAILS REFER TO PAGE 5.
- 4. INSULATOR MATERIAL: 30% GLASS FILLED NYLON 46, UL94 V-O. COLOR BLACK.
- 5. CONTACT MATERIAL: BERYLLIUM COPPER.
- 6. CONTACT PLATING: SELECTIVE GOLD OVER NICKEL. PURE TIN ON TAILS.
- 7. BRACKET MATERIAL: PHOSPHOR BRONZE.
- 8. BRACKET PLATING: PURE TIN OVER NICKEL.

MATING CONDITIONS



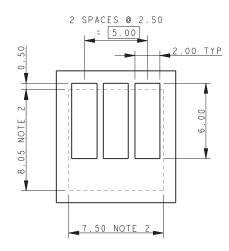
PCB BOARD LAYOUT



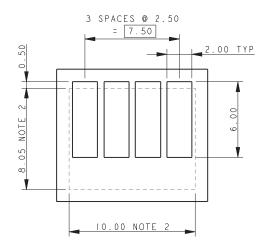




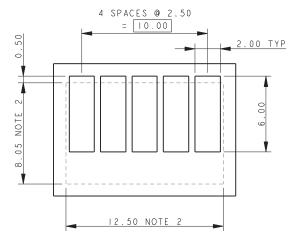
STANDARD BATTERY - MATING PADS



3 WAY MATING PADS



4 WAY MATING PADS



5 WAY MATING PADS

NOTES:

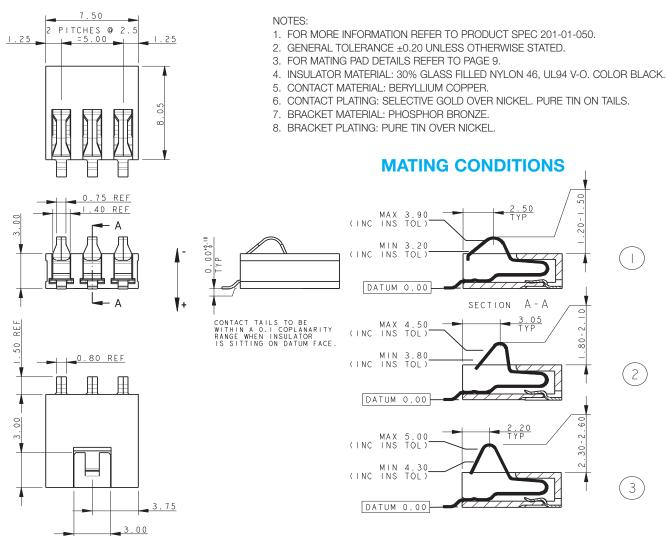
- 1. SUGGESTED MATING PADS FOR STANDARD BATTERY CONNECTORS.
- 2. OUTLINE OF CONNECTOR.
- 3. PREFERED PLATING ON PADS GOLD OVER NICKEL.
- 4. PAD LENGTH MAY REQUIRE ADJUSTMENT OF MATCH THE CUSTOMERS ASSEMBLY.
- 5. REFERENCE DIMENSIONS.



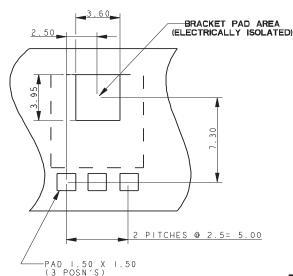
9155-000

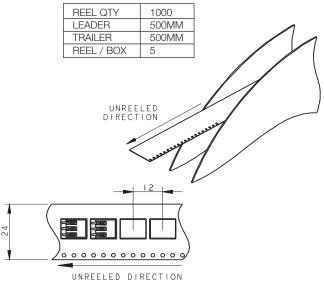


3 WAY BATTERY CONNECTOR REDUCED NOSE



PCB BOARD LAYOUT



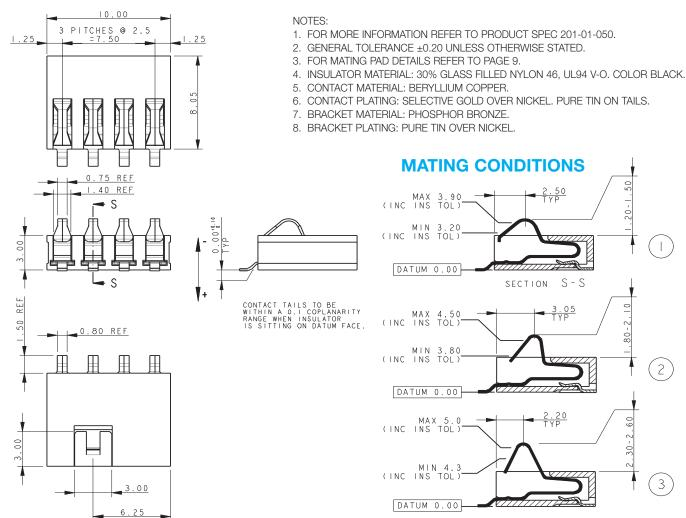




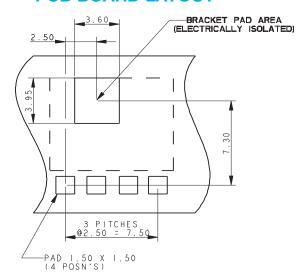
9155-000




4 WAY BATTERY CONNECTOR REDUCED NOSE



PCB BOARD LAYOUT



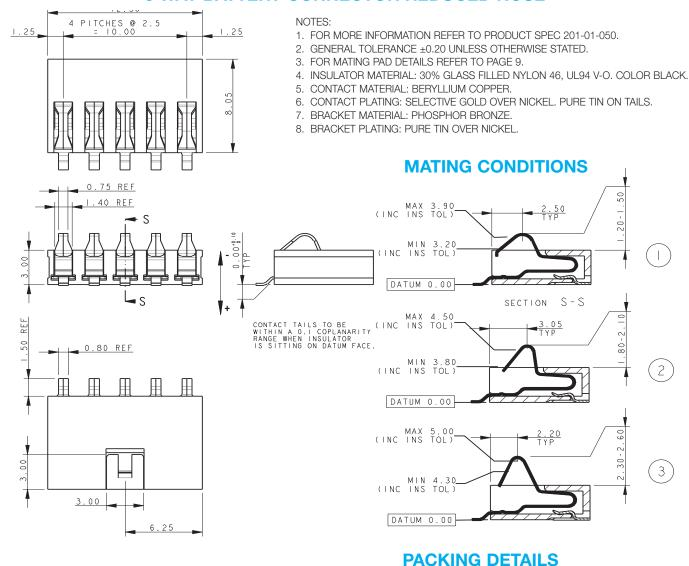


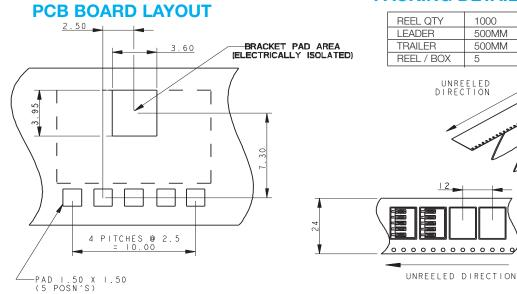


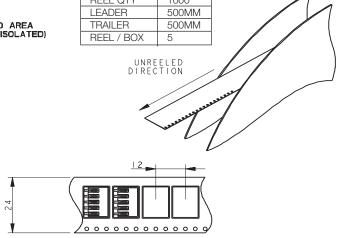




5 WAY BATTERY CONNECTOR REDUCED NOSE

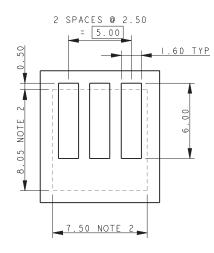




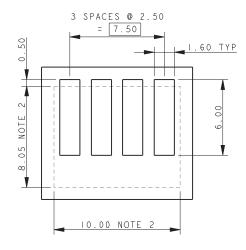




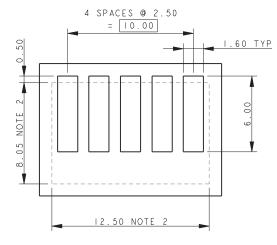
STANDARD BATTERY - MATING PADS



3 WAY MATING PADS



4 WAY MATING PADS



5 WAY MATING PADS

NOTES:

- 1. SUGGESTED MATING PADS FOR STANDARD BATTERY CONNECTORS.
- 2. OUTLINE OF CONNECTOR.
- 3. PREFERED PLATING ON PADS GOLD OVER NICKEL.
- 4. PAD LENGTH MAY REQUIRE ADJUSTMENT OF MATCH THE CUSTOMERS ASSEMBLY.
- 5. REFERENCE DIMENSIONS.



Mouser Electronics

Authorized Distributor

Click to View Pricing, Inventory, Delivery & Lifecycle Information:

AVX: