

59141 Miniature Flange Mount Sensor + 57141 Actuator







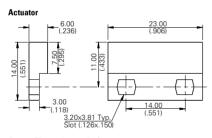
Agency Approvals

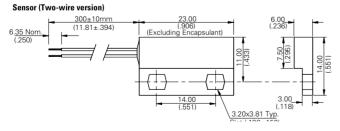
Agency	Agency File Number		
c AL °us	E61760		

Note: Contact Littelfuse for specific agency approval ratings

Dimensions

Dimensions in mm (inch)





Description

The 59141 is a miniature flange mounting reed sensor occupying only 3.22cm² (0.500"2) board space with a choice of normally open, normally open high voltage, normally closed or changeover contacts. It's case design enables screw or adhesive mounting and the wires exit from top left hand side. It is also available with left hand exit - see 59140 Series. It is capable of switching up to 265Vac/300Vdc at 10VA. The 59141 functions best with the matching actuator 57141-000.

Note: The 57141 Actuator is sold separately.

Features

- Magnetically operated position
- · Customer defined sensitivity
- Choice of cable length and connector
- RoHS compliant

Benefits

- Hermetically sealed, magnetically operated contacts continue to operate long after optical and other technologies fail due to contamination
- No standby power requirement
- Operates through non-ferrous materials such as wood, plastic or aluminium
- · Excellent for switching microcontroller logic level loads

Applications

- Position and limit sensing
- Security system switch
- Linear actuators
- Door switch

Schematics	Switch Type
Black Black	1 and 2
Black Blue White	3
Black Black	4



59141 Miniature Flange Mount Sensor + 57141 Actuator

Electrical Ratings

Contact Type			Normally Open	Normally Open High Voltage	Change Over	Normally Closed	
Switch Type			1	2	3	4	
Contact Rating ¹		VA/Watt - max.	10	10	5	5	
Voltage ⁴	Switching ² Breakdown ³	Vdc - max. Vac - max. Vdc - min.	200 140 250	300 265 400	175 120 200	175 120 200	
Current ⁴	Switching ² Carry	Adc - max. Aac - max. Adc - max.	0.5 0.35 1.2	.40 0.30 1.4	0.25 0.18 1.5	0.25 0.18 1.5	
Resistance ⁵	Contact, Initial Insulation	Ω - max. Ω - min.	0.2 10 ¹⁰	0.2 10 ¹⁰	0.2 10 ⁹	0.2 10 ⁹	
Capacitance	Contact	pF - typ.	0.3	0.2	0.3	0.3	
Temperature	Operating	°C	-40 to +105	-20 to +105	-40 to +105	-40 to +105	
Product Characteristics							
Operate Time ⁶		ms - max.	1.0	1.0	3.0	3.0	
Release Time ⁶		ms - max.	1.0	1.0	3.0	3.0	
Shock 7	11ms ½ sine	G - max.	100	100	50	50	
Vibration ⁷	50-2000 Hz	G - max.	30	30	30	30	

Notes:

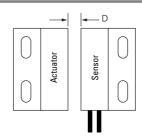
- 1. Contact rating Product of the switching voltage and current should never exceed the wattage rating. Contact Littelfuse for additional load/life information.
- 2. When switching inductive and/or capacitive loads, the effects of transient voltages and/or currents should be considered. Refer to Application Notes AN108A and AN107 for details.
- 3. Breakdown Voltage per MIL-STD-202, Method 301.
- 4. Electrical Load Life Expectancy Contact Littelfuse with voltage, current values along with type of load.
- 5. This resistance value is for 11.81mm wire length. Resistance changes when wire lengthens.
- 6. Operate (including bounce)/Release Time per EIA/NARM RS-421-A, diode suppressed coil (Coil II).
- 7. Shock and Vibration per EIA/NARM RS-421-A and MIL-STD-202.
- 8. For custom modifications to the wire length or size, or adding a special connector, please contact Littelfuse.

Sensitivity Options (Using 57141 Actuator)

Select Option		S		Т		U		v	
	Switch Type	Pull-In AT Range	Activate Distance -D mm (inch) Average	Pull-In AT Range	Activate Distance - D mm (inch) Average	Pull-In AT Range	Activate Distance - D mm (inch) Average	Pull-In AT Range	Activate Distance - D mm (inch) Average
1	Normally Open	12-18	10.4 (.410)	17-23	8.4 (.330)	22-28	7.2 (.283)	27-33	6.3 (.248)
2	High Voltage			17-23	8.4 (.330)	22-28	7.2 (.283)	27-33	6.3 (.248)
3	Change Over	15-20	11.6 (.457)	20-25	10.6 (.417)	25-30	10.0 (.394)		-
4	Normally Closed	15-20	11.6 (.457)	20-25	10.6 (.417)	25-30	10.0 (.394)	_	_

Noto:

- 1. Pull-In AT Range: These AT values are the bare reed switch AT before modification.
- 2. The activation distance is average value on the final sensor assembly.





59141 Miniature Flange Mount Sensor + 57141 Actuator

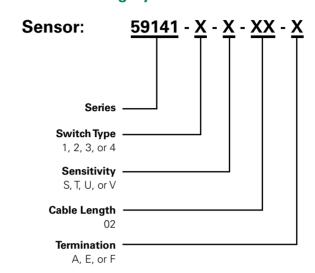
Cable Length Specification

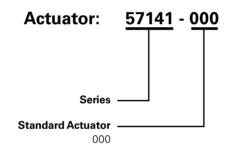
Cable Type: 24 AWG 7/32 PVC 105°C UL1430/UL1569				
Select Option	Cable Length mm (inch)			
02	300 (11.81)			

Termination Specification

Termination Options								
Select Option								
А	Tinned leads (6.4±0.76)mm							
F	Untinned leads (6.4±0.76)mm							
Е	JST type XHP 2.5mm pitch							

Part Numbering System





Note: The 57141 Actuator is sold separately.

Packaging

Packaging Option	Packaging Specification	Quantity	Quantity & Packaging Code	Taping Width
Bulk	Bulk	500	N/A	N/A

Disclaimer Notice - Information furnished is believed to be accurate and reliable. However, users should independently evaluate the suitability of and test each product selected for their own applications. Littlefuse products are not designed for, and may not be used in, all applications. Read complete Disclaimer Notice at www.littlefuse.com/disclaimier-electronics.