OMRON Rotay DIP Switch

Internally Sealed DIL-IC Type Rotary DIP Switch

- A precise rotary cam and contact driving mechanism achieve compactness for high-density mounting.
- Top/Side-actuated models available.
- Insert-molded terminals and an O-ring sealed rotor combine to form a sealed structure equivalent to IP64 (IEC-60529) to prevent flux penetration and provides high contact reliability even in dusty locations.
- Offset between terminal pins and side of case allows simple circuit inspection.




■List of Models

	Type (actuator color)	Top actuated (Orange)		Side actuated (Orange)	
No. of switching positions	Output code	Quantity per tube		Quantity per box	
10	BCD Decimal		A6C-10R (N)	100	A6CV-10R
16	BCD Hexadecimal	55	A6C-16R (N)	100	A6CV-16R

Note: Order in multiples of the package quantity.

■Ratings/Characteristics

Rating (resistive load)		0.1 A at 30 VDC 10 μA (minimum current) at 3.5 VDC		
Ambient operating tem	perature	-20 to 70°C 60%RH max. (with no icing or condensation)		
Ambient operating hum	nidity	35% to 95%RH (at 5 to 35°C)		
Insulation resistance		100 M Ω min. (at 250 VDC with insulation tester)		
Contact resistance (initial value)		200 mΩ max.		
Dielectric strength	ength Between terminals 250 VAC for 1 min			
Vibration resistance	Malfunction	10 to 55 Hz, 1.5-mm double amplitude		
Shock resistance Malfunction 300 m/s ² min.		300 m/s ² min.		
Durability	Electrical 2,000 steps min.			
Washing		Possible		
Degree of protection		Internally sealed (IEC IP64)		
Operating torque		0.98 × 10 ⁻² N·m {1 gf·m} max.		
Weight		Top actuated type: approx. 0.4 g Side actuated type: approx. 0.8 g		



A6C/A6CV

■Output Codes

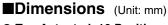
10-position Models

Code	BCD Decimal code				
Position	1	2	4	8	
0					
1	•				
2		•			
3	•	•			
4			•		
5	•		•		
6		•	•		
7	•	•			
8				•	
9	•			•	

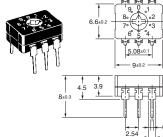
16-position Models

Code	BCD Hexadecimal code				
Position	1	2	4	8	
0					
1	•				
2		•			
3	•	•			
4			•		
5	•		•		
6		•	•		
7	•	•	•		
8				•	
9	•			•	
Α		•		•	
В	•	•		•	
C			•	•	
D	•		•	•	
E		•	•	•	
F	•	•	•	•	

Note: "•" indicates that the internal switch is ON.

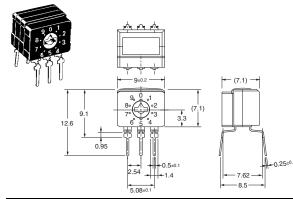


• Top Actuated, 10 Positions A6C-10R (N)

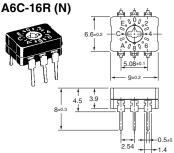


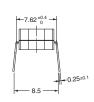


• Side Actuated, 10 Positions A6CV-10R

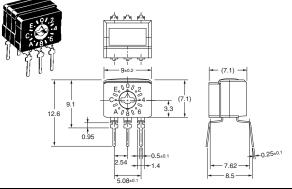


• Top Actuated, 16 Positions





• Side Actuated, 16 Positions A6CV-16R



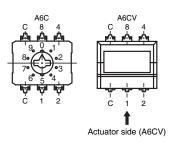
Note: Unless otherwise specified, a tolerance of ± 0.4 mm applies to all dimensions.

Internal Connections/Terminal arrangement/PCB Dimensions (Unit: mm)

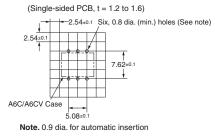
Contact Form (Top View)



Terminal arrangement



Mounting holes (top view)



Precautions

Be sure to read the Safety precautions common to all DIP Switches for correct use.

Application examples provided in this document are for reference only. In actual applications, confirm equipment functions and safety before using the product.
Consult your OMRON representative before using the product under conditions which are not described in the manual or applying the product to nuclear control systems, railroad systems, aviation systems, vehicles, combustion systems, medical equipment, amusement machines, safety equipment, and other systems or equipment that may have a serious influence on lives and property if used improperly. Make sure that the ratings and performance characteristics of the product provide a margin of safety for the system or equipment, and be sure to provide the system or equipment with double safety mechanisms.

Note: Do not use this document to operate the Unit.

OMRON Corporation

Electronic and Mechanical Components Company

Contact: www.omron.com/ecb

Cat. No. A053-E1-08 1014(0207)(O)

Mouser Electronics

Authorized Distributor

Click to View Pricing, Inventory, Delivery & Lifecycle Information:

Omron:

A6C-16R(N) A6C-10R(N) A6CV-16R A6CV-10R