Toggle Switches



Well known for their quality and reliability, Bulgin's toggle switches are cost effective solutions to many existing applications. These switches offer features at an attractive price point often well below that of the existing competition.

- O Nylon and Metal switch variants
- Multiple Lever Options
- Ratings up to 20A, 250V ac 277V ac
- IP67 panel seal versions, supplied complete with gaskets (3900 Series – All Variants)
- Single and double Contact
- O Choice of circuit options including 3 position and momentary
- O Mounting hole: 12.2mm diameter.
- Sealing accessories available
- Quick Connect, Solder, Screw and PCB Termination Options





3900 Metal Toggle Switches 16A 250Vac - IP67 Sealed Versions





Key Features

- Metal toggle switches
- Ratings up to 20A, 277V ac
- Single and double Contact
- O Choice of circuits including 3 position and momentary
- Sealed version supplied complete with gaskets
- O Panel seal version to IP67
- 0 6.3mm terminals
- O Guard option

Terminal	Function		Actuator	Body	Options
C	3900	Double Contact	A	A Single Contact Thread: 15/32" x 32TPI Keyway	Neck Seal M539 Actuator is visible
6.3×0.8	3901 ON - OFF (momentary ON) 1 • • • • • • • • • • • • • • • • • • •	ON - OFF 3951 ON - OFF (momentary ON) ↑: 3952 ON - OFF	Metal toggle finish is nickel plate	Panel sealed, single Contact Thread: 15/32* x 32TPI	Covers have internal nylon nuts M1080-2
To.5 Screw & Clamp	(momentary OFF) 3910 ON - ON 3911 ON - ON (momentary 1 side)	(momentary OFF) +	Metal Metal toggle finish is nickel plate	Double Contact, without barrier Thread: 15/32* x 32TPI	Covers have internal metal hex nuts Fixing nuts Nickel plated brass are supplied
T 10.5	3920 ON - OFF - ON μ 3921 ON - OFF - ON μ (momentary 1 side)	3970 ON - OFF - ON μ 3971 ON - OFF - ON μ (momentary 1 side)	E	B Double Contact, with barrier Thread: 15/32* x 32TPI Koyway 17,5 10,0 30,6 Panel sealed, double Contact, with terminal barrier Thread: 15/32* x 32TPI	Knurled Front nut Panel thickness 4.0 with backnut Plate P236 Plate SP or DP
	3922 ON - OFF - ON μ (momentary 2 sides)	3972 ON - OFF - ON μ (momentary 2 sides)	38.1 Metal toggle finish is nickel plate	Switches with F togles have double Contact bodies, regardless of circuit	ON
			17.5 Metal toggle finish is nickel plate	Panel sealed, double Contact, without terminal barrier arminer Thread: 15/32* x 32TPI	



Approvals and specifications

W UL/CSA Ratings 3901, 3902, 3920, 3921, 3922 16A, 277Vac 1 HP, 250Vac

91 © 7A, 72Vdc 14A, 36Vdc

> 3910, 3901, 3952, 3960, 3961, 3970, 3971, 3972 16A, 277Vac 1 HP, 250Vac 1/2 HP, 125Vac 7A, 72Vdc 14A, 36Vdc

3900, 3950 20A, 277Vac 1 HP, 250Vac 1/2 HP, 125Vac 7A, 72Vdc 14A, 36Vdc

ENEC Ratings 3900, 3901, 3902, 3950, 3952, 3960, 3961 16(4)A 250Vac

3910, 3911, 3920, 3921, 3922, 3951, 3970, 3972 10 4)A 250Vac

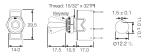
Approvals and ratings vary with function. 3mm contact gap except where marked $\boldsymbol{\mu}.$

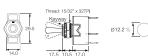
* CSA approval for A and B bodies only

Dimensions mm) * Indicates ON position (for ON - OFF switches)

Single Contact

(C terminals shown)







Double Contact

(C terminals shown with barrier)



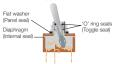






Toggle Switch - sealed version

BE and BF types



Guard TG1-RED



Examples







C3920BA - - -





C3950BF - - -



C3972BB - - -





Key Features

- Nylon toggle switches
- Ratings up to 20A, 250V ac
- Single and double Contact
- Wide choice of terminals
- Choice of circuit options including 3 position
- Flat & round actuator options

Approvals and specifications

4 16(4)A 250Vac T85

UL 20A 250Vac Non Ind (Single Contact)
UL 16A 250Vac Non Ind (Double Contact)
UL CSA (2 pos types) 250Vac 1hp, 125Vac 1/2hp
UL CSA (3 pos types) 250Vac 1/2hp, 125Vac 1/4hp
CSA 16A 250Vac Non Ind
UL 85°C, file E45221, CSA file LR10990
UL and CSA N/A on momentary types

Selective "A, B, C" and "OFF, A, A+B" circuits at 5 amp also available. 3mm contact gap except where marked μ .

Terminal	Function		Actuator	Body	Options
C 9.1	Single Contact 1700 ON - OFF	Double Contact 1750 ON - OFF	H 16.4	Single Contact Thread: 15/32" x 32TPI Keyway 10.0	Neck Seal M539 Material - Nitrile (H & R Actuators) Actuator visible Cover M1080 Material - EPDM (R Actuator only)
K 2.0 1 9.1 T 7.0	1710 μ ON - ON 1720 μ ON - OFF - ON	1760 μ ON - ON TITE 1770 μ ON - OFF - ON TITE 1770 μ ON - OFF - ON	R 13.8	Double Contact Thread: 15/32" x 32TPI Keyway 10.0 15 ± 0.1 012.2 ± Panel hole (all types)	Cover M531 Material - PVC (R Actuator only) Covers have internal nylon nuts Fixing nuts (Standard is M506 & T92) T5 Hex brass M506 Hex nylon
X 4.0 1 9.1	1721 μ ON - OFF - ON μ (momentary 1 side) 1722 ON - OFF - ON μ (momentary 2 sides)		The switch is on between centre terminals (2 & 5) and the terminals over which the lever is positioned.	Panel thickness (Max) Both nuts - 3.5mm Less backnut - 6.5mm	T92 Knurled brass - 16,00



Dimensions mm) * Indicates ON position (for ON - OFF switches)

Single Contact

(C terminals shown)







Optional F00232PAAA plate SP or DP

Double Contact

(C terminals shown)





Without barrier



With barrier 1A 2A 3A

Examples











C1700R - -

C1700H - -

C1760R - -

C1750H - -