Compact 2.4 GHz WiFi/Bluetooth/BLE Patch Antenna

APARN1204-S2450

Features

- Compact 12.0 x 12.0 mm patch
- Peak gain of 2 dBi
- Linear polarization
- Surface mount
- 2.4 GHz WiFi/Bluetooth support



12.0 x 12.0 x 4.0 mm RoHS/RoHS II Compliant MSL = N/A

Applications

- WiFi/Bluetooth/BLE/Zigbee/ISM
- IoT
- Drones, robotics
- AR/VR applications
- Industrial controls

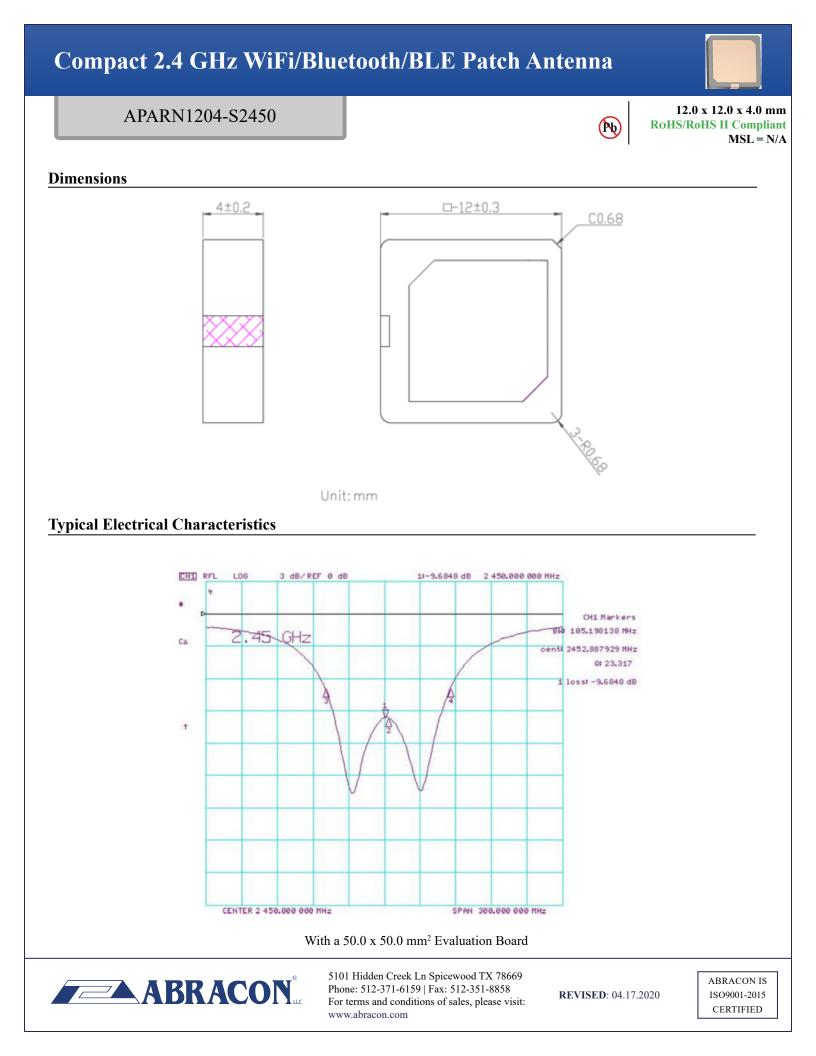
Electrical Characteristics

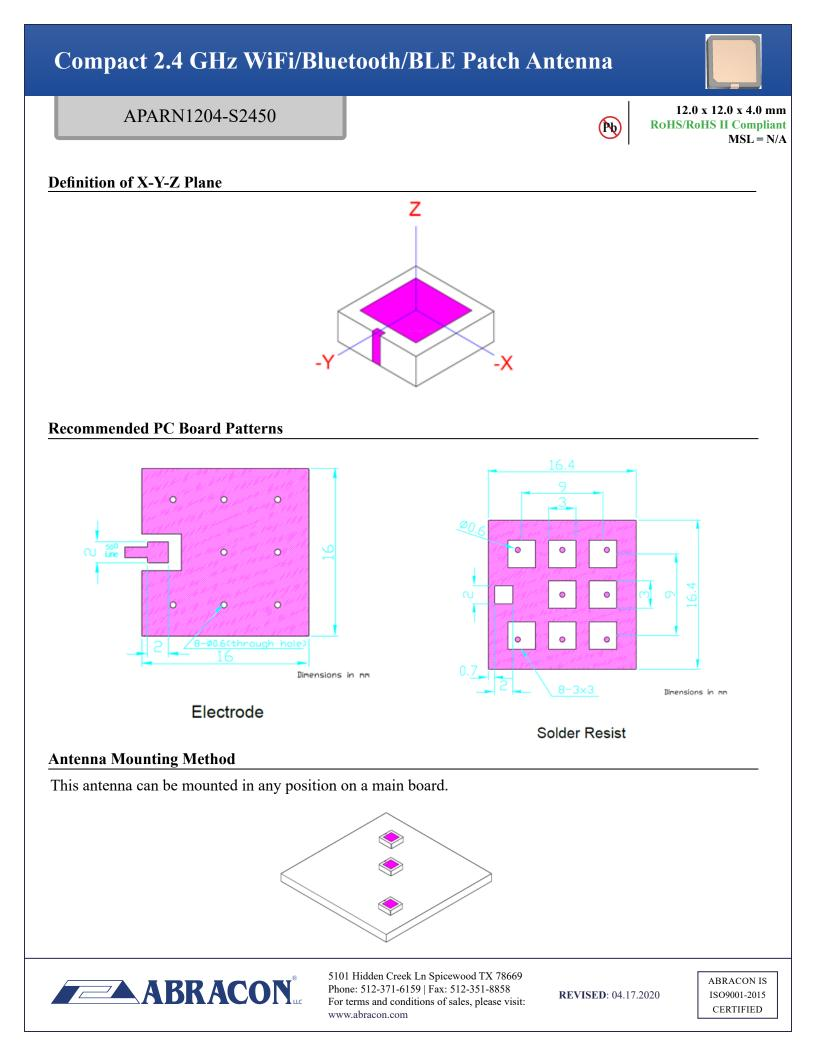
Item	Spec	
Working Frequency	2400~2500MHz	
Bandwidth	100MHz @ -7dB Return Loss	
Dimension	12.0 x 12.0 x 4.0mm	
VSWR	3.0 max @ Center Frequency	
Peak Gain	+2 dBi typ.	
Polarization	Linear	
Impedance	50 Ω	
Operating Temperature	-40°C to +105°C	
Termination	Ag (Environmentally-Friendly Pb Free)	

* Above values are measured on $50.0 \times 50.0 \text{ mm}^2$ Evaluation Board



5101 Hidden Creek Ln Spicewood TX 78669 Phone: 512-371-6159 | Fax: 512-351-8858 For terms and conditions of sales, please visit: www.abracon.com





Compact 2.4 GHz WiFi/Bluetooth/BLE Patch Antenna

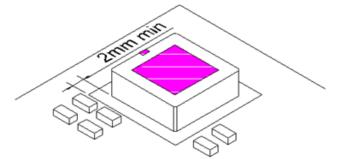
APARN1204-S2450



12.0 x 12.0 x 4.0 mm RoHS/RoHS II Compliant MSL = N/A

Antenna Mounting Method

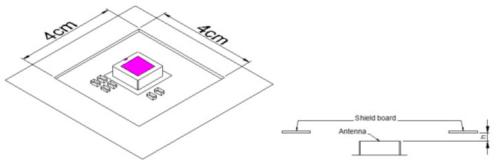
Other components should be mounted about 2mm apart from the antenna (16x16mm land pattern recommended).



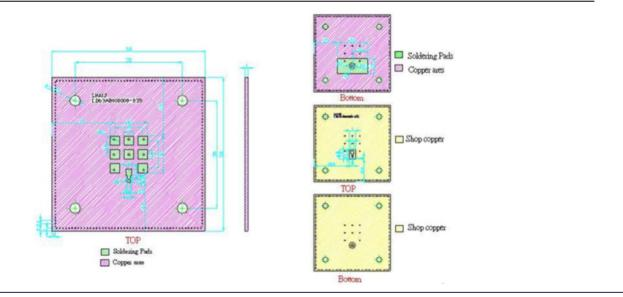
Surroundings Around Mounted Antenna

The surroundings around the mounted antenna should be preferably free from any metal piece, because the gain and directivity are affected by a metal piece.

If the antenna is incorporated in equipment with electromagnetic shielding, open a 4×4 cm or larger window through the shielding (h=0mm). Then its gain is hardly lower. (If h is high, make the window larger).



Evaluation Board Dimensions





5101 Hidden Creek Ln Spicewood TX 78669 Phone: 512-371-6159 | Fax: 512-351-8858 For terms and conditions of sales, please visit: www.abracon.com

REVISED: 04.17.2020

APARN1204-S2450

Pb

12.0 x 12.0 x 4.0 mm RoHS/RoHS II Compliant MSL = N/A

Environmental Conditions

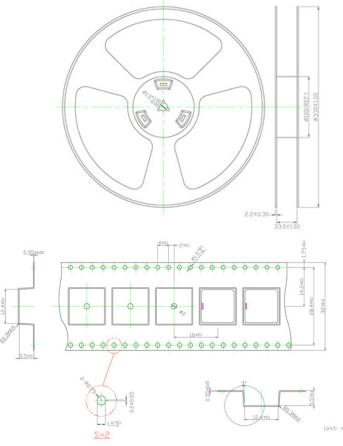
Item	Spec
Operational Temperature	-40°C to + 105°C
Relative Humidity	0% to 95% @ +40°C
Maximum Temperature for Soldering of Feed Pin	+290°C for 3 seconds

Precautions

- Antenna pattern use an silver electrode.
- Please don't use the corrosion gas (sulfur gas, chlorine gas) in the atmosphere.
- Please don't direct solder onto the silver electrode of Antenna pattern.

Packaging

- 1. 500pcs/reel
- 2. 350 x 340 x 67mm(500pcs/Carton-Inside)
- 3. 370 x 370 x 300mm(2000pcs/Carton-Outside)
- 4. GW 10.46KG





5101 Hidden Creek Ln Spicewood TX 78669 Phone: 512-371-6159 | Fax: 512-351-8858 For terms and conditions of sales, please visit: www.abracon.com

REVISED: 04.17.2020

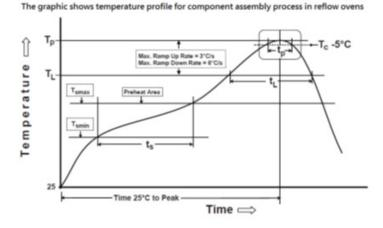
APARN1204-S2450

Recommended Reflow Soldering Profile

Abracon Products can be assembled following Pb-free assembly. According to the standard **IPC/JDEC J-STD-020C**, the temperature profile suggested is as follows:

Phase	Profile features	Pb-Free Assembly (SnAgCu)
PREHEAT	-Temperature Min(Tsmin)	150℃
	-Temperature Max(Tsmax)	200°C
	-Time(ts) form (Tsmin to Tsmax)	60-120 seconds
RAMP-UP Avg. Ramp-up Rate (Tsmax to TP)		3℃/second(max)
REFLOW	-Temperature(TL)	217℃
	-Total Time above TL (t L)	30-100 seconds
PEAK	-Temperature(TP)	260°C
	-Time(tp)	20-30 second
RAMP-DOWN	Rate	6℃ / second max.
Time from 25°C to Peak Temperature		8 minutes max.
Composition of solder paste		96.5Sn/3Ag/0.5Cu
Solder Paste Model		SHENMAO PF606-P26

Note: All the temperature measure points are on the top surface of the component. If the temperature is over recommended, it will make the component surface peel or damage.



5101 Hidden Creek Ln Spicewood TX 78669 Phone: 512-371-6159 | Fax: 512-351-8858 For terms and conditions of sales, please visit: www.abracon.com

REVISED: 04.17.2020





Compact 2.4 GHz WiFi/Bluetooth/BLE Patch Antenna

APARN1204-S2450

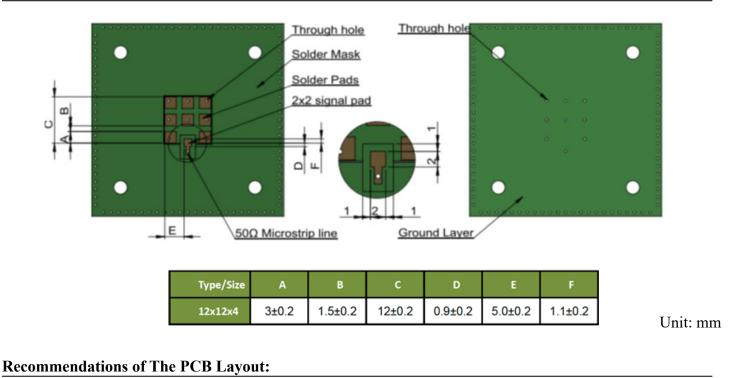
Soldering With Iron:

Soldering condition:


Soldering iron temperature 270±10 °C.

Apply preheating at 120 °C for 2-3 minutes. Finish soldering for each terminal within 3 seconds. If soldering iron is over the temperature 270 ± 10 °C or his held longer than 3 seconds, it will make the component surface peel or damage.

Recommendations of the Antenna Foot Print Tables:



- a. It needs at least 5mm clearance between LCD panel/shielding and around antenna.
- b. Keep ground area around antenna as symmetrical as possible.
- c. It's can't be obscured metal in top of antenna space.



ATTENTION: Abracon LLC's products are COTS – Commercial-Off-The-Shelf products; suitable for Commercial, Industrial and, where designated, Automotive Applications. Abracon's products are not specifically designed for Military, Aviation, Aerospace, Life-dependent Medical applications or any application requiring high reliability where component failure could result in loss of life and/or property. For applications requiring high reliability and/or presenting an extreme operating environment, written consent and authorization from Abracon LLC is required. Please contact Abracon LLC for more information.



5101 Hidden Creek Ln Spicewood TX 78669 Phone: 512-371-6159 | Fax: 512-351-8858 For terms and conditions of sales, please visit: www.abracon.com

REVISED: 04.17.2020



12.0 x 12.0 x 4.0 mm

MSL = N/A

RoHS/RoHS II Compliant

(Pb)