



Part No: MA501.C.AC.001

**Description:** Heavy Duty Screw Mount Antenna – GPS-Galileo /

Dual-Band 2.4~5.2GHz

**Features:** GPS/Galileo

2.4~5.2GHz suitable for ISM

Bands/ZigBee/WLAN/Bluetooth

IEEE.802.11/IEEE.802.15

UV and vandal resistant PC housing

Height 29mm Diameter 49mm











1.	Introduction	3
2.	Specifications	5
3.	Antenna Characteristics	7
4.	2D Radiation Patterns	10
5.	3D Radiation Patterns	11
6.	Mechanical Drawing	13
7.	Installation	14
8.	Packaging	15

Taoglas makes no warranties based on the accuracy or completeness of the contents of this document and reserves the right to make changes to specifications and product descriptions at any time without notice. Taoglas reserves all rights to this document and the information contained herein.

Reproduction, use or disclosure to third parties without express permission is strictly prohibited.

© Taoglas











### 1. Introduction



MA501 is a combination of high performance GPS/Galileo and dual band Wi-Fi (2.4½2.5/5.2GHz) antenna solution for reliable location information with localised data transfer via WLAN, Zigbee or Wi-Fi. This product incorporates the industry's most advanced GPS/GALILEO active ceramic patch technology (XtremeGain™) allowing for gains of up to 300% in accuracy compared to traditional antennas. Time to first fix is under 1 minute with all of the industry leading GPS/GALILEO receivers. XtremeGain technology means the antenna has been tuned for the Hercules environment giving you the optimum antenna solution to enable elimination of data gaps.

The 2.4/5.2GHz antenna inside has also been tuned for this enclosure; hence performance is excellent at all bands meaning the antenna works worldwide.

It was designed mainly for commercial vehicle and outdoor equipment installations, with extra thick threads, with the cables exiting through the bottom for ease of install. Durable and robust UV resistant PVC housing is resistant to vandalism and direct attack. It is designed for covert mounting as it is only 3cm high when mounted, thus complies with the latest EU directives for height restrictions.

The antenna housing is completely waterproof to IP67, and also to IP69K, which means it is waterproof against high pressure water jets used in industrial environments for cleaning.



#### 1.1 Features

#### GPS / Galileo

- High LNA Gain up to 32 dB ± 2 dB
- Miniaturized diameter 49mm
- Low Noise (1.5 dB max)
- Resides in its own chamber and is tuned for the Hercules environment to enhance performance

#### WLAN / Wi-Fi

- Advanced dual-band antenna for worldwide application
- Tuned for the Hercules environment to enhance performance

#### Other

- Weatherproof (IP67 & IP69K) with robust foam seal
- Quality textured covert and low profile design
- UV and Vandal resistant PC housing



# 2. Specifications

	GP:	S/Galileo						
Frequency		1575.42MHz						
Average Gain		32dB typ.						
Gain @ Zenith		2.0dBi min.						
Gain @ 10 o Elevation		-4.0dBi min.						
Axial Ratio		3.0dB max.						
Polarization	Right Hand Circular							
VSWR		<=2.0:1						
Impedance		50Ω						
Noise Figure		1.5dB max.						
Bandwidth		10Mhz min.						
LNA Out-band Attenuation		fo = $1575.42$ MHz fo $\pm$ 30 MHz 5dB Min. fo $\pm$ 50 MHz 20dB Min. fo $\pm$ 100 MHz 25dB Min.						
Input Voltage	Min:1	.8V	Typ. 3.0V			Max: 5.5V		
Total Gain @ Zenith	25dBic		30dBic			32dBic		
Current Consumption	6mA		12mA			30mA		
Noise Figure	2.70	dB	3.0dB			3.7dB		
Cable	3m RG174 standard, fully customizable							
Connector	SMA(M) standard, standard, fully customizable							
		Wi-Fi						
Frequency (GHz)	2.40	2.45	2.50	5.15	5.2	:5	5.35	
Average Gain (dBi)	-2.24		-2.19	-3.74	-4.2		-3.84	
Peak Gain (dBi)	3.05	4.05	4.11	4.74	4.3	37	4.71	
Efficiency	63.3%	68.9%	66.4%	50.0%	41.6	5%	47.5 %	
Return Loss (dB)	-14.5	-12.1	-12.7	-11.4	-15	.3	-14.2	
VSWR		<=1.8:1						
Impedance	50Ω							
Polarization		Linear - Horizontal						
Radiation Pattern		Omni						
Cable	3r	3m NFC-200 standard, fully customizable						
Connector	RP-SM	RP-SMA(M) standard, standard, fully customizable						



Mechanical						
Dimensions	Height 29mm x Diameter 49mm					
Casing	UV resistant PC					
Base and thread	Nickel plated Zinc Alloy					
Thread diameter	18mm					
Weather proof gasket	CR4305 foam with 3M9448B double-side adhesive					
Cable pull	8 Kgf					
Weight	0.475kg					
Recommended Mounting Torque	24.5N·m					
Maximum Mounting Torque	29.4N·m					
Environmental						
Corrosion	5% NaCl for 48hrs - Nickel plated zinc alloy base and thread					
Temperature Range	-40°C to +85°C					
Thermal Shock	100 cycles -40°C to +80°C					
Humidity	Non-condensing 65°C 95% RH					
Shock (drop test)	1m drop on concrete 6 axes					



## 3. Antenna Characteristics

#### 3.1 Return Loss – Wi-Fi

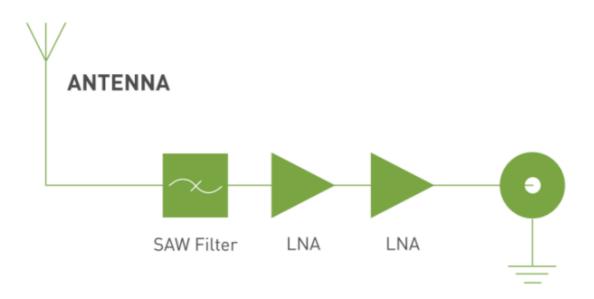


#### 3.2 VSWR – Wi-Fi

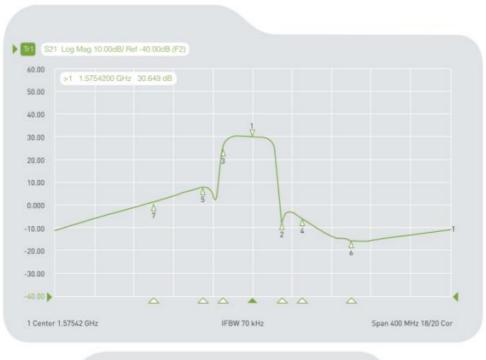




#### 3.3 System Block Diagram



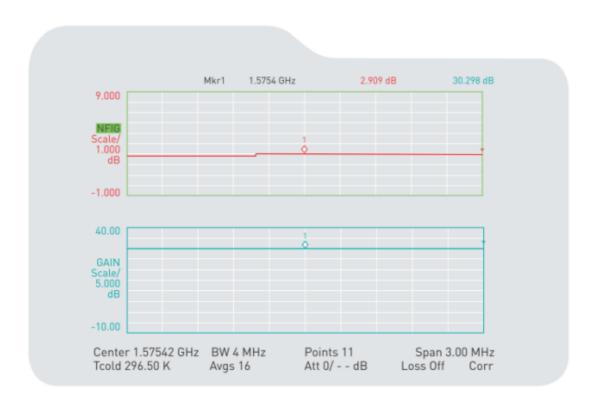
### 3.4 LNA Gain and Out-band Rejection



Cg1 Tr1 S21 >1 1.5754200 GHz 30.649 dB 2 1.6054200 GHz -6.7098 dB 3 1.5454200 GHz 24.584 dB Cg1 Tr1 S21 Cg1 Tr1 S21 4 1.6254200 GHz -5.6354 dB Cg1 Tr1 S21 5 Cg1 Tr1 S21 1.5254200 GHz 8.0734 dB Cg1 Tr1 S21 6 1.6754200 GHz -15.436 dB Cg1 Tr1 S21 7 1.4754200 GHz -1.5714 dB



### 3.5 Noise Figure





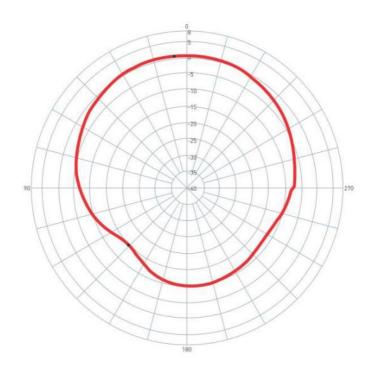
# 4. 2D Radiation Patterns

## 4.1 Test Setup



60\*60cm Metal Plate

### 4.2 GPS/GALILEO Patch

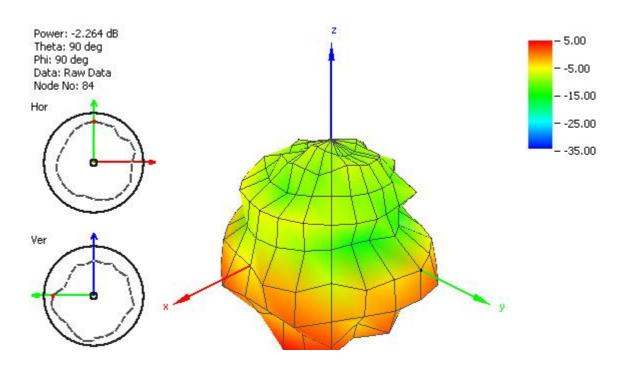


O degree is the top of Hercules.

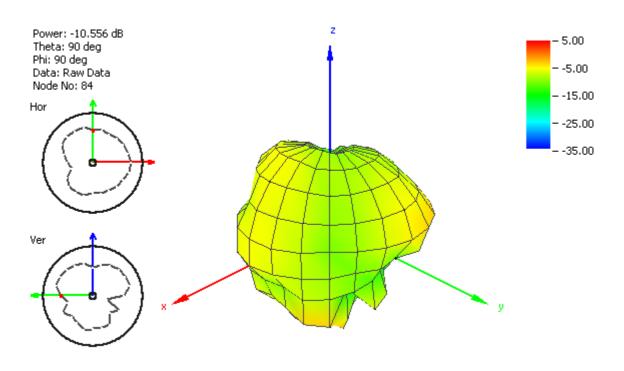


## 5. 3D Radiation Patterns

#### 5.1 60\*60cm Metal Base

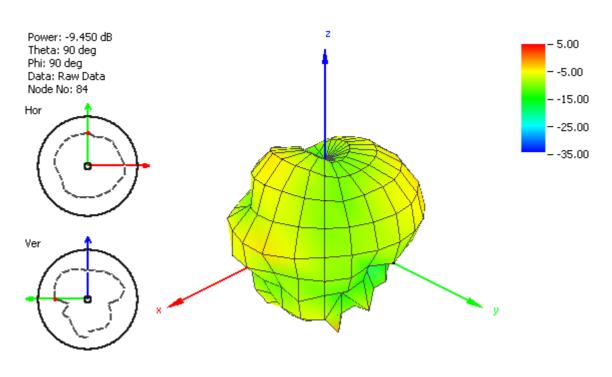


2500 MHz

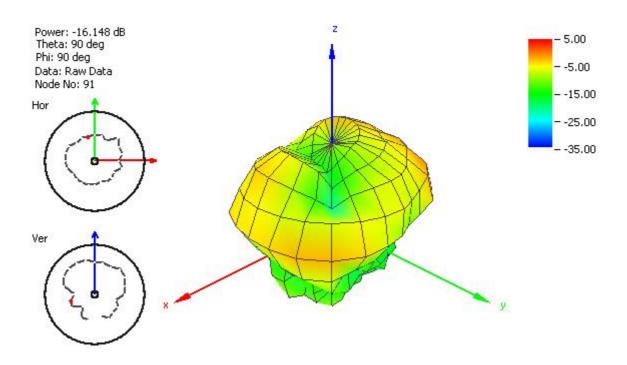


4900 MHz





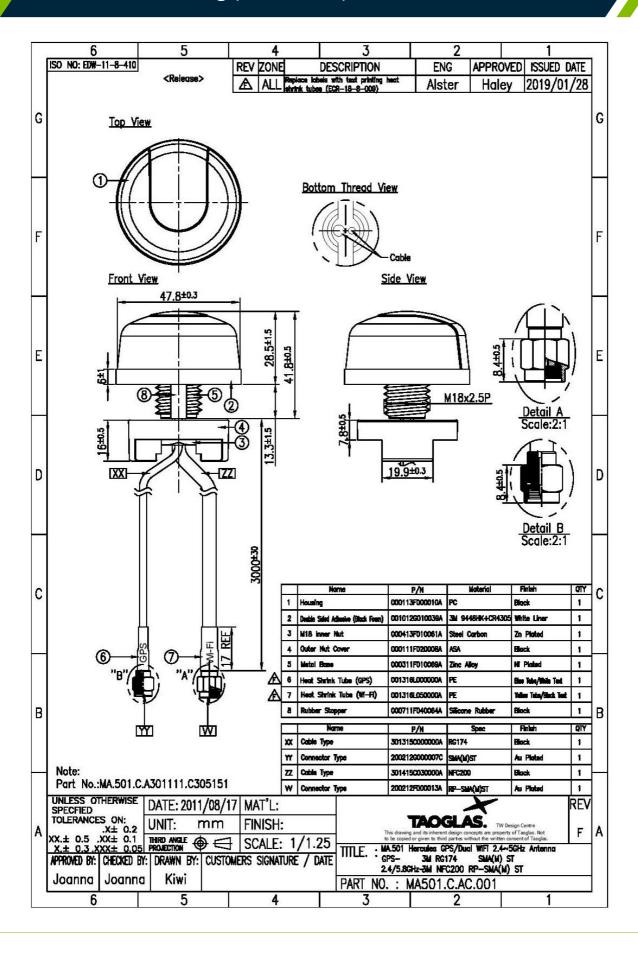




5850 MHz

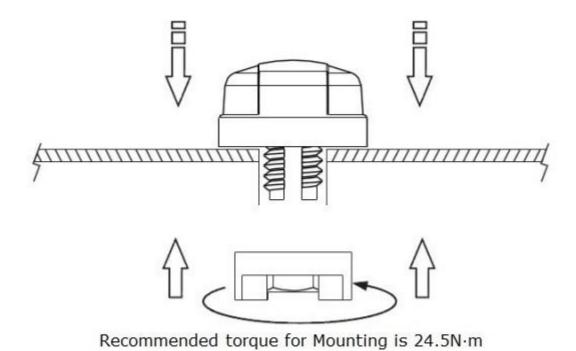


## 6. Mechanical Drawing (Units: mm)





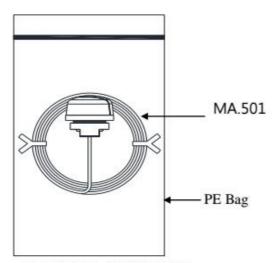
# 7. Installation



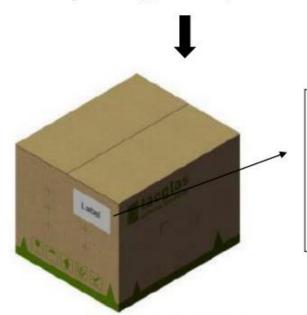
Maximum torque for mounting is 29.4N·m



# 8. Packaging



1pcs / PE Bag (160x300mm)



Shipping Label

SPQ: 25pcs / Carton (320\*250\*290mm) Weight 8.7Kg



www.taoglas.com

